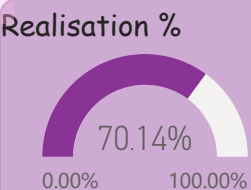


Hotel Chain



City

Bangalore

Delhi

Hyderabad

Mumbai

Room type

Elite

Premium

Presidential

Standard

Months

May  
22

June  
22

July  
22

W 19

W 20

W 21

W 22

W 23

W 24

W 25

W 26

W 27

W 28

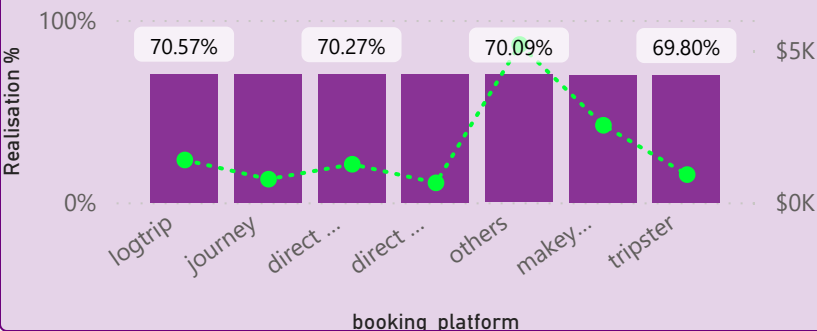
W 29

W 30

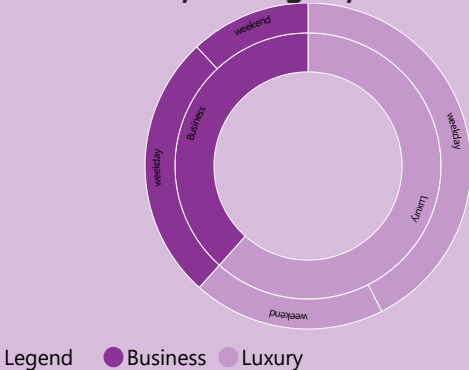
W 31

Realisation % and ADR by booking\_platform

● Realisation % ● ADR

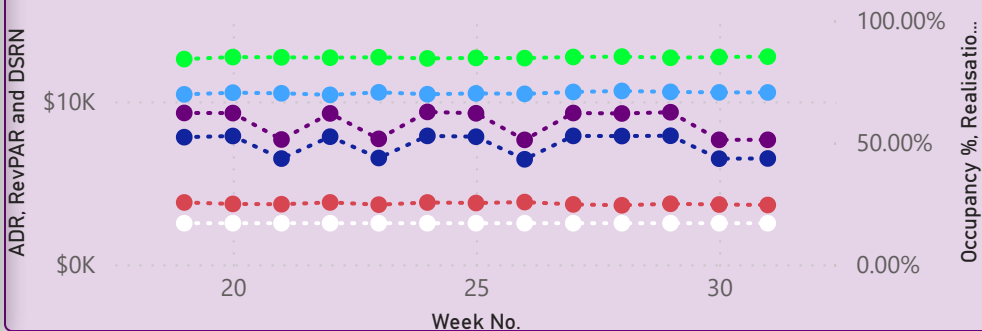


Revenue by category and day\_type



Trends ( KPI )

● ADR ● RevPAR ● DSRN ● Occupancy % ● Realisation % ● Cancellation %



| day_type | RevPAR  | ADR      | DSRN   | Occupancy % | Realisation % |
|----------|---------|----------|--------|-------------|---------------|
| weekend  | \$7,972 | \$12,725 | 2528.0 | 62.64%      | 70.59%        |
| weekday  | \$7,083 | \$12,682 | 2528.0 | 55.85%      | 69.94%        |
| Total    | \$7,337 | \$12,696 | 2528.0 | 57.79%      | 70.14%        |

RevPar  
\$7,337

Occupancy %  
57.79%

Revenue  
\$1.69bn  
7.3%

DSRN  
2528.0

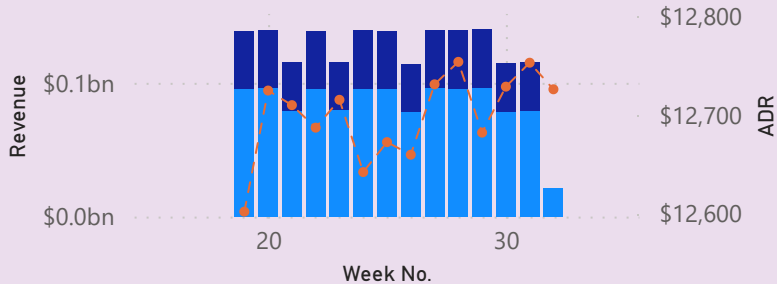
ADR  
\$12.70K

Realisation  
70.14%

| property_id | property_name | city      | Revenue          | total_booking | RevPAR  | Occupancy % | ADR      | DSRN   | DBRN   | DURN    | Realisation % | Cancellation % | Average_Rating | WoW% |
|-------------|---------------|-----------|------------------|---------------|---------|-------------|----------|--------|--------|---------|---------------|----------------|----------------|------|
| 16558       | Atliq Grands  | Delhi     | \$3,56,10,540    | 3114          | \$7,525 | 65.81%      | \$11,436 | 52.0   | 34.22  | 23.96   | 70.01%        | 25.08%         | 4.25           | 7.5% |
| 18563       | Atliq Palace  | Hyderabad | \$4,42,61,060    | 4669          | \$5,014 | 52.89%      | \$9,480  | 97.0   | 51.31  | 35.69   | 69.57%        | 26.00%         | 3.07           | 7.3% |
| 18558       | Atliq Grands  | Hyderabad | \$4,56,60,890    | 4420          | \$5,514 | 53.38%      | \$10,331 | 91.0   | 48.57  | 33.87   | 69.73%        | 25.07%         | 3.06           | 7.0% |
| 18559       | Atliq Exotica | Hyderabad | \$4,73,06,410    | 5192          | \$4,061 | 44.57%      | \$9,111  | 128.0  | 57.05  | 40.26   | 70.57%        | 24.33%         | 2.33           | 7.4% |
| 17562       | Atliq Bay     | Mumbai    | \$5,13,84,880    | 3388          | \$6,803 | 44.86%      | \$15,167 | 83.0   | 37.23  | 25.91   | 69.60%        | 25.44%         | 2.37           | 7.7% |
| 19558       | Atliq Grands  | Bangalore | \$5,38,12,500    | 4316          | \$5,527 | 44.33%      | \$12,468 | 107.0  | 47.43  | 33.23   | 70.06%        | 24.49%         | 2.37           | 7.3% |
| 16560       | Atliq City    | Delhi     | \$5,42,96,298    | 4635          | \$6,281 | 53.61%      | \$11,714 | 95.0   | 50.93  | 36.26   | 71.20%        | 24.03%         | 3.01           | 7.5% |
| 18561       | Atliq Blu     | Hyderabad | \$5,53,00,710    | 6374          | \$5,679 | 65.46%      | \$8,676  | 107.0  | 70.04  | 49.29   | 70.36%        | 24.27%         | 4.25           | 7.2% |
| 16562       | Atliq Bay     | Delhi     | \$5,57,71,460    | 4762          | \$6,254 | 52.40%      | \$11,710 | 98.0   | 52.22  | 36.20   | 69.24%        | 25.24%         | 3.07           | 7.4% |
| Total       |               |           | \$1,68,77,60.868 | 132939        | \$7,337 | 57.79%      | \$12,696 | 2528.0 | 1460.0 | 1024.64 | 70.14%        | 24.84%         | 3.62           | 7.3% |

## Revenue and ADR by Week No. and day\_type

**day\_type** ● weekday ● weekend ● ADR



## Count of booking\_id by date and booking\_status

**booking\_status** ● Cancelled ● Checked Out ● No Show

