

Credit card Transaction Report



Revenue
55.32M

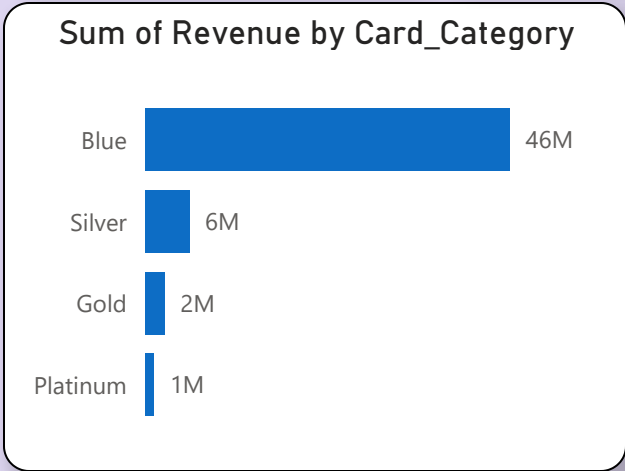
Interest
7.84M

Transaction count
656K

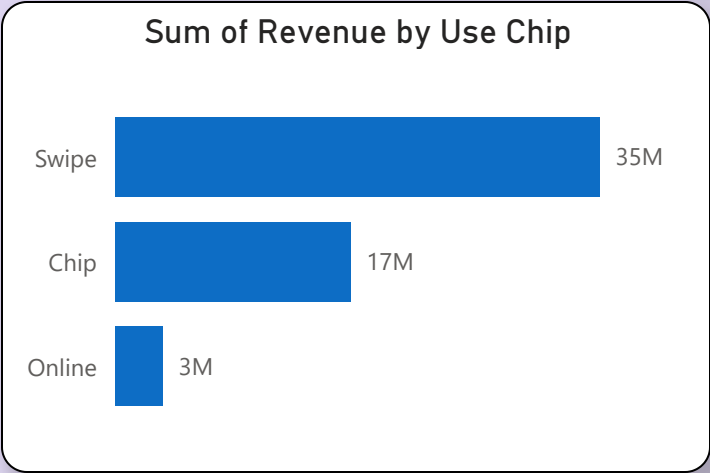
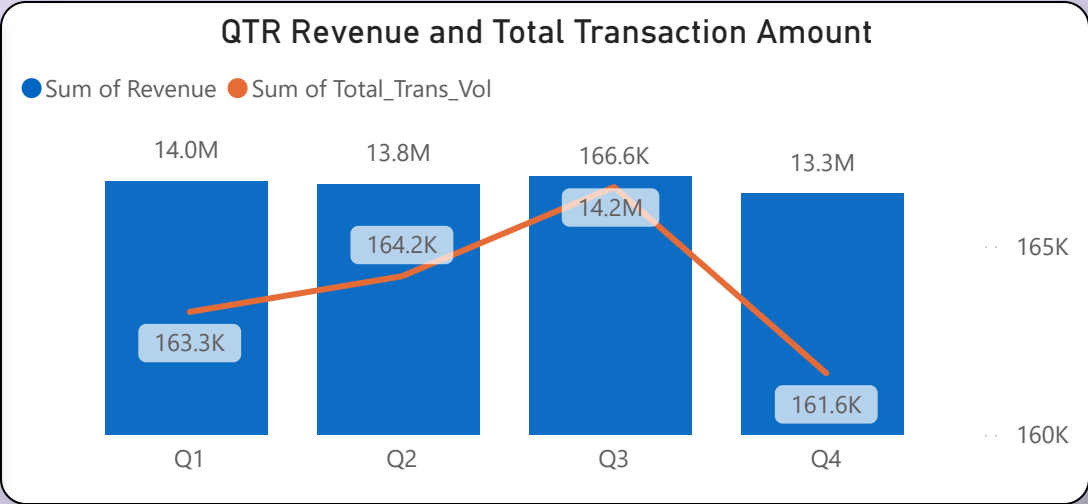
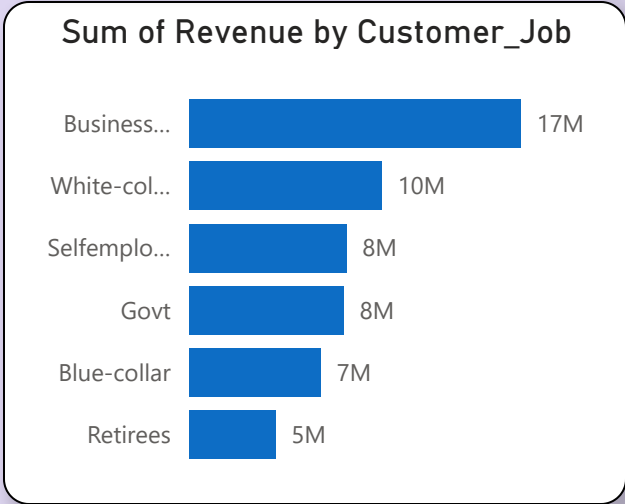
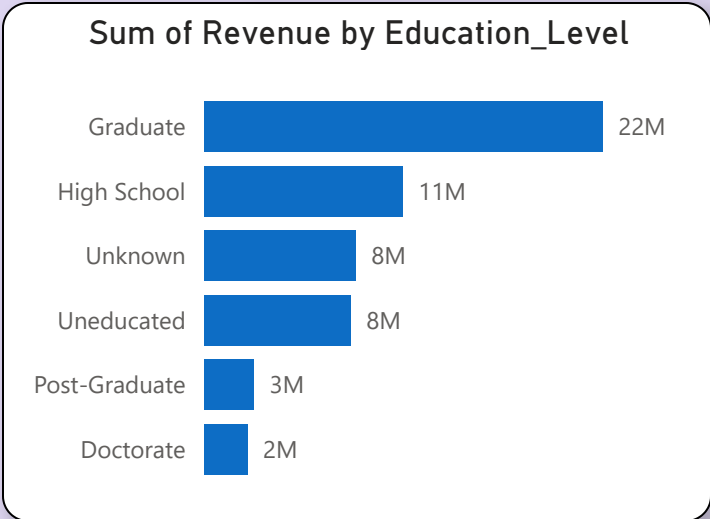
Transaction
45M

Week_Start_Date ▼

All ▼



Card_Category	Sum of Revenue	Sum of Total_Trans_Amt	Sum of Interest_Earned
Blue	4,61,39,397.74	36957875	64,95,887.74
Gold	24,54,072.16	2024078	3,73,784.16
Platinum	11,35,608.05	953314	1,61,629.05
Silver	55,86,332.28	4586746	8,12,081.28
Total	5,53,15,410.23	44522013	78,43,382.23



Credit card Customer Report

Q2

Q3

Q1

Q4

M

F

Revenue

55.32M

Interest

7.84M

CSS

3.19

Income

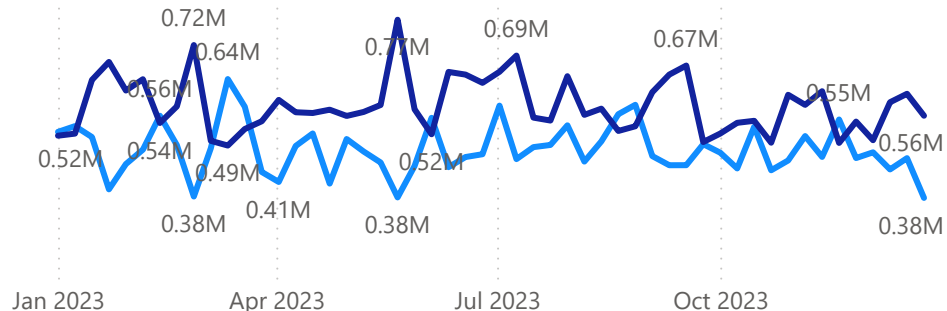
576M

Week_Start_Date

All

Revenue by Week

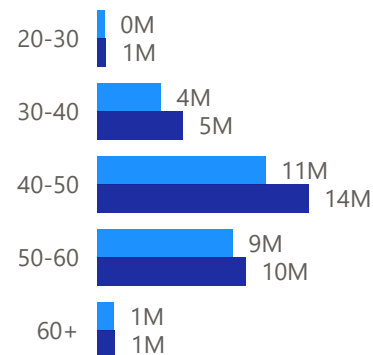
Gender ● F ● M



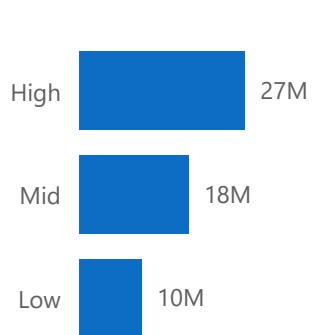
Customer_Job	Sum of Revenue	Sum of Income	Sum of Interest_Earned
Businessman	1,73,87,832.31	186959919	25,39,390.31
White-collar	1,01,14,655.93	103930055	14,41,073.93
Selfemployed	82,61,757.81	75313288	11,19,741.81
Govt	81,11,701.37	88773989	11,60,016.37
Total	5,53,15,410.23	575914439	78,43,382.23

Sum of Revenue by AgeGroup and Gender

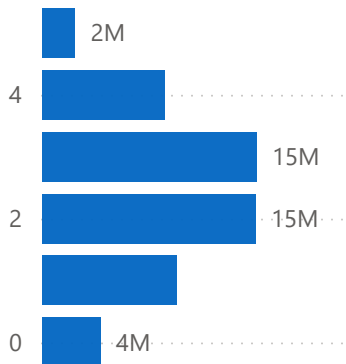
Ge... ● F ● M



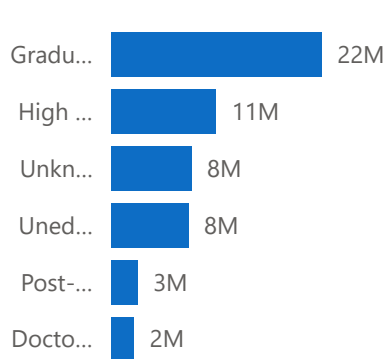
Sum of Revenue by IncomeGroup



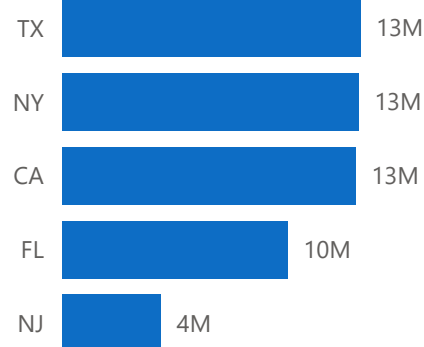
Sum of Revenue by Dependent_Count



Sum of Revenue by Education_Level



Revenue of Top 5 state



Sum of Revenue by Marital_Status

