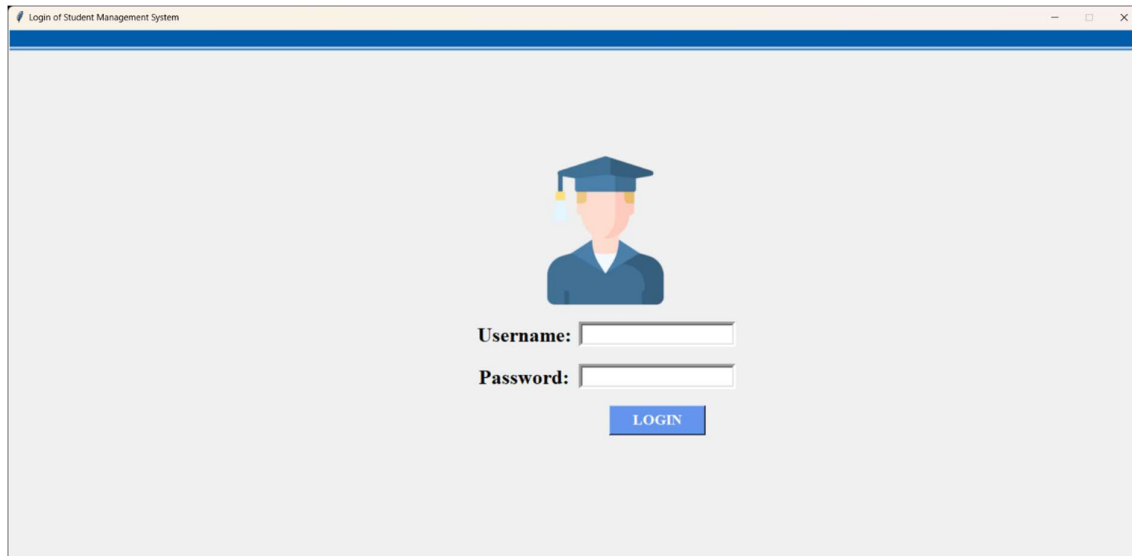
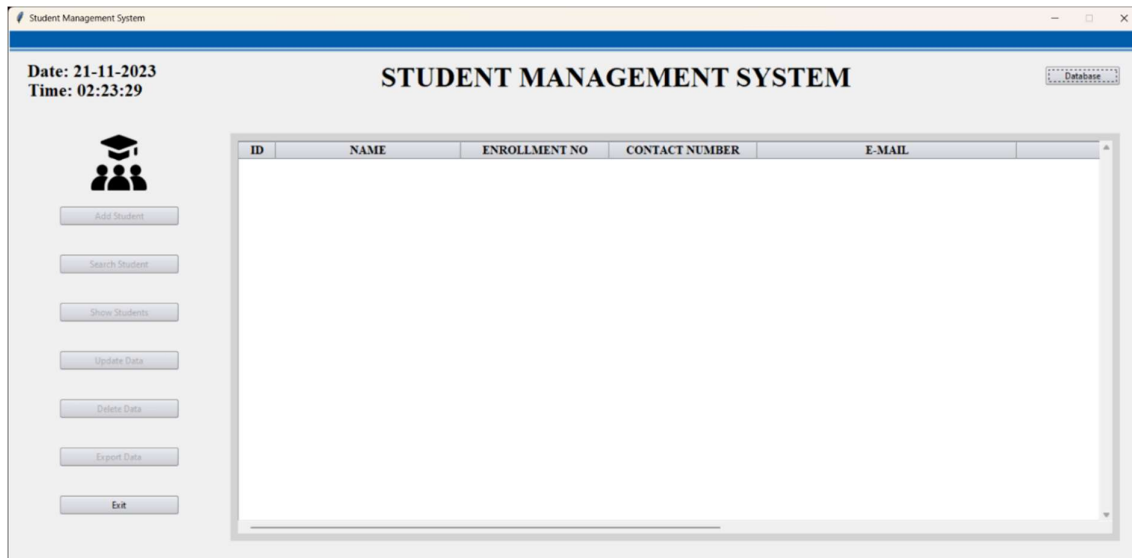


## Project Outcomes

The outcome of the project are as follows:



The screenshot shows a window titled "Login of Student Management System". It features a central illustration of a person wearing a graduation cap. Below the illustration, there are two input fields: "Username:" and "Password:". A blue "LOGIN" button is positioned below the password field.



The screenshot displays the main interface of the "STUDENT MANAGEMENT SYSTEM". The window title is "Student Management System". In the top left corner, it shows the date "Date: 21-11-2023" and time "Time: 02:23:29". The title "STUDENT MANAGEMENT SYSTEM" is centered at the top. On the left side, there is a sidebar with a graduation cap icon and several buttons: "Add Student", "Search Student", "Show Students", "Update Data", "Delete Data", "Export Data", and "Exit". The main area contains a table with the following headers: "ID", "NAME", "ENROLLMENT NO", "CONTACT NUMBER", and "E-MAIL". The table is currently empty.




The screenshot shows a window titled "Database Connection". It contains three input fields: "Host Name:", "User Name:", and "Password:". A "CONNECT" button is located at the bottom of the window.

Student Management System

Date: 21-11-2023  
Time: 02:18:48

**STUDENT MANAGEMENT SYSTEM**

Database



Add Student

Search Student

Show Students

Update Data

Delete Data

Export Data

Exit

ID	NAME	ENROLLMENT NO	CONTACT NUMBER	E-MAIL
1				
2				
3				
4				
5				
6				

Add Student

**ID:**

**NAME:**

**ENROLLMENT NO:**

**CONTACT NUMBER:**

**E-MAIL:**

**ADDRESS:**

**GENDER:**

**D.O.B:**

**DAY-SCHOLAR/HOSTELLER:**

**DATE ADDED:**

ADD STUDENT