



SURVIVE IITD

A 2-player game








About the Game



This is a 2 player game based on IIT Delhi Campus. In this game you will find various kinds of tasks which you can do. But, why should you even do tasks?? The reason for doing tasks is to maintain 3 most important parameters for your survival in IITD, your Health, CG and Money. Apart from this you can also enable Power-ups (at YULU stands) and then collide with the opponent at high speed to decrease their health. Further, there are various features like a Minimap , an Info sheet displaying the tasks left to be done and also you could even send an emoji/ message to your opponent while you are playing. Games like tic-tac-toe can be played within the game itself ;)

Disclaimer: There is much more to explore than what is described !

Rules of the Game

- ➡ The player moves using the 4 arrow keys.
- ➡ Various Tasks are kept at different buildings different types of tasks offer different benefits. Obviously if you do a task, for some time you cannot do anything.
 -  ➡ CG Task
 -  ➡ Money Task
 -  ➡ Food Task
 -  ➡ Hostel Task
- ➡ The roads have points  on them which will get you money
- ➡ Remember , there is a timer of 3 minutes running for you to move around and do the tasks.
- ➡ As you move around, your health and money decrease so you need to do tasks to maintain them.

Rules of the Game

- ➔ There are also street dogs  and if you collide with one you end up in the Hospital.
- ➔ You get Power-ups  at various Yulu stands which increase your speed and more importantly try colliding with other player with power up enabled :)
- ➔ Your aim is to play optimally and maintain the 3 most important parameters to survive in IITD, your Health, CG and money.
- ➔ The player who has all the 3 things balanced wins the game.

Features of The Game

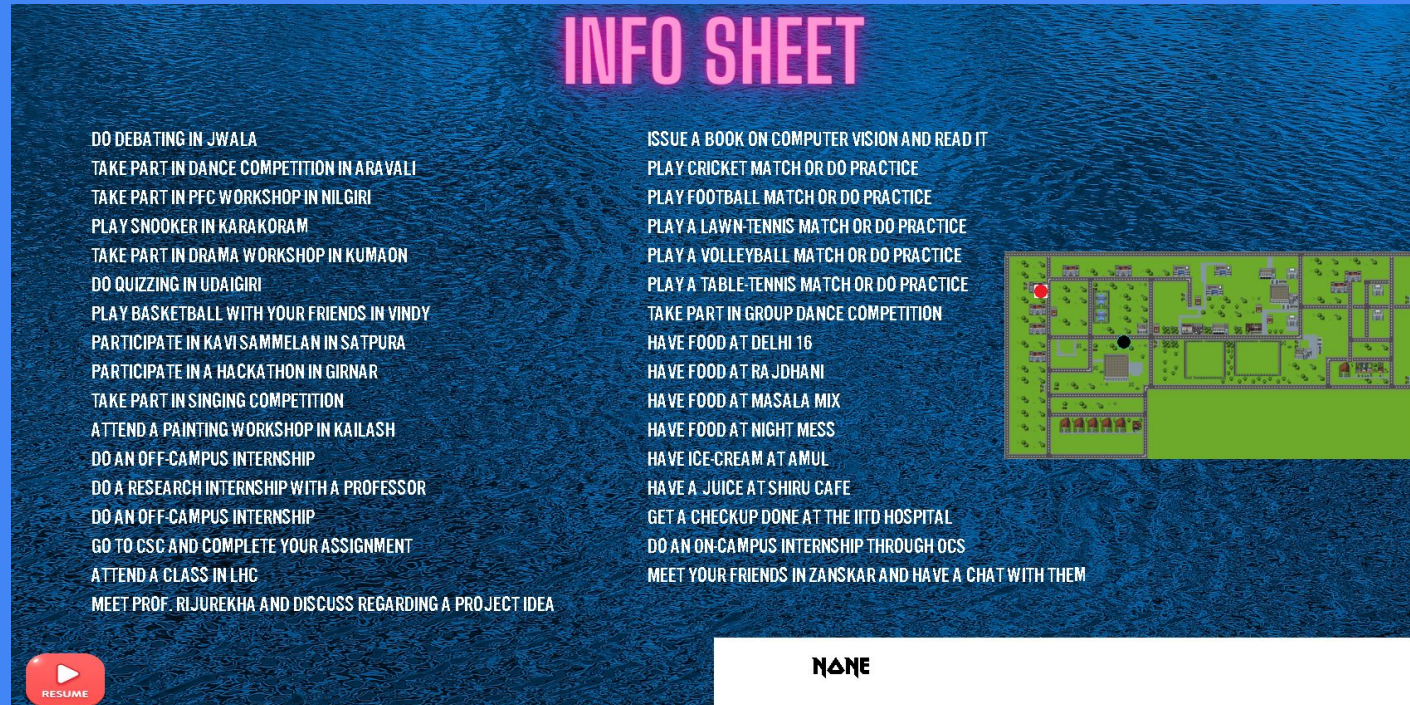
1. You can choose whichever hostel you want to start your game at. This way it gives a personal touch to the player.



2. A player can see both his/her stats(health,money and CG) as well the stats of the opponent. Further, he/she can see real time message sent by their opponent also. Your stats are shown on top-left corner and your opponent's on the top-right corner. Keep an eye on them while playing.



3. There is an Info button on the map which if you click opens up an Info sheet and here you can see all the tasks left to be done. Further a Minimap is also shown which shows the real-time positions of the players moving around. Also, you can chat real time with the other player through the white textbox shown in this screenshot.



4. You have various tasks which offer different things. Try to complete them before your opponent does it. After you reach a task you will see a wait-time rendered above. Wait for the given time then move on to the next task.



5. Send Emoji to the other player while playing.
6. You could also go to SAC and press 2 to play a Tic-Tac-Toe game. This will earn you some money and health if you win. (Press 1 to play snake game which is under construction)
7. After the game ends you could also play a one player ping-pong match if you like.

Hope You Enjoy Playing it

By - Kushagra Rode and Akarsh Jain