

Credit Card Transaction Report FY 2023

Revenue	Total Transaction	Total Transaction Count	Interest Earned
56.52M	46M	667K	7.98M

Week

All

Card Type

Low

Med

High

Gender

F

M

Card Type

Gold

Silver

Blue

Platinum

Quatar

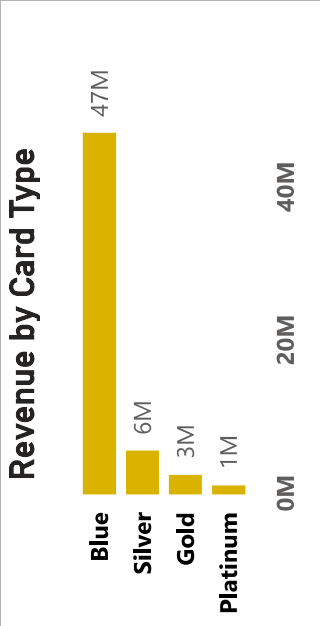
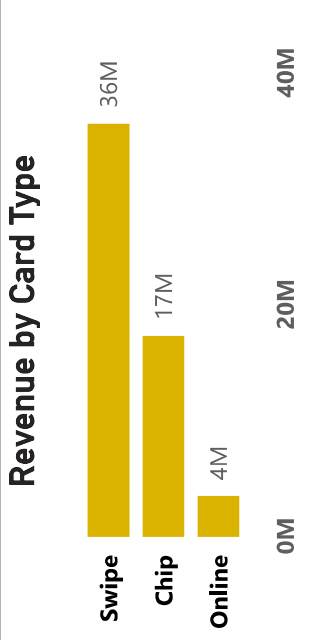
Q4

Q3

Q2

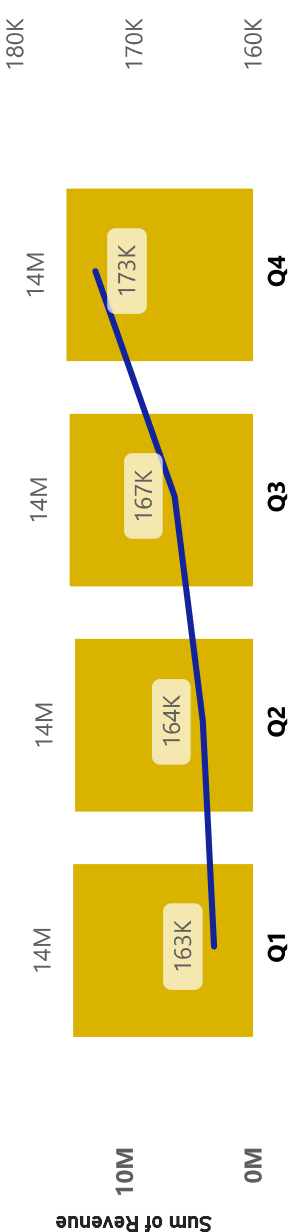
Q1

card_category	Sum of Revenue	Sum of total_trans_amt	Sum of interest_earned
Blue	4,71,88,611.62	37840749	66,14,172.62
Gold	25,33,682.16	2091362	3,84,755.16
Platinum	11,35,608.05	953314	1,61,629.05
Silver	56,59,108.98	4647596	8,21,922.98
Total	5,65,17,010.81	45533021	79,82,479.81

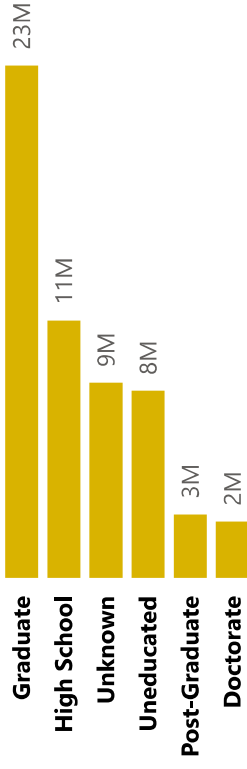


QTR Revenue and Total Transactions

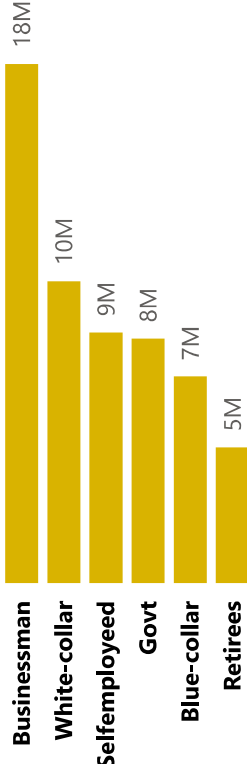
● Sum of Revenue ● Sum of total_trans_ct



Revenue by Education Level



Revenue by Customer Occupation



Revenue by Expenditure Type

