

Screenshots :-

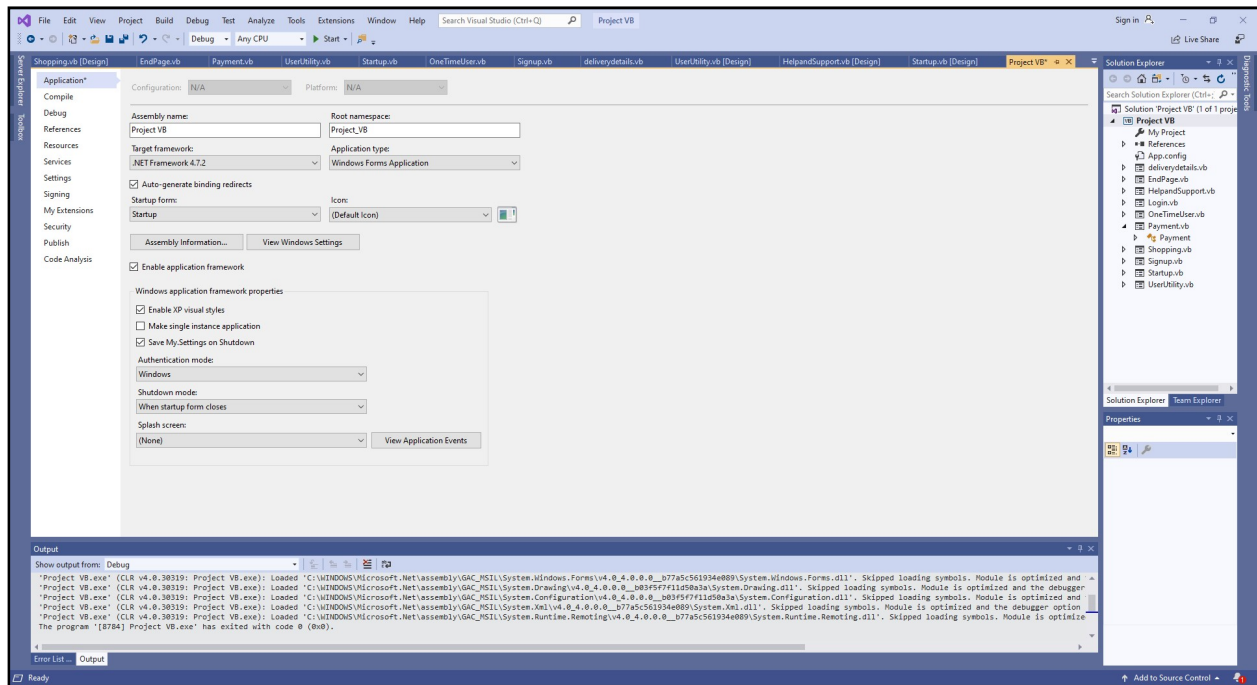


Fig. Showing set up of startup form




Fig. Showing Startup form

The screenshot shows a web application window titled 'Form2'. The header features a logo on the left with a pharmacy icon and the text 'PHARMACY At Doorstep' in large, stylized yellow and blue letters. Below the header, there are three white buttons with black text: 'Sign Up', 'Login', and 'One Time User'. In the bottom left corner, there is a 'Help and Support' button. The background is black.

Fig. Showing User utility form

The screenshot shows a web application window titled 'signup'. The header is identical to the previous window, with the 'PHARMACY At Doorstep' logo. Below the header, the text 'Sign Up Page' is displayed in red. The main content area contains a form with the following fields and values:

Field Label	Value
Enter Your First Name	Kushal
Enter Your First Name	Ghosh
Enter Your Email ID	kushalghosh9899@gmail.com
Enter Your Username	kushal9899
Enter Your Mobile No.	1234567890
Enter Your Password	•••••
Confirm Your Password	•••••

Below the form is a 'Signup' button. In the bottom left corner, there is a 'Help and Support' button. On the right side, a small dialog box is open with the message 'Account Created Successfully' and an 'OK' button.

Fig. Showing Signup form

PHARMACY

At Doorstep

Login Page

Enter Your Username

Enter Your Password

Login

Help and Support

Login For Further Use

OK

Fig. Showing Login form

PHARMACY

At Doorstep

Login Page

Enter Your Username

Enter Your Password

Login


Help and Support

Login Successful

OK

Fig. Showing Login form

Shopping



PHARMACY

At Doorstep

Medicine	Price (Rs)	Quantity	Total
<input type="checkbox"/> Paracetamol	150	<input type="text"/>	<input type="text"/>
<input type="checkbox"/> Acetaminophen	200	<input type="text"/>	<input type="text"/>
<input type="checkbox"/> Alprazolam	250	<input type="text"/>	<input type="text"/>
<input type="checkbox"/> Amoxicillin	300	<input type="text"/>	<input type="text"/>
<input type="checkbox"/> Metoprolol	350	<input type="text"/>	<input type="text"/>
<input type="checkbox"/> Trazodone	400	<input type="text"/>	<input type="text"/>

Grand Total

Rs

Pay

Help and Support

Fig. Showing Shopping form

Shopping



PHARMACY

At Doorstep

Medicine	Price (Rs)	Quantity	Total
<input checked="" type="checkbox"/> Paracetamol	150	10 <input type="text"/>	1500 <input type="text"/>
<input checked="" type="checkbox"/> Acetaminophen	200	2 <input type="text"/>	400 <input type="text"/>
<input checked="" type="checkbox"/> Alprazolam	250	3 <input type="text"/>	750 <input type="text"/>
<input checked="" type="checkbox"/> Amoxicillin	300	5 <input type="text"/>	1500 <input type="text"/>
<input checked="" type="checkbox"/> Metoprolol	350	4 <input type="text"/>	1400 <input type="text"/>
<input checked="" type="checkbox"/> Trazodone	400	7 <input type="text"/>	2800 <input type="text"/>


Grand Total

Rs 8350

Pay

Help and Support

Form6



PHARMACY

At Doorstep


Payment Page

Enter Card Number	<input type="text" value="1234567890123456"/>
Enter Name of Card Holder	<input type="text" value="Kushal Ghosh"/>
Enter Card Expiry Date	<input type="text" value="11/03/2019"/>
Enter Card CVV	<input type="text" value="..."/>

[Help and Support](#)

Fig. Showing Payment form

deliverydetails



PHARMACY

At Doorstep

Delivery Details Page

Enter First Name	<input type="text" value="Kushal"/>
Enter Last Name	<input type="text" value="Ghosh"/>
Enter Mobile No.	<input type="text" value="1234567890"/>

<<<<< Delivery Address >>>>>

Enter House Number	<input type="text" value="H 09"/>
Enter Street/Block No.	<input type="text" value="Street 11"/>
Enter Locality/Landmark	<input type="text" value="Civil Lines"/>
Enter City	<input type="text" value="Delhi"/>
Enter State	<input type="text" value="Delhi"/>
Enter Pincode	<input type="text" value="110054"/>

[Help and Support](#)

Fig. Showing Delivery Details form




Fig. Showing Endpage form



Fig. Showing Help and Support form

PHARMACY
At Doorstep

One Time User Page

Enter Your First Name:

Enter Your Last Name:

Enter Your Email ID:

Enter Your Mobile No.:

Enter One time Password:

Confirm Your Password:

One Time Login

Help and Support

Fig. Showing One Time User form

Database :-

DESKTOP-65VGF2KUSHAL123.Pharmacy - dbo.signup - Microsoft SQL Server Enterprise Manager

fname	lname	email	username	mobile	password
Kushal	Ghosh	kushalghosh9899@gmail.com	kushal9899	1234567890	12345
NULL	NULL	NULL	NULL	NULL	NULL

Object Explorer: Pharmacy > Tables > dbo.signup

Query Designer: Query1.dmq

Properties: Query1.dmq

Database Name: Pharmacy

Server Name: desktop-65vgf2kushal

Destination Table: No

Distinct Values: No

GROUP BY Extension: <None>

Output All Column No: No

Query Parameter List: No parameters have been defined

SQL Comment: Script for Select To

Top Specification: Yes

Fig. Showing signup table in database

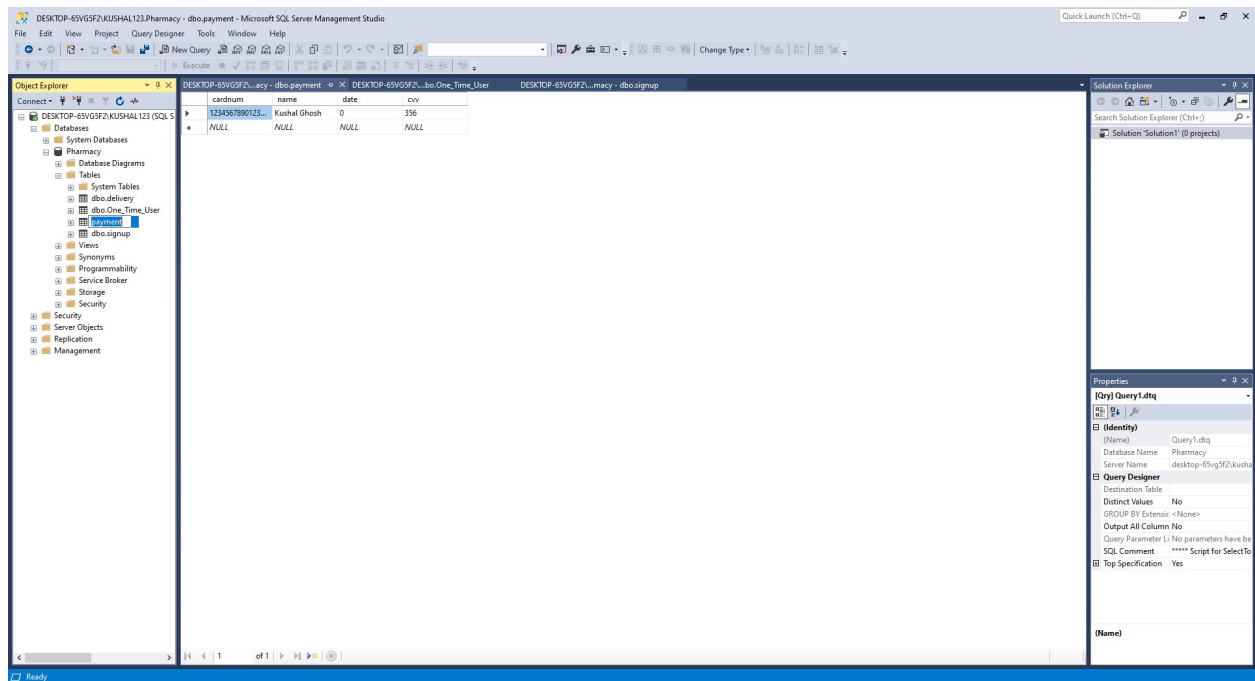


Fig. Showing payment table in database

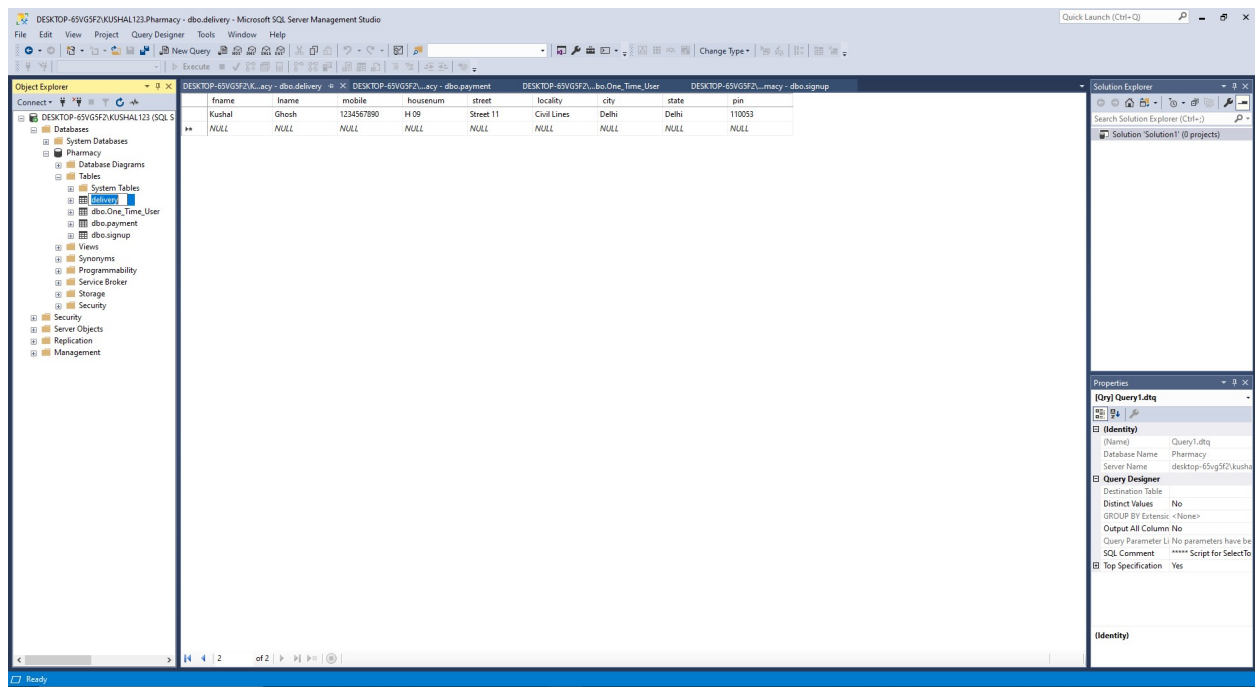


Fig. Showing delivery table in database

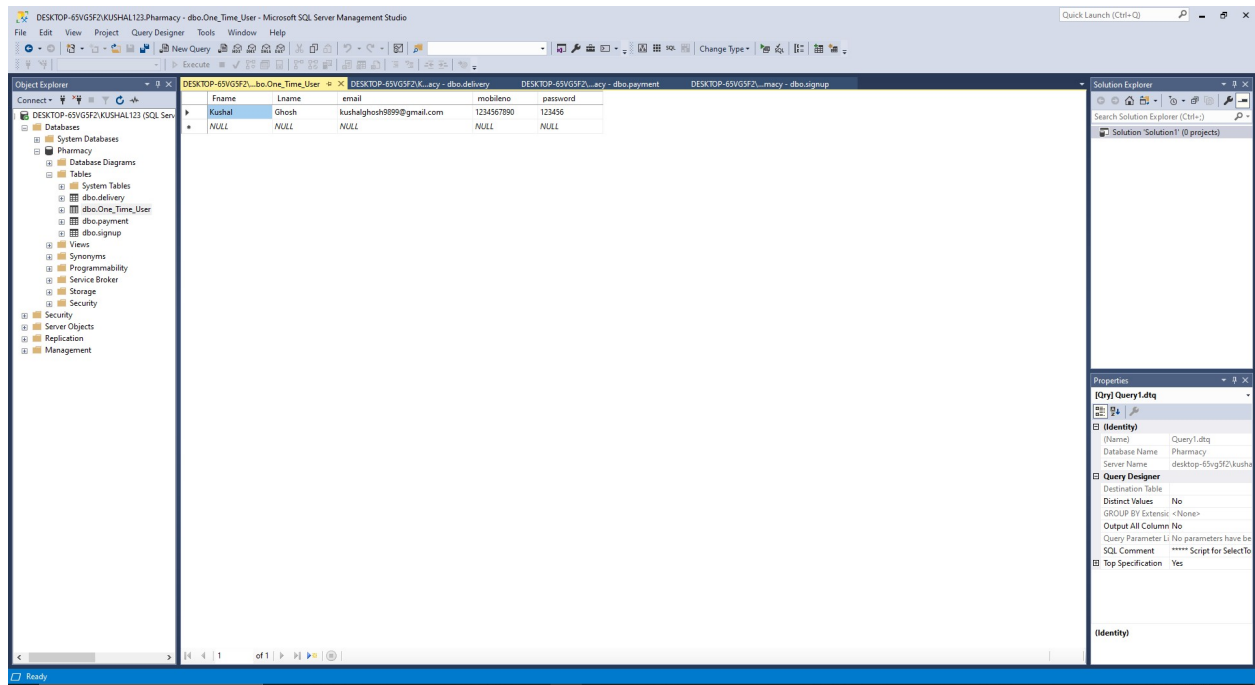


Fig. Showing one time user table in database