



Overall



Vehicle Type



Revenue



Cancellation



Ratings

DATE

7/1/2024



7/31/2024



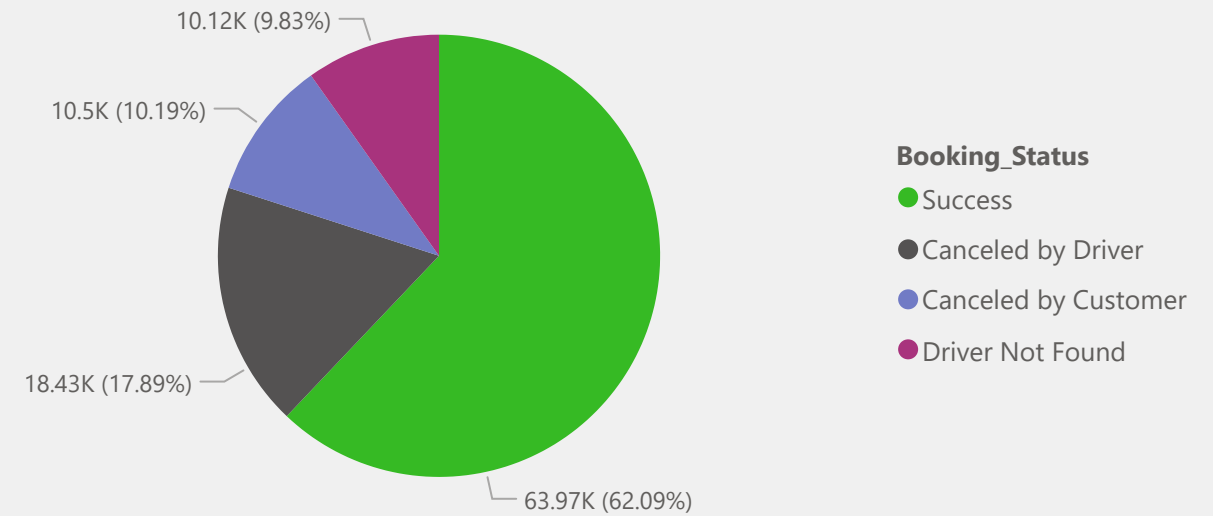
TOTAL BOOKINGS

103.02K

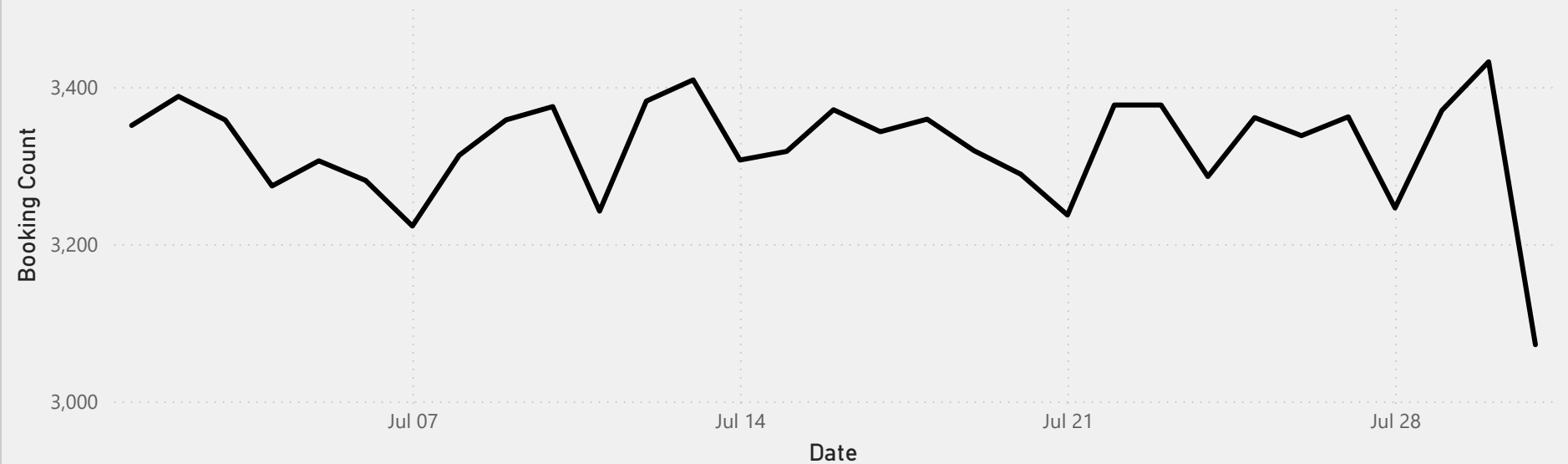
TOTAL BOOKING VALUE

35M

Booking Status Breakdown



Ride Volume Over Time





Overall



Vehicle Type



Revenue



Cancellation



Ratings

7/1/2024



7/31/2024



Vehicle Type	Total Booking Value	Success Booking Value	Avg. Distance Travelled	Total Distance Travelled
 Prime Sedan	8.30M	5.22M	25.01	234.54K
 Prime SUV	16.23M	10.10M	24.95	458.38K
 Prime Plus	16.35M	10.24M	25.02	461.72K
 Mini	16.29M	10.11M	24.99	460.24K
 Auto	16.39M	10.28M	17.61	326.58K
 Bike	16.29M	10.20M	24.97	462.28K
 E-Bike	16.48M	10.28M	25.08	465.38K



Overall



Vehicle Type



Revenue

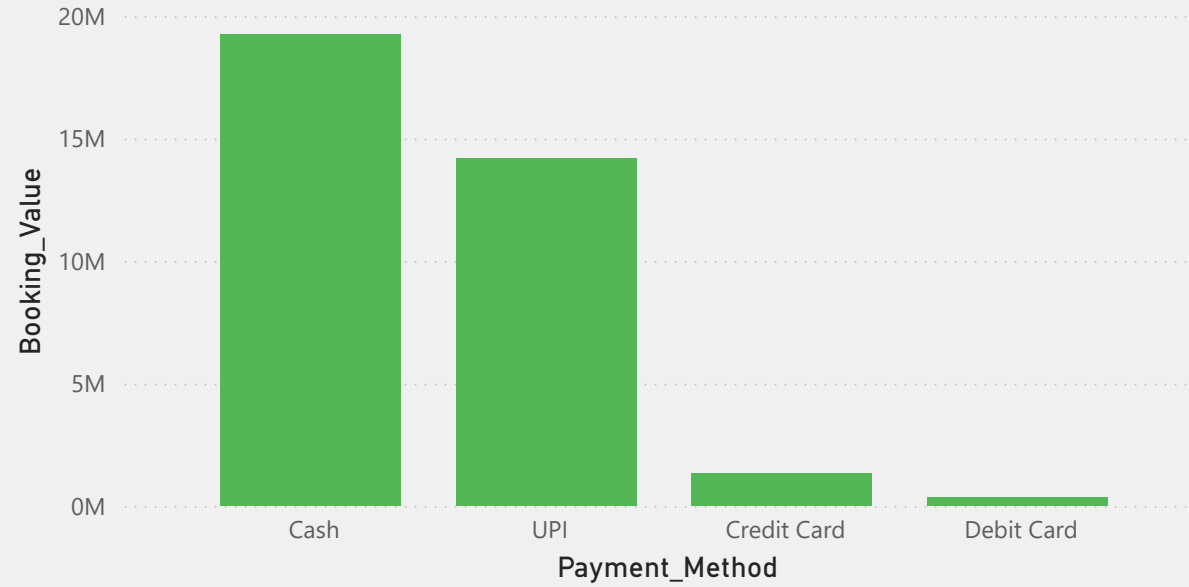


Cancellation



Ratings

Revenue by Payment_Method



DATE

7/1/2024



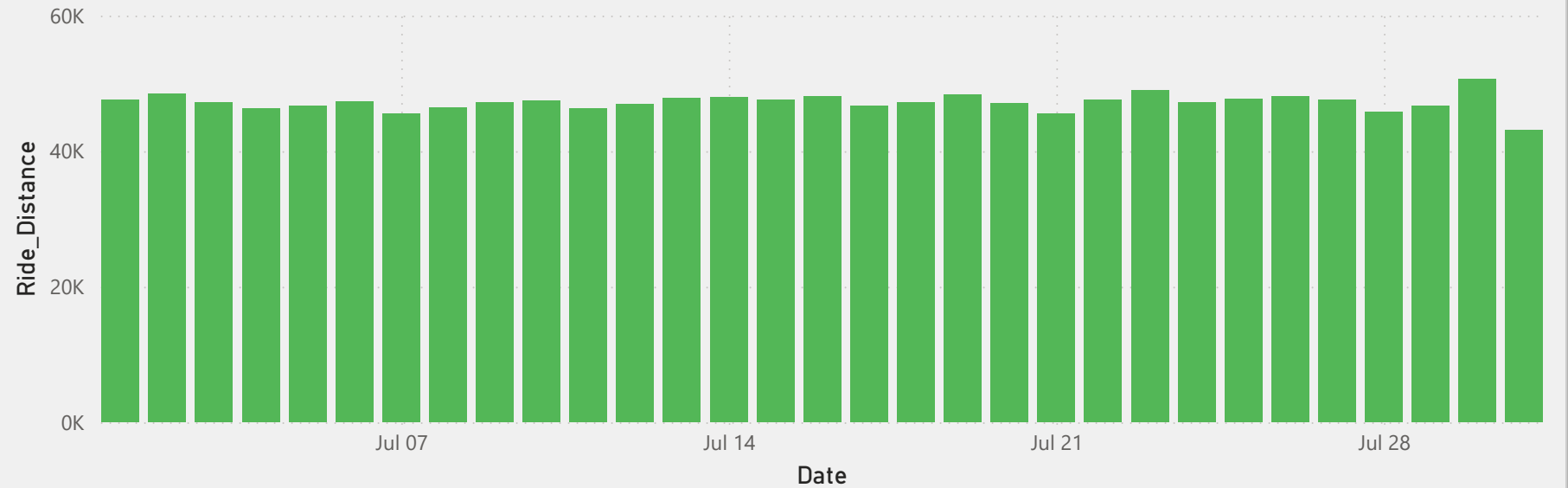
7/31/2024



Top 5 Customers

Customer_ID	Sum of Booking_Value
CID785112	8025
CID308763	6281
CID734557	6177
CID353074	6110
CID836942	6019
Total	32612

Revenue by Payment_Method





Overall



Vehicle Type



Revenue



Cancellation



Ratings

DATE

7/1/2024



7/28/2024



TOTAL BOOKINGS

93.15K

Success Bookings

57.87K

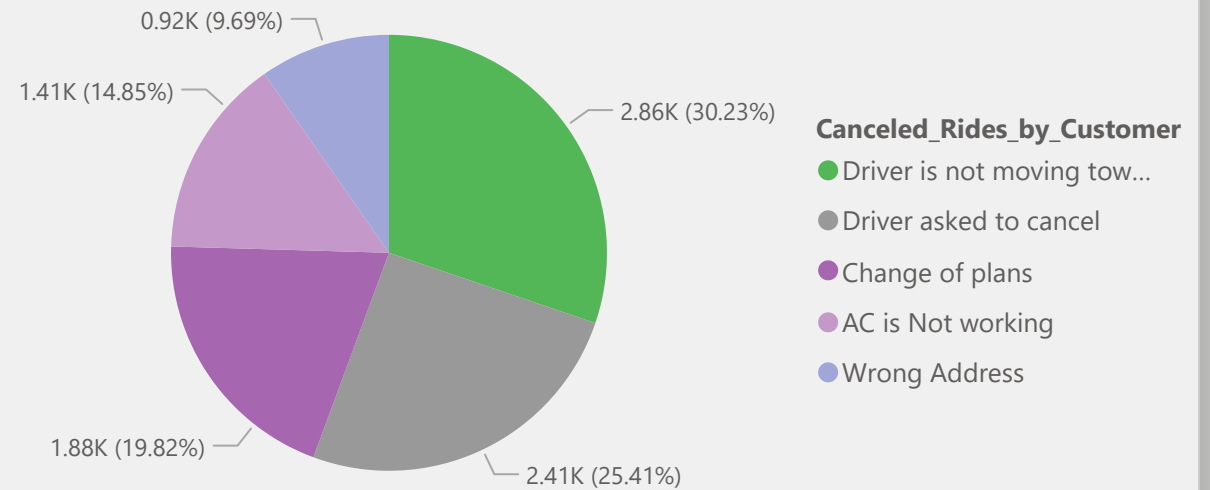
Canceled Bookings

35.28K

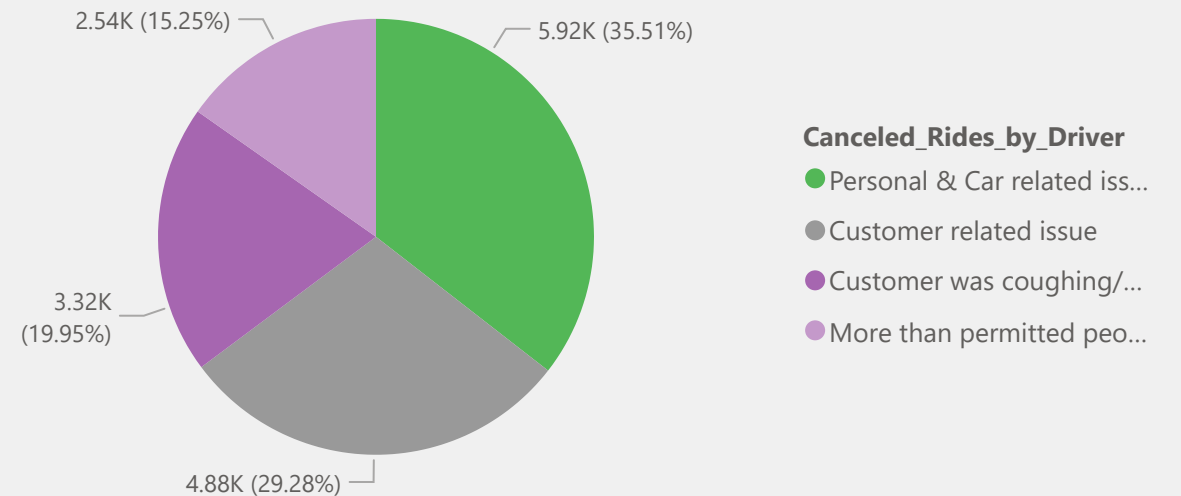
Cancellation Rate

28.05

Canceled Rides By Customers



Canceled Rides By Drivers





Overall



Vehicle Type



Revenue



Cancellation



Ratings

DATE

7/1/2024



7/31/2024



Driver Ratings

Prime Sedan	Prime SUV	Prime Plus	Mini	Auto	Bike	E-Bike
3.99	4.01	4.00	3.99	4.00	3.98	4.01

Customer Ratings

Prime Sedan	Prime SUV	Prime Plus	Mini	Auto	Bike	E-Bike
4.00	4.00	4.01	4.00	4.00	3.99	3.99