

# SALES ANALYTICS DASHBOARD

Central

Eastern

Northern

Southern

Western

Customers

F

1.22K

M

0.99K

Products

2350

AgeGroups

7

Zones

5

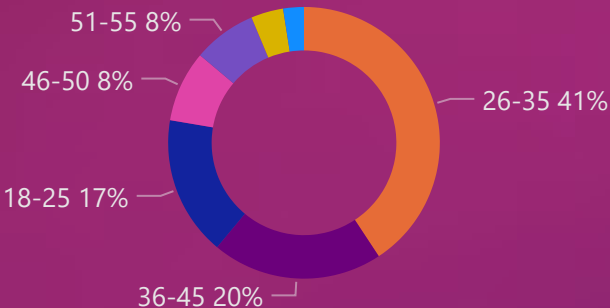
Sales

11.24K

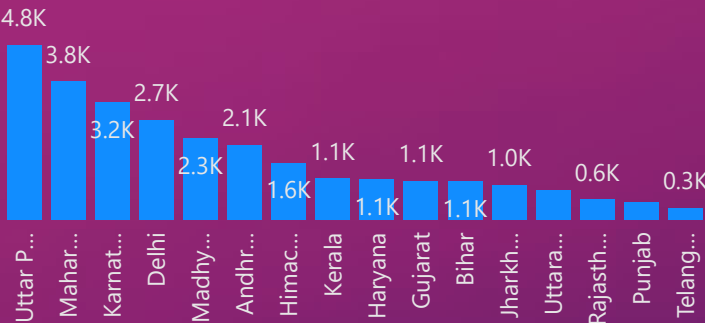
Total Orders

28K

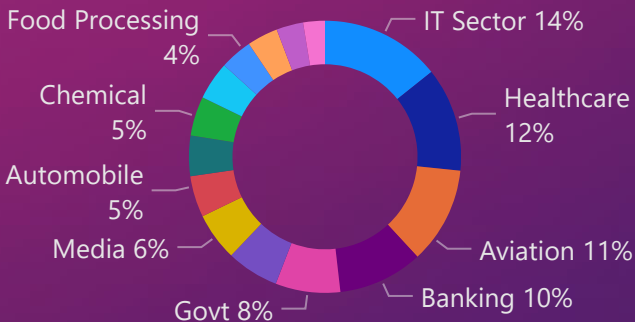
Orders by Age Group



Orders from state



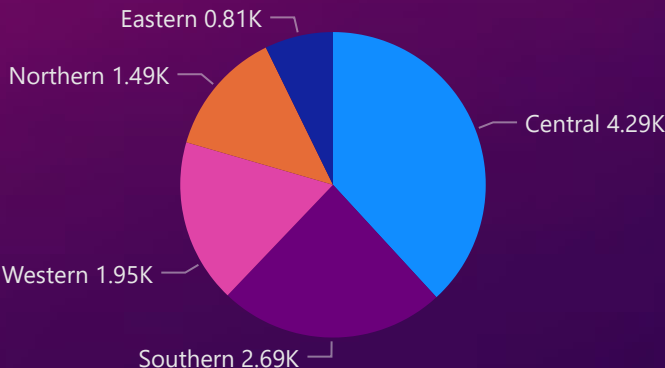
Orders by Occupation



Product_Category	F	M	Total
------------------	---	---	-------

Clothing & Apparel	4648	1986	6634
Food	4406	1704	6110
Electronics & Gadgets	3682	1544	5226
Footwear & Shoes	1925	721	2646
Household items	736	595	1331
Beauty	830	256	1086
Games & Toys	673	267	940
Furniture	541	348	889
Sports Products	655	215	870
Pet Care	369	167	536
Total	19548	8433	27981

Sales by Zone



Revenue from states

