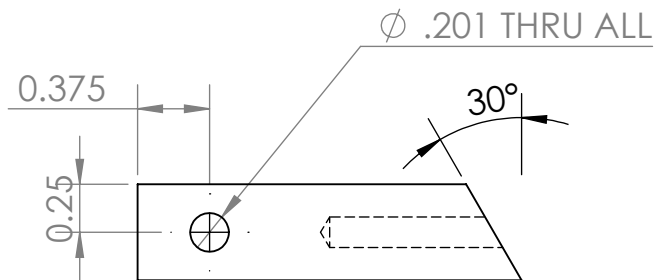
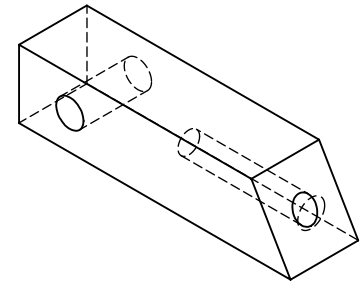
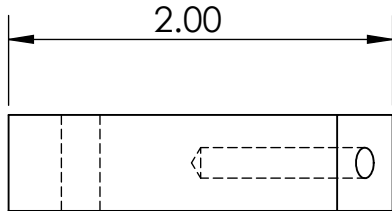
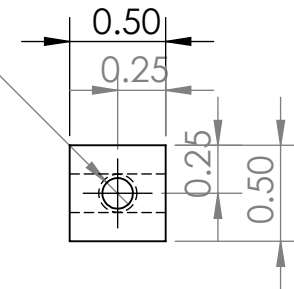


B

B



$\phi .16 \nabla 1.00$
10-32 UNF $\nabla 1.00$
21 predrill



need 2

A

A

PROPRIETARY AND CONFIDENTIAL
THE INFORMATION CONTAINED IN THIS DRAWING IS THE SOLE PROPERTY OF <INSERT COMPANY NAME HERE>. ANY REPRODUCTION IN PART OR AS A WHOLE WITHOUT THE WRITTEN PERMISSION OF <INSERT COMPANY NAME HERE> IS PROHIBITED.

| | | | | | | | | |
|--|-------------|--------------------------------------|-----------|------|------|--------------------------------------|---------|--------------|
| | | UNLESS OTHERWISE SPECIFIED: | | NAME | DATE | TITLE: Inner tap block | | |
| | | DIMENSIONS ARE IN INCHES | DRAWN | KW | 2/13 | | | |
| | | TOLERANCES: | CHECKED | | | | | |
| | | FRACTIONAL \pm | ENG APPR. | | | | | |
| | | ANGULAR: MACH \pm BEND \pm | MFG APPR. | | | | | |
| | | TWO PLACE DECIMAL \pm | Q.A. | | | SIZE DWG. NO. REV Inner tap block | | |
| | | THREE PLACE DECIMAL \pm | COMMENTS: | | | | | |
| | | INTERPRET GEOMETRIC TOLERANCING PER: | | | | | | |
| | | MATERIAL | | | | | | |
| | NEXT ASSY | USED ON | | | | SCALE: 1:1 | WEIGHT: | SHEET 1 OF 1 |
| | APPLICATION | | | | | | | |
| | | | | | | | | |
| | | FINISH | | | | | | |
| | | DO NOT SCALE DRAWING | | | | | | |

2

1