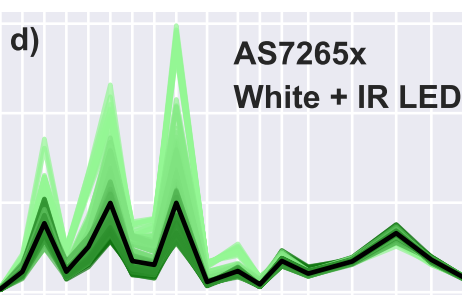
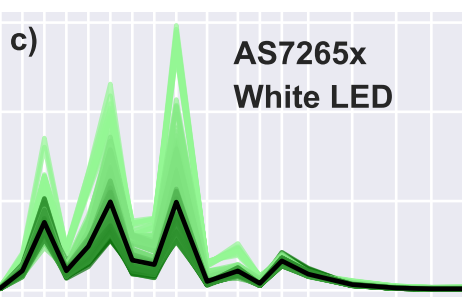
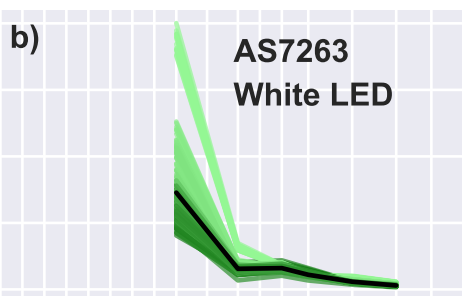
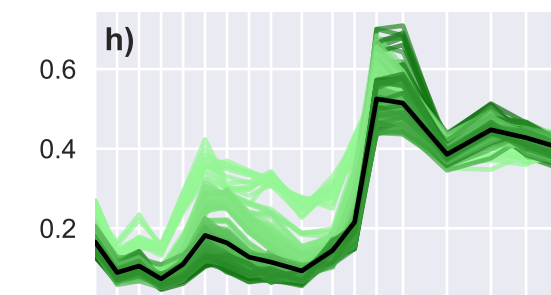
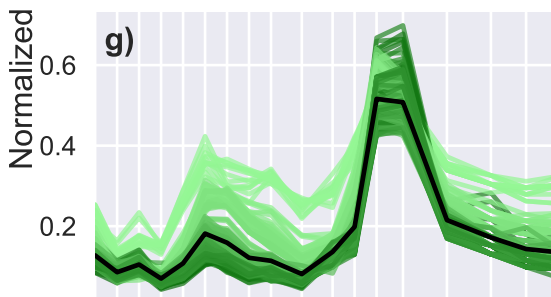
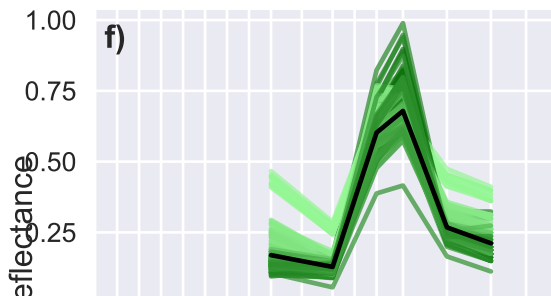
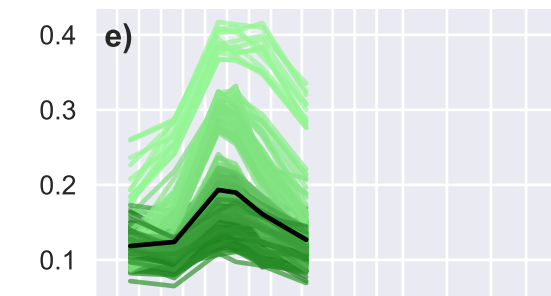


# Mango leaf reflectance

## Raw reflected light intensity



## Relative Reflectance



Total Chlorophyll ( $\mu\text{g}/\text{cm}^2$ )

100

80

60

40

20

0

410 nm  
460 nm  
510 nm  
560 nm  
610 nm  
645 nm  
705 nm  
760 nm  
810 nm  
860 nm  
900 nm  
940 nm

410 nm  
460 nm  
510 nm  
560 nm  
610 nm  
645 nm  
705 nm  
760 nm  
810 nm  
860 nm  
900 nm  
940 nm