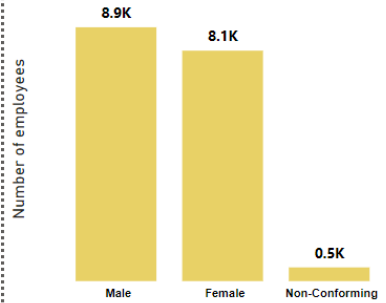


HR Employee Distribution Report

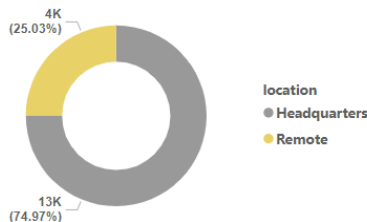
Average length of employment(years)

8

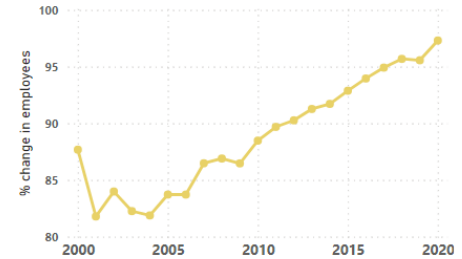
Gender distribution



Headquarters Vs Remote



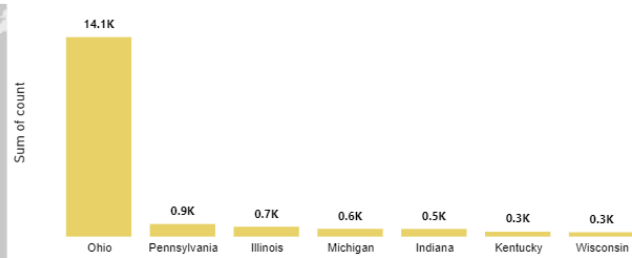
Sum of net_change_percentage by year



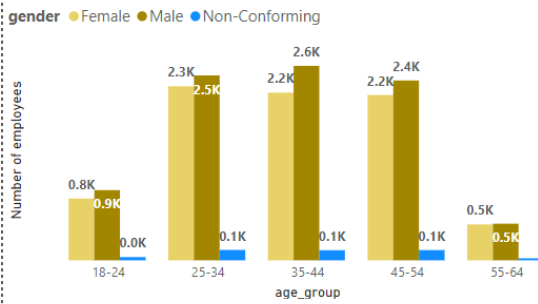
Employees by state



Sum of count by location_state



Age group distribution by gender



department

Sum of termination_rate

Marketing	0.09
Business Development	0.10
Support	0.11
Product Management	0.11
Services	0.11
Engineering	0.11
Sales	0.11
Accounting	0.11

Gender distribution by department

gender ● Female ● Male ● Non-Conforming

Age group distribution

