

Nama : Andi Zuliyana

NIM : L200160035

## Praktikum Pemrograman Web Dinamis


### Modul 8

#### 1. Langkah-langkah Praktikum

##### a. Percobaan 1

```
1 <?php
2 session_start();
3 error_reporting(E_ALL ^ E_NOTICE);
4 ?>
5 <!DOCTYPE html>
6 <html>
7 <head>
8     <title>Mengakses Data Session</title>
9 </head>
10 <body>
11 <?<?php
12 $_SESSION['counter']++;
13 $_SESSION['nama_pengunjung'] = "Adul";
14 echo "Selamat Datang " . $_SESSION['nama_pengunjung'] . "<br>";
15 echo "Anda telah mengunjungi halaman ini sebanyak" . $_SESSION['counter'] . " kali.";
16 ?>
17 </body>
18 </html>
```

#### Hasil



##### b. Percobaan 2

```
1 <?php
2 session_start();
3 $id_session = session_id();
4 echo "Session ID Anda adalah " . $id_session;
5 echo "<br><br>";
6 session_destroy();
7 $id_session2 = session_id();
8 echo "Session ID Anda setelah data session di-destroy : " . $id_session2;
9 ?>
```

## Hasil



### c. Percobaan 3

```
1 <?php
2 session_start();
3 error_reporting(E_ALL ^ E_NOTICE ^ E_DEPRECATED);
4 $conn=mysqli_connect('localhost','root','','informatika_m8');
5
6 $username = $_POST['username'];
7 $password = $_POST['password'];
8 $submit = $_POST['submit'];
9
10 if($submit){
11     $sql = "select * from user where username='$username' and password='$password' ";
12     $query = mysqli_query($conn, $sql);
13     $row = mysqli_fetch_array($query);
14     if($row['username'] != ""){
15         //berhasil login
16         $_session['username']=$row['username'];
17         $_session['status']=$row['status'];
18         ?>
19         <script language script ="JavaScript">
20             alert('Anda Login Sebagai <?php echo $row['username'];
21             ?>');
22             document.location='hasillogin.php';
23         </script>
24         <?php
25     }elseif{
26
27     }
28 }else{
29     //gagal login
30     ?>
31     <script language script = "JavaScript">
32         alert('Gagal Login');
33         document.location='login.php';
34     </script>
35     <?php
36 }
37 }
38 ?>
39 <form method="post" action="login.php">
40     <p align="center">
41         username : <input type="text" name="username"><br>
42         password : <input type="password" name="password"><br>
43         <input type="submit" name="submit">
44     </p>
45 </form>
```

```

1 <?php
2 session_start();
3 echo "Anda Berhasil Login Sebagai " . $_session['username'] . "Dan Anda Tendaftar Sebagai " . $_session['status'];
4 ?>
5 <br>
6 Silakan Logout dengan klik link <a href="logout.php"> Disini</a>

```

```

1 <?php
2 session_start();
3 session_destroy();
4 ?>
5 <script language script="JavaScript">
6     alert('Anda Telah Logout');
7     document.location='login1.php';
8 </script>

```

localhost/modul8/login.php

username :

password :

localhost/modul8/hasillogin.php

Notice: Undefined variable: `_session` in `C:\xampp\htdocs\modul8\hasillogin.php` on line 3

Notice: Undefined variable: `_session` in `C:\xampp\htdocs\modul8\hasillogin.php` on line 3

Anda Berhasil Login Sebagai Dan Anda Tendaftar Sebagai

Silakan Logout dengan klik link [Disini](#)

localhost/modul8/logout.php

localhost/modul8/logout.php

localhost menyatakan

Anda Telah Logout

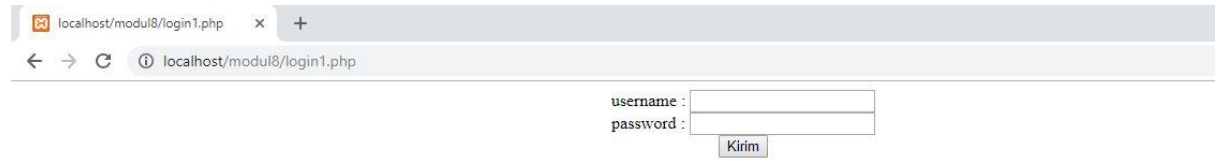
## 2. TUGAS

```
1  <?php
2  session_start();
3  error_reporting(E_ALL ^ E_NOTICE ^ E_DEPRECATED);
4  $conn=mysqli_connect('localhost','root','','informatika_m8');
5
6  $username = $_POST['username'];
7  $password = $_POST['password'];
8  $submit = $_POST['submit'];
9
10 if($submit){
11     $sql = "select * from user where username='$username' and password='$password' ";
12     $query = mysqli_query($conn, $sql);
13     $row = mysqli_fetch_array($query);
14     if($row['status']=="Administrator"){
15         //berhasil login
16         ?>
17         <script language script="JavaScript">
18             alert('Anda Login Sebagai Administrator');
19             document.location='hasillogin1.php';
20         </script>
21     <?php
22     }else if($row['status']=="Member"){
23         //berhasil login
24         ?>
25         <script language script="JavaScript">
26             alert('Anda Login Sebagai Member');
27             document.location='hasillogin2.php';
28         </script>
29     <?php
30
31     }else{
32         //gagal login
33         ?>
34         <script language script="JavaScript">
35             alert('Gagal Login');
36             document.location='login1.php';
37         </script>
38     <?php
39
40     }
41     ?>
42     <form method="post" action="login1.php">
43     <p align="center">
44         username : <input type="text" name="username"><br>
45         password : <input type="password" name="password"><br>
46         <input type="submit" name="submit">
47     </p>
48 </form>
```

```
1  <?php
2  session_start();
3  echo "Anda Berhasil Login Sebagai Administrator"
4  ?>
5  <br>
6  html
7  Silakan Logout dengan klik link <a href="logout.php"> Disini</a>
```

```
1  <?php
2  session_start();
3  echo "Anda Berhasil Login Sebagai Member"
4  ?>
5  <br>
6  html
7  Silakan Logout dengan klik link <a href="logout.php"> Disini</a>
```

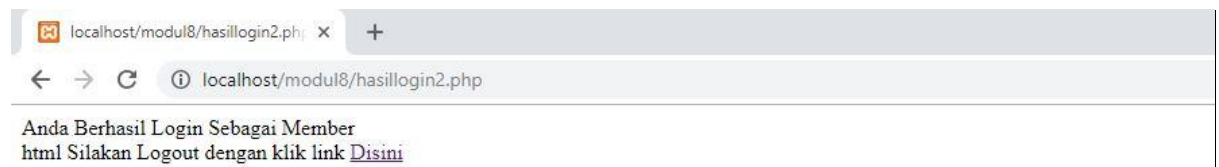
## Hasil



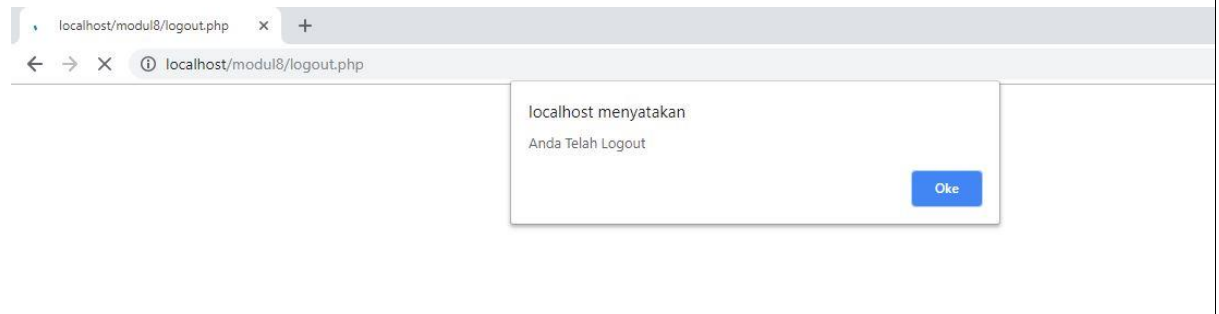
A screenshot of a web browser window. The address bar shows 'localhost/modul8/login1.php'. The page contains a login form with two input fields: 'username :' and 'password :'. Below the password field is a button labeled 'Kirim'.



A screenshot of a web browser window. The address bar shows 'localhost/modul8/hasillogin1.php'. The page displays the message: 'Anda Berhasil Login Sebagai Administrator' followed by 'html Silakan Logout dengan klik link [Disini](#)'.



A screenshot of a web browser window. The address bar shows 'localhost/modul8/hasillogin2.php'. The page displays the message: 'Anda Berhasil Login Sebagai Member' followed by 'html Silakan Logout dengan klik link [Disini](#)'.



A screenshot of a web browser window. The address bar shows 'localhost/modul8/logout.php'. A modal dialog box is displayed in the center of the screen with the text: 'localhost menyatakan' and 'Anda Telah Logout'. There is an 'Oke' button in the bottom right corner of the dialog.