

# Modul 1

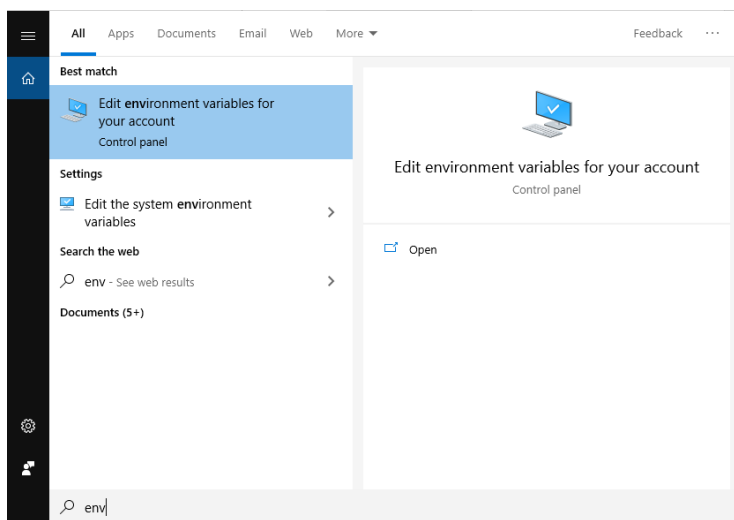
## Praktikum PBO

\*Alfarez Syahputra Kuri

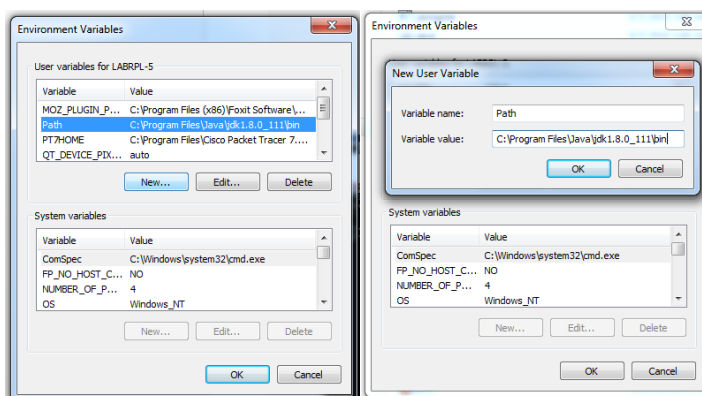
\*L200160067

### Membuat Path ke JDK

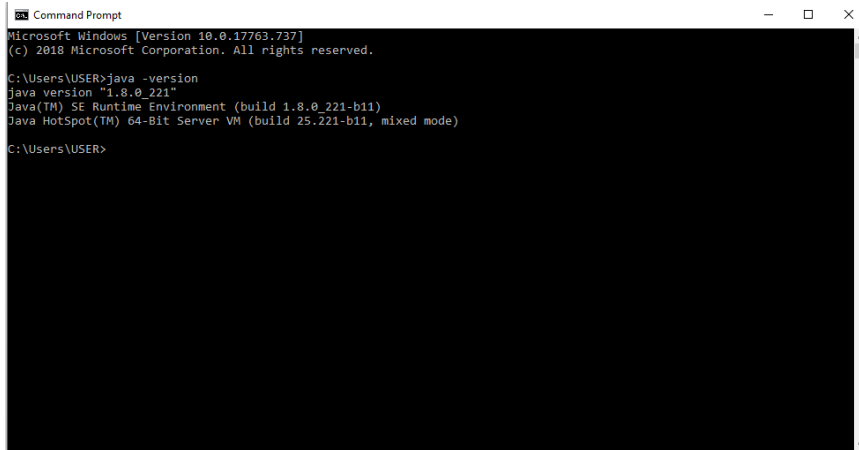
#### 1. Masuk ke Edit Enviroment Var. for your account



#### 2. Membuat New Path, Beri Nama Path dan masukan alamat directory ke Jdk-nya



### 3. Mengetikan java -version

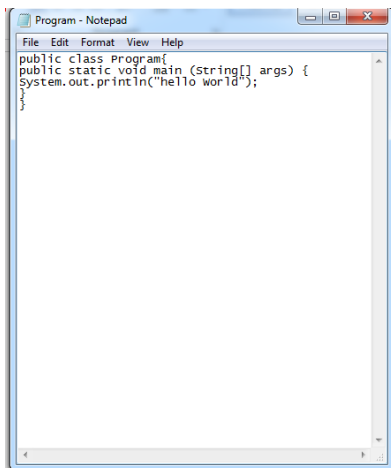


```
Microsoft Windows [Version 10.0.17763.737]
(c) 2018 Microsoft Corporation. All rights reserved.

C:\Users\USER>java -version
java version "1.8.0_221"
Java(TM) SE Runtime Environment (build 1.8.0_221-b11)
Java HotSpot(TM) 64-Bit Server VM (build 25.221-b11, mixed mode)

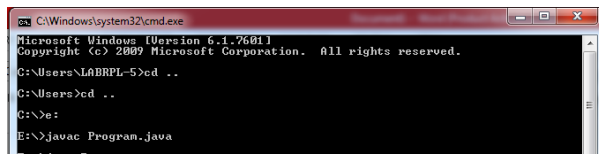
C:\Users\USER>
```

### 4. Membuat Program Hello World Dari Notepad dan menamainya Program.java



```
File Edit Format View Help
public class Program{
public static void main (String[] args) {
System.out.println("hello world");
}
}
```

## 5. Mengkompile Program



```
C:\Windows\system32\cmd.exe
Microsoft Windows [Version 6.1.7601]
Copyright (c) 2009 Microsoft Corporation. All rights reserved.

C:\Users\L\BRPL-5>cd ..
C:\Users>cd ..
C:\>e:
E:\>javac Program.java
```

## 6. File .Class akan muncul bia kompilasi sukses

	Program.class	13/09/2019 17.49	CLASS File	1 KE
	Program.java	13/09/2019 01.58	JAVA File	1 KE

## 7. Menjalankan Program



```
E:\>java Program
Hello World
E:\>
```

**Selesai.**