

Nama : Utari Isnawati

Nim : L200174074

Kelas : X

## LAPORAN PRAKTIKUM MODUL 6

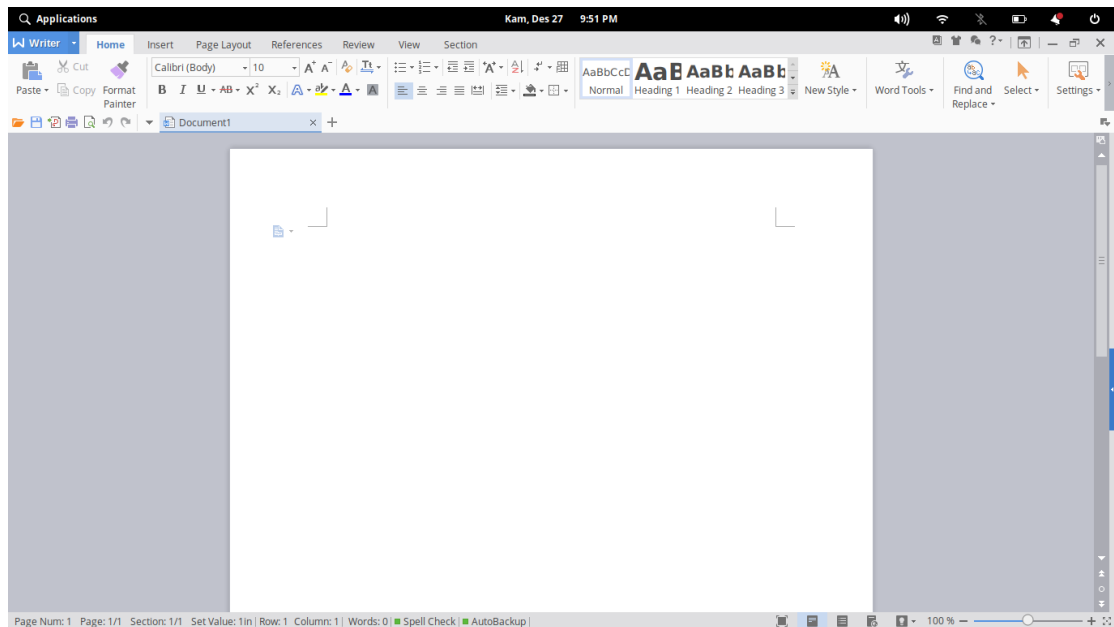
### 1. WPS Office.

WPS Office adalah sebuah paket aplikasi perkantoran untuk Microsoft Windows, Linux, iOS, dan Android OS, yang dikembangkan oleh pengembang perangkat lunak dari Tiongkok yang berbasis di Zhuhai, yaitu Kingsoft. Fungsi dari WPS Office sebagai text editor.

```
Processing triggers for dbus (1.12.2-1ubuntu1) ...
utari@Utari:~/Downloads$
utari@Utari:~/Downloads$ sudo dpkg -i wps-office_10.1.0.6757_amd64.deb
Selecting previously unselected package wps-office.
(Reading database ... 213500 files and directories currently installed.)
Preparing to unpack wps-office_10.1.0.6757_amd64.deb ...
Unpacking wps-office (10.1.0.6757) ...
Setting up wps-office (10.1.0.6757) ...

Processing triggers for gnome-menus (3.13.3-11ubuntu1.1) ...
Processing triggers for desktop-file-utils (0.23-1ubuntu3.18.04.1+elementary2~ubuntu5.0.1) ...
Processing triggers for bamfdaemon (0.5.3+18.04.20180207.2-0ubuntu1) ...
Rebuilding /usr/share/applications/bamf-2.index...
Processing triggers for mime-support (3.60ubuntu1) ...
Processing triggers for shared-mime-info (1.9-2) ...
Processing triggers for hicolor-icon-theme (0.17-2) ...
utari@Utari:~/Downloads$
utari@Utari:~/Downloads$
```

Proses Instalasi WPS Office



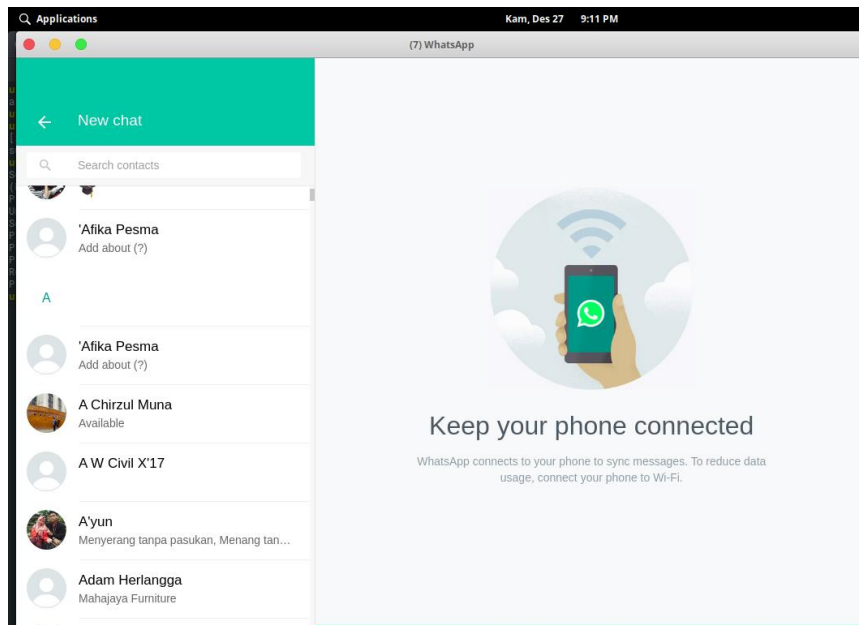
Tampilan WPS Office

## 2. Whatsapp Desktop

WhatsApp Messenger atau WhatsApp saja adalah aplikasi pesan untuk smartphone dengan basic mirip BlackBerry Messenger.

```
utari@Utari:~$ cd Downloads
utari@Utari:~/Downloads$ sudo dpkg-i whatsapp-webapp_1.0_all.deb
[sudo] password for utari:
sudo: dpkg-i: command not found
utari@Utari:~/Downloads$ sudo dpkg -i whatsapp-webapp_1.0_all.deb
Selecting previously unselected package whatsapp-webapp.
(Reading database ... 200706 files and directories currently installed.)
Preparing to unpack whatsapp-webapp_1.0_all.deb ...
Unpacking whatsapp-webapp (1.0) ...
Setting up whatsapp-webapp (1.0) ...
Processing triggers for gnome-menus (3.13.3-11ubuntu1.1) ...
Processing triggers for desktop-file-utils (0.23-1ubuntu3.18.04.1+elementary2~ubuntu5.0.1) ...
Processing triggers for bamfdaemon (0.5.3+18.04.20180207.2-0ubuntu1) ...
Rebuilding /usr/share/applications/bamf-2.index...
Processing triggers for mime-support (3.60ubuntu1) ...
utari@Utari:~/Downloads$
```

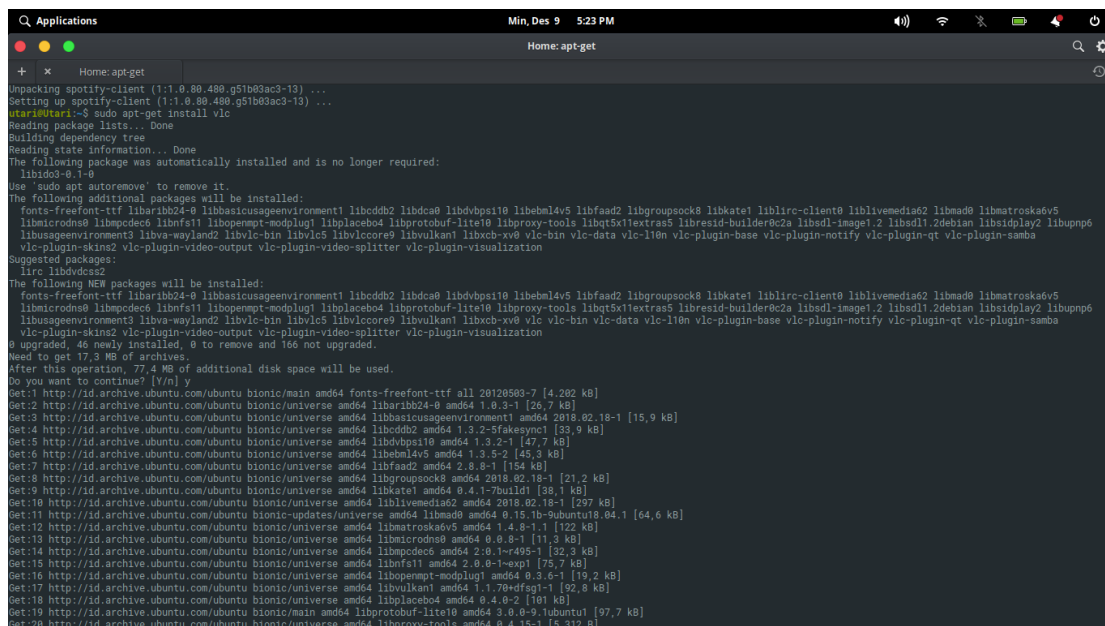
Proses Instalasi Whatsapp Desktop



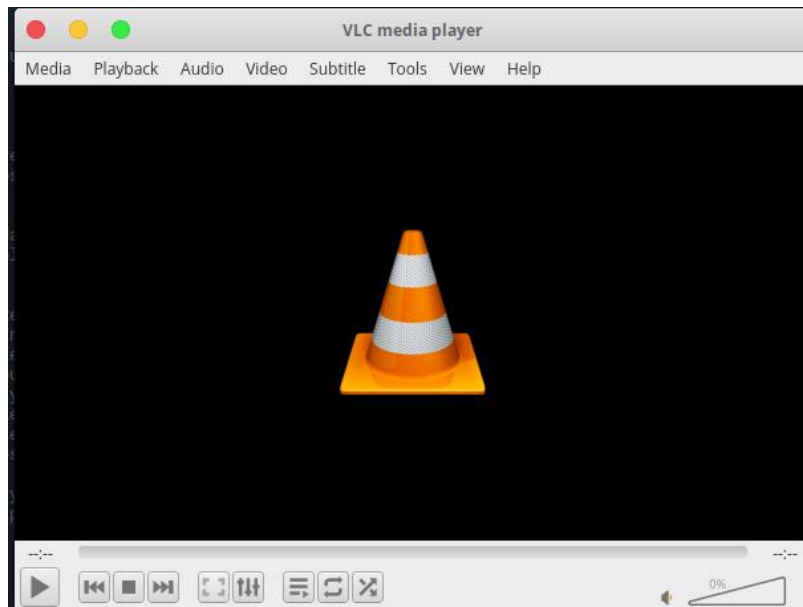
### Tampilan Aplikasi Whatsapp

### 3. Vlc Media Player

VLC Media Player merupakan perangkat lunak pemutar beragam berkas multimedia, baik video maupun audio dalam berbagai format, seperti MPEG, DivX, Ogg, dan lain-lain. VLC Media Player juga dapat digunakan untuk memutar DVD, VCD, maupun CD.



## Proses Instalasi Vlc Media Player



Tampilan Vlc Media Player

#### 4. Telegram Desktop


Telegram adalah sebuah aplikasi layanan pengirim pesan instan multiplatform berbasis awan yang bersifat gratis dan nirlaba. Klien Telegram tersedia untuk perangkat telepon seluler dan sistem perangkat komputer. Para pengguna dapat mengirim pesan dan bertukar foto, video, stiker, audio, dan tipe berkas lainnya.

```

Applications                                     Kam, Des 27   9:04 PM
+ x /Telegram
utari@Utari:~/Downloads
bash: /Downloads: No such file or directory
utari@Utari:~/Downloads$ dir
a.out  baru  bin  build  dirlist.c  Documents  Downloads  exec.c  fork.c  FoxitReader.desktop  latihan  Music  opt  Pictures  Public  sublime  Templates  UI.sh  Videos  wait.c
utari@Utari:~/Downloads$ cd Downloads
utari@Utari:~/Downloads$ ls
atom-amd64.deb                                LibreOffice_6.1.3.2.Linux_x86-64_deb_langpack_id      rarlinux-x64-5.6.1.tar.gz
document.pdf                                  LibreOffice_6.1.3.Linux_x86-64_deb_helpack_en-US.tar.gz  sublime_text_3
FoxitReader.emu.setup.2.4.4.0911(r057d814).x64.run' LibreOffice_6.1.3.Linux_x86-64_deb_langpack_id.tar.gz    'sublime_text_3.build.3176.x64(1).tar.bz2'
FoxitReader.emu.setup.2.4.4.0911.x64.run.tar.gz' LibreOffice_6.1.3.Linux_x86-64_deb.tar.gz                sublime_text_3.build.3176.x64.tar.bz2
google-chrome-stable_current_amd64.deb        manjaro-xfce-18.0-stable-x86_64.iso                    tsetup.1.5.4.tar.xz
LibreOffice_6.1.3.2.Linux_x86-64.deb           netbeans-8.2-linux.sh                                    'Unconfirmed S27145.crdownload'
LibreOffice_6.1.3.2.Linux_x86-64_deb_helpack_en-US  rar                                                         xampp-linux-x64-7.2.12-0-installer.run
utari@Utari:~/Downloads$ tsetup.1.5.4.tar.xz
tsetup.1.5.4.tar.xz: command not found
utari@Utari:~/Downloads$ tar xvf tsetup.1.5.4.tar.xz
Telegram/
Telegram/Updater
Telegram/Telegram
utari@Utari:~/Downloads$ ls
atom-amd64.deb                                LibreOffice_6.1.3.Linux_x86-64_deb_helpack_en-US.tar.gz  'sublime_text_3.build.3176.x64(1).tar.bz2'
document.pdf                                  LibreOffice_6.1.3.Linux_x86-64_deb_helpack_id.tar.gz      sublime_text_3
FoxitReader.emu.setup.2.4.4.0911(r057d814).x64.run' LibreOffice_6.1.3.Linux_x86-64_deb_helpack_id.tar.gz      Telegram
FoxitReader.emu.setup.2.4.4.0911.x64.run.tar.gz' LibreOffice_6.1.3.Linux_x86-64_deb.tar.gz                tsetup.1.5.4.tar.xz
google-chrome-stable_current_amd64.deb        manjaro-xfce-18.0-stable-x86_64.iso                    'Unconfirmed S27145.crdownload'
LibreOffice_6.1.3.2.Linux_x86-64.deb           netbeans-8.2-linux.sh                                    xampp-linux-x64-7.2.12-0-installer.run
LibreOffice_6.1.3.2.Linux_x86-64_deb_helpack_en-US  rar                                                        
LibreOffice_6.1.3.2.Linux_x86-64_deb_helpack_id      sublime_text_3
utari@Utari:~/Downloads$ cd Telegram/
utari@Utari:~/Downloads/Telegram$ ls
Telegram  Updater
utari@Utari:~/Downloads/Telegram$ ./Telegram
QEventLoop: Cannot be used without QApplication
**
(Telegram:4126): libappindicator-CRITICAL **: 21:03:43.911: app_indicator_set_icon_full: assertion 'IS_APP_INDICATOR (self)' failed

```

Proses Instalasi Telegram Desktop



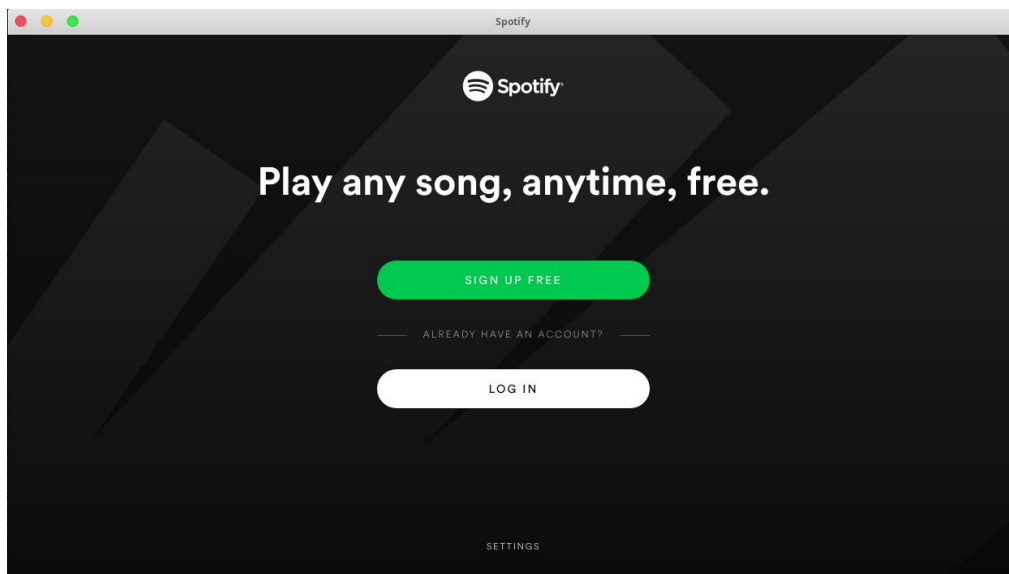
### Tampilan Telegram Desktop

## 5. Spotify

Spotify adalah layanan musik streaming, podcast dan video komersial Swedia yang menyediakan hak digital manajemen yang dilindungi konten dari label rekaman dan perusahaan media. Ini tersedia di sebagian besar Amerika, Eropa Barat dan Oseania.

```
utari@Utari:~$ sudo apt-get install spotify-client
Reading package lists... Done
Building dependency tree
Reading state information... Done
The following package was automatically installed and is no longer required:
  libido3-0.1-0
Use 'sudo apt autoremove' to remove it.
Recommended packages:
  libavcodec-ffmpeg56 | libavcodec-ffmpeg-extra56 | libavcodec54 | libavcodec-extra-54 libavformat-ffmpeg56 | libavformat54
The following NEW packages will be installed:
  spotify-client
0 upgraded, 1 newly installed, 0 to remove and 166 not upgraded.
Need to get 97,5 MB of archives.
After this operation, 230 MB of additional disk space will be used.
Get:1 http://repository.spotify.com stable/non-free amd64 spotify-client amd64 1:1.0.80.480.g51b03ac3-13 [97,5 MB]
10% [1 spotify-client 12,8 MB/97,5 MB 13%]
```

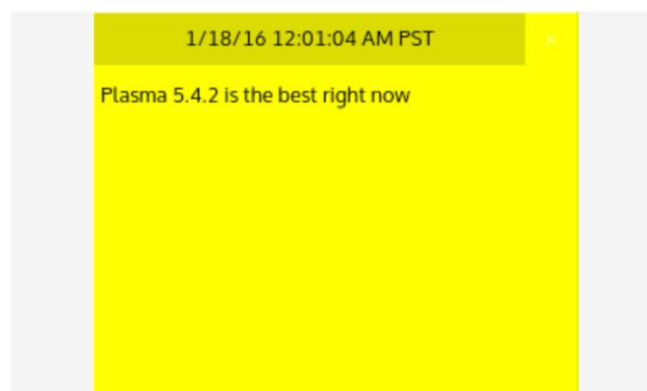
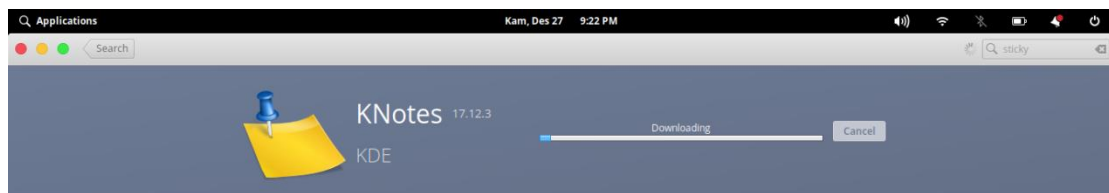
### Proses Instalasi Spotify



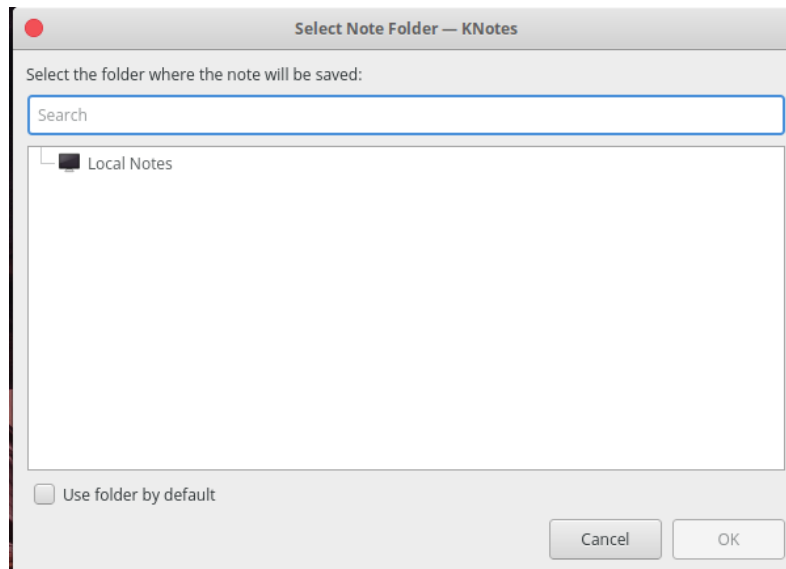
Tampilan Spotify

## 6. KNotes

KNotes adalah program yang memungkinkan Anda menulis komputer yang setara dengan catatan tempel.



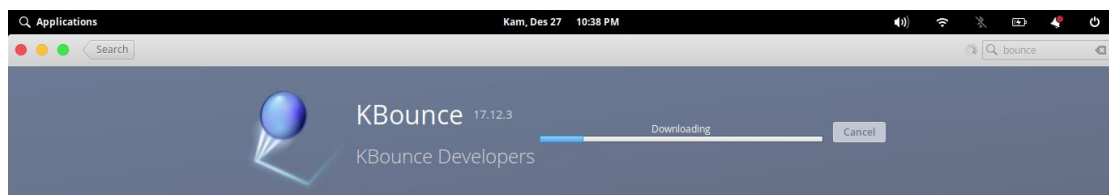
Proses Instalasi KNotes



Tampilan KNotes

## 7. KBounce

KBounce adalah game arcade pemain tunggal dengan elemen teka-teki. Ini dimainkan di lapangan, dikelilingi oleh dinding, dengan dua atau lebih bola memantul di dalam dinding. Tujuan permainan ini adalah untuk membangun tembok baru untuk mengurangi ukuran bidang aktif.

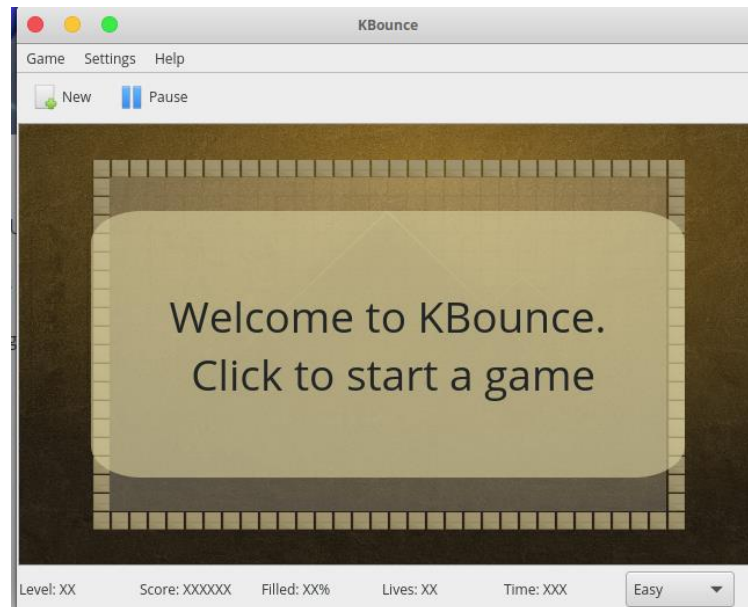


### Ball Bouncing Game

KBounce is a game where the player builds walls to confine a number of bouncing balls.

This package is part of the KDE games module.

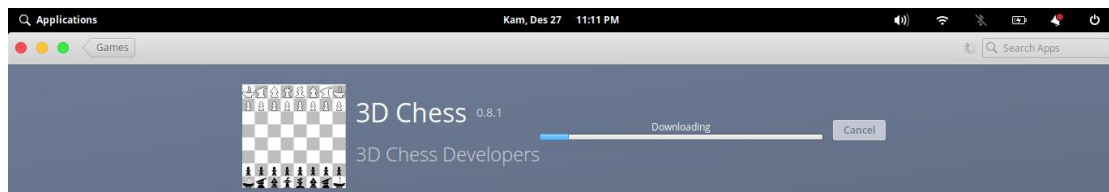
## Proses Instalasi KBounce



Tampilan KBounce

## 8. 3D Chess

3D Chess adalah varian catur apa pun yang menggunakan beberapa papan yang mewakili level berbeda, yang memungkinkan bidak catur bergerak dalam tiga dimensi fisik. Dalam permainan praktis, ini biasanya dicapai oleh papan yang mewakili lapisan yang berbeda diletakkan di samping satu sama lain.

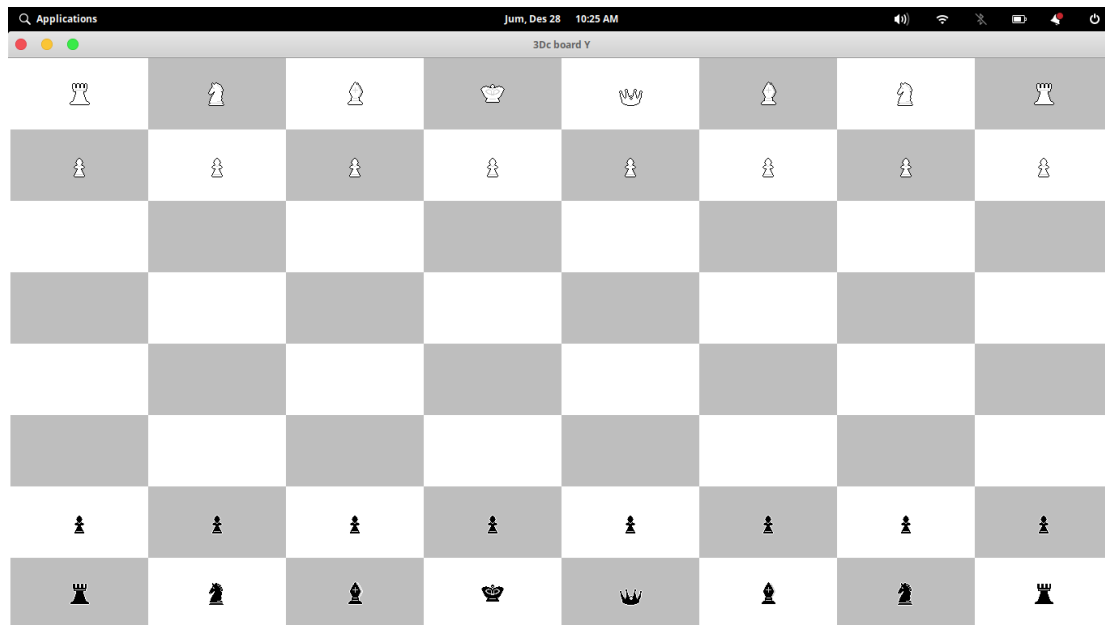


### 3D chess for X11

There are three boards, stacked vertically; 96 pieces of which most are the traditional chess pieces with just a couple of additions; 26 possible directions in which to move. Provides a challenging enough game to all but the most highly skilled players.

## Proses Instalasi 3D Chess





Tampilan 3D Chess

## 9. PlayOnLinux

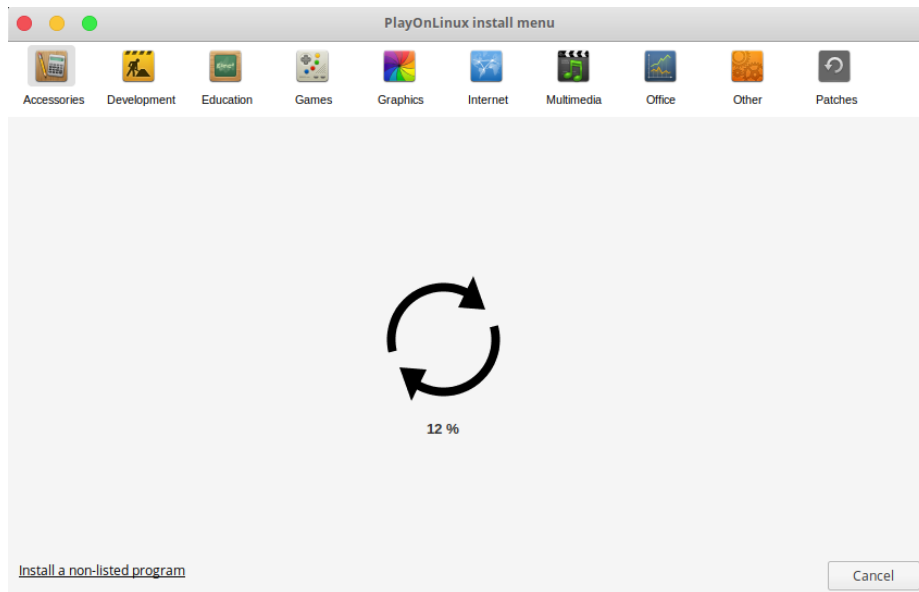
PlayOnLinux adalah antarmuka grafis untuk lapisan kompatibilitas perangkat lunak Wine yang memungkinkan pengguna Linux untuk menginstal permainan video berbasis Windows, Microsoft Office, Microsoft Internet Explorer, serta banyak aplikasi lain seperti Apple iTunes dan Safari

```

Reading package lists... Done
utari@Utari:~/Downloads$ sudo apt-get install playonlinux
Reading package lists... Done
Building dependency tree
Reading state information... Done
The following package was automatically installed and is no longer required:
  libido3-0.1-0
Use 'sudo apt autoremove' to remove it.
The following additional packages will be installed:
  cabextract icoutils jq libjq1 libmspack0 libonig4 libwxbase3.0-0v5 libwxgtk3.0-gtk3-0v5 python-wxgtk3.0 python-wxversion
Suggested packages:
  libterm-readline-gnu-perl | libterm-readline-perl-perl wx3.0-doc
The following NEW packages will be installed:
  cabextract icoutils jq libjq1 libmspack0 libonig4 libwxbase3.0-0v5 libwxgtk3.0-gtk3-0v5 playonlinux python-wxgtk3.0 python-wxversion
0 upgraded, 11 newly installed, 0 to remove and 230 not upgraded.
Need to get 12,8 MB of archives.
After this operation, 58,7 MB of additional disk space will be used.
Do you want to continue? [Y/n] y
Get:1 http://id.archive.ubuntu.com/ubuntu bionic-updates/main amd64 libmspack0 amd64 0.6-3ubuntu0.2 [37,4 kB]
Get:2 http://deb.playonlinux.com trusty/main amd64 playonlinux all 4.3.4 [2.189 kB]
Get:3 http://id.archive.ubuntu.com/ubuntu bionic/universe amd64 cabextract amd64 1.6-1.1 [21,8 kB]
Get:4 http://id.archive.ubuntu.com/ubuntu bionic/universe amd64 icoutils amd64 0.32.3-1 [59,0 kB]
Get:5 http://id.archive.ubuntu.com/ubuntu bionic/universe amd64 libonig4 amd64 6.7.0-1 [119 kB]
Get:6 http://id.archive.ubuntu.com/ubuntu bionic/universe amd64 libjq1 amd64 1.5+dfsg-2 [111 kB]
Get:7 http://id.archive.ubuntu.com/ubuntu bionic/universe amd64 jq amd64 1.5+dfsg-2 [45,6 kB]
Get:8 http://id.archive.ubuntu.com/ubuntu bionic/universe amd64 libwxbase3.0-0v5 amd64 3.0.4+dfsg-3 [954 kB]
Get:9 http://id.archive.ubuntu.com/ubuntu bionic/universe amd64 libwxgtk3.0-gtk3-0v5 amd64 3.0.4+dfsg-3 [4.154 kB]
Get:10 http://id.archive.ubuntu.com/ubuntu bionic/universe amd64 python-wxversion all 3.0.2.0+dfsg-7 [12,4 kB]
Get:11 http://id.archive.ubuntu.com/ubuntu bionic/universe amd64 python-wxgtk3.0 amd64 3.0.2.0+dfsg-7 [5.072 kB]
66% [11 python-wxgtk3.0 0 B/5.072 kB 0%]

```

Proses Instalasi PlayOnLinux



## Tampilan PlayOnLinux

### 10. Gedit Text Editor

gedit adalah editor teks default dari lingkungan desktop GNOME dan bagian dari Aplikasi Inti GNOME. Dirancang sebagai editor teks tujuan-umum, gedit menekankan kesederhanaan dan kemudahan penggunaan, dengan GUI yang bersih dan sederhana, sesuai dengan filosofi proyek GNOME.

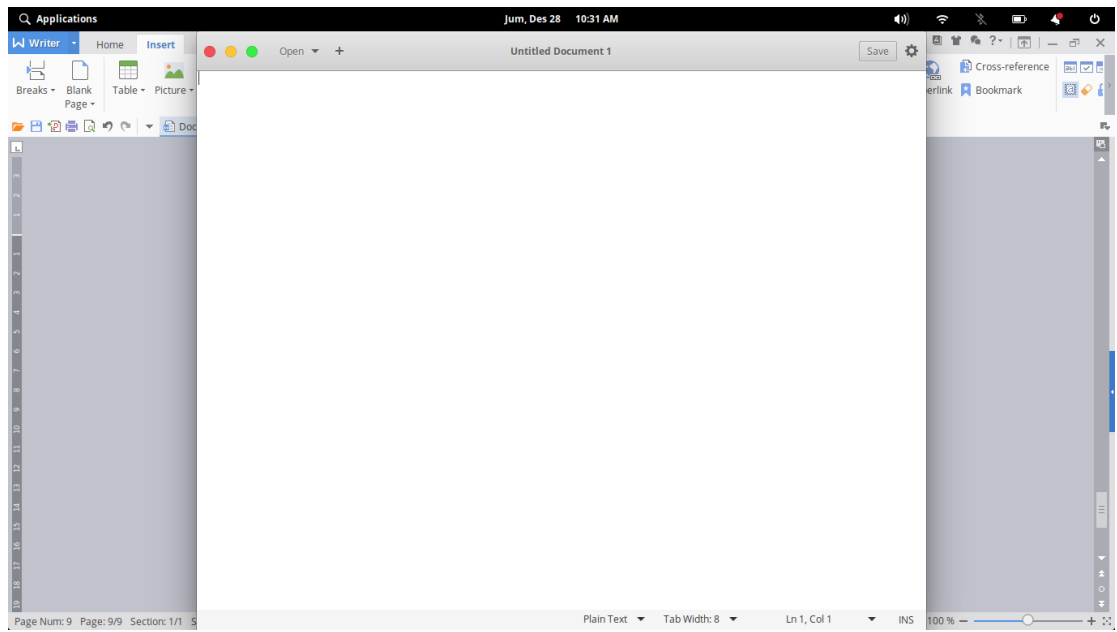
```

Kam, Des 27 5:45 AM
sudo apt install gedit

[sudo] password for utari:
Sorry, try again.
[sudo] password for utari:
Reading package lists... Done
Building dependency tree
Reading state information... Done
The following package was automatically installed and is no longer required:
  libidn3-0.1-0
Use 'sudo apt autoremove' to remove it.
The following additional packages will be installed:
  gedit-common gir1.2-gtksource-3.0 gir1.2-peas-1.0 libgspell-1-1 libgspell-1-common libyelp0 yelp yelp-xsl
Suggested packages:
  gedit-plugins
The following NEW packages will be installed:
  gedit gedit-common gir1.2-gtksource-3.0 gir1.2-peas-1.0 libgspell-1-1 libgspell-1-common libyelp0 yelp yelp-xsl
0 upgraded, 9 newly installed, 0 to remove and 230 not upgraded.
Need to get 1.477 kB of archives.
After this operation, 9.436 kB of additional disk space will be used.
Do you want to continue? [Y/n] y
Get:1 http://ppa.launchpad.net/elementary-os/os-patches/ubuntu bionic/main amd64 gir1.2-gtksource-3.0 amd64 3.24.7-1+elementary5-ubuntu5.0.1 [28,0 kB]
Get:2 http://id.archive.ubuntu.com/ubuntu bionic/main amd64 libgspell-1-common all 1.6.1-1 [5,988 B]
Get:3 http://id.archive.ubuntu.com/ubuntu bionic/main amd64 libgspell-1-1 amd64 1.6.1-1 [47,7 kB]
Get:4 http://id.archive.ubuntu.com/ubuntu bionic/main amd64 gedit-common all 3.28.1-1ubuntu1 [137 kB]
Get:5 http://id.archive.ubuntu.com/ubuntu bionic/main amd64 gir1.2-peas-1.0 amd64 1.22.0-2 [5,700 B]
Get:6 http://id.archive.ubuntu.com/ubuntu bionic/main amd64 gedit amd64 3.28.1-1ubuntu1 [408 kB]
Get:7 http://id.archive.ubuntu.com/ubuntu bionic/main amd64 libyelp0 amd64 3.26.0-1ubuntu2 [93,5 kB]
Get:8 http://id.archive.ubuntu.com/ubuntu bionic/main amd64 yelp-xsl all 3.26.0-1-4 [238 kB]
Get:9 http://id.archive.ubuntu.com/ubuntu bionic/main amd64 yelp amd64 3.26.0-1ubuntu2 [514 kB]
Fetched 1.477 kB in 5s (309 kB/s)
Selecting previously unselected package libgspell-1-common.
(Reading database ... 198697 files and directories currently installed.)
Preparing to unpack .../0-libgspell-1-common_1.6.1-1_all.deb ...
Unpacking libgspell-1-common (1.6.1-1) ...
Selecting previously unselected package libgspell-1-1:amd64.
Preparing to unpack .../1-libgspell-1-1_1.6.1-1_amd64.deb ...
Unpacking libgspell-1-1:amd64 (1.6.1-1) ...
Selecting previously unselected package gir1.2-gtksource-3.0:amd64.
Preparing to unpack .../2-gir1.2-gtksource-3.0_3.24.7-1+elementary5-ubuntu5.0.1_amd64.deb ...
Unpacking gir1.2-gtksource-3.0:amd64 (3.24.7-1+elementary5-ubuntu5.0.1) ...
Selecting previously unselected package gedit-common.
Preparing to unpack .../3-gedit-common_3.28.1-1ubuntu1_all.deb ...
Unpacking gedit-common (3.28.1-1ubuntu1) ...
Unpacking gedit (3.28.1-1ubuntu1) ...
Progress: [ 22%] [#####]

```

## Proses Instansi gedit Text Editor



Tampilan gedit Text Editor