

Cucumber Report

Apr 8, 2025, 9:44:38 AM

Start : Apr 08, 9:43:36.452 AM

End : Apr 08, 9:44:36.836 AM

Duration : 1 m 0.384 s

Features

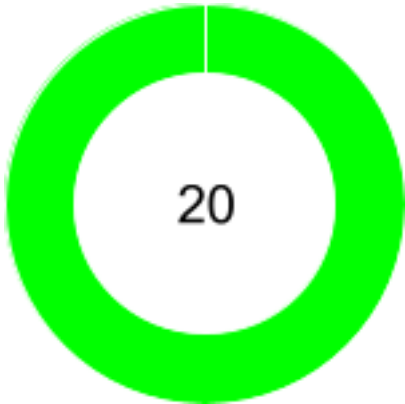
Scenarios

Steps

PASSED - 3
FAILED - 0
SKIPPED - 0

PASSED - 4
FAILED - 0
SKIPPED - 0

PASSED - 20
FAILED - 0
SKIPPED - 0

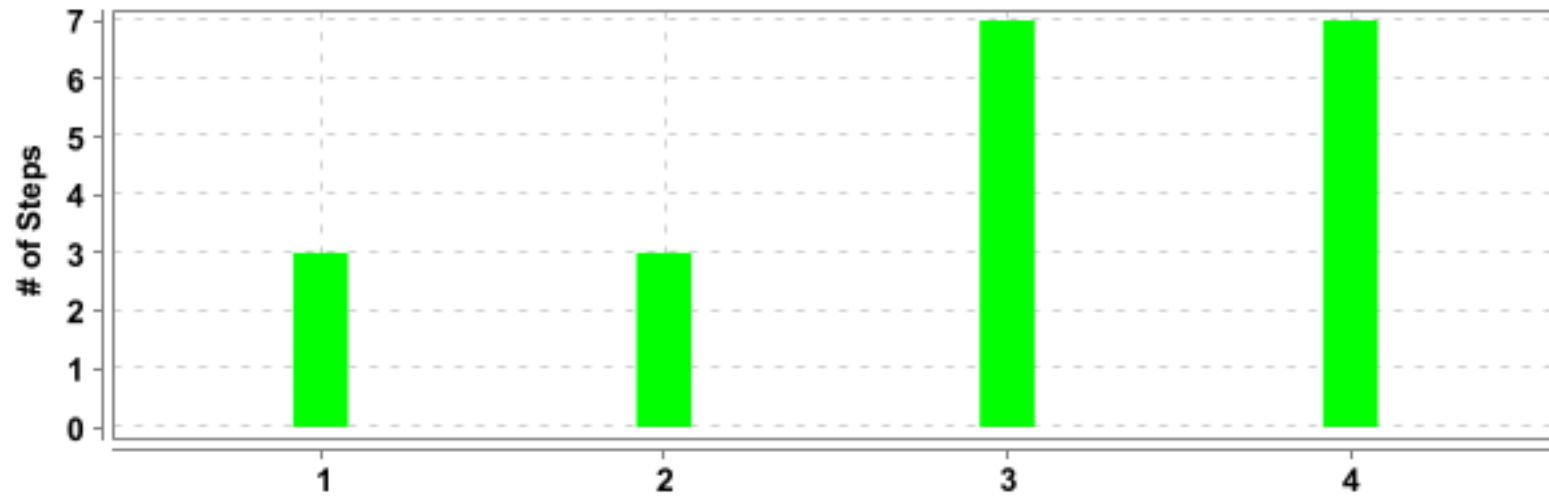


Feature		Scenario				Step			
Name	Duration	T	P	F	S	T	P	F	S
<u>Add jewelry to the Wishlist</u>	20.816 s	2	2	0	0	6	6	0	0
<u>Send email to a friend using data from Excel</u>	19.935 s	1	1	0	0	7	7	0	0
<u>Add jewelry to the Wishlist</u>	19.592 s	1	1	0	0	7	7	0	0

TAG	Scenario				Feature			
Name	T	P	F	S	T	P	F	S
@Login	2	2	0	0	1	1	0	0
@JweleryWishList	2	2	0	0	1	1	0	0
@SendEmail	1	1	0	0	1	1	0	0
@Wishlist	1	1	0	0	1	1	0	0





#	Feature Name	T	P	F	S	Duration
1	<u>Add jewelry to the Wishlist</u>	2	2	0	0	20.816 s
2	<u>Send email to a friend using data from Excel</u>	1	1	0	0	19.935 s
3	<u>Add jewelry to the Wishlist</u>	1	1	0	0	19.592 s

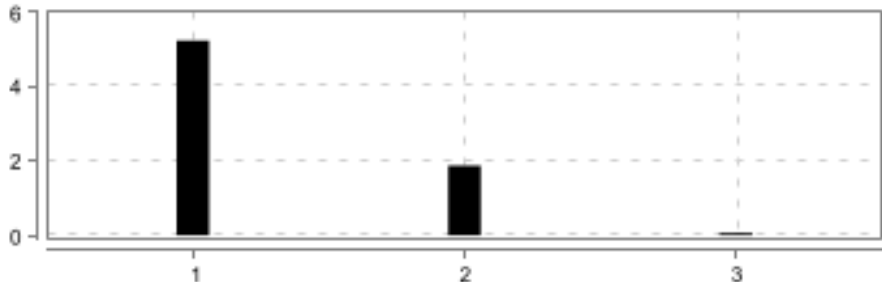



#	Feature Name	Scenario Name	T	P	F	S	Duration
1	<u>Add jewelry to the Wishlist</u>	<u>Login with valid and invalid credentials</u>	3	3	0	0	10.951 s
2		<u>Login with valid and invalid credentials</u>	3	3	0	0	9.833 s
3	<u>Send email to a friend using data from Excel</u>	<u>Login with valid credentials and add jewelry to wishlist</u>	7	7	0	0	19.934 s
4	<u>Add jewelry to the Wishlist</u>	<u>Login with valid credentials and add jewelry to wishlist</u>	7	7	0	0	19.591 s

Add jewelry to the Wishlist

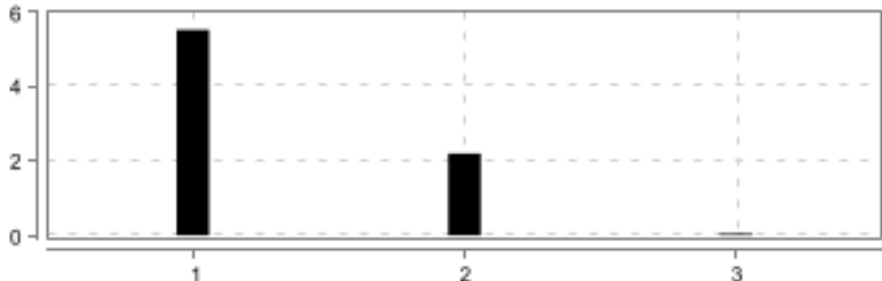

PASSED	DURATION - 20.816 s	Scenarios Total - 2 Pass - 2 Fail - 0 Skip - 0		Steps Total - 6 Pass - 6 Fail - 0 Skip - 0	
/ 9:43:36.452 AM // 9:43:57.268 AM /					

Login with valid and invalid credentials

PASSED	DURATION - 10.951 s		Steps Total - 3 Pass - 3 Fail - 0 Skip - 0	
/ 9:43:36.463 AM // 9:43:47.414 AM /				
Add jewelry to the Wishlist				
@Login @JweleryWishList				



#	Step / Hook Details	Status	Duration
1	Given user is in the Demo Web Shop application	PASSED	5.231 s
2	When user logs in with "lakssakthi@gmail.com" and "123456"	PASSED	1.871 s
3	Then the user should see the "Login passed"	PASSED	0.061 s

Login with valid and invalid credentials

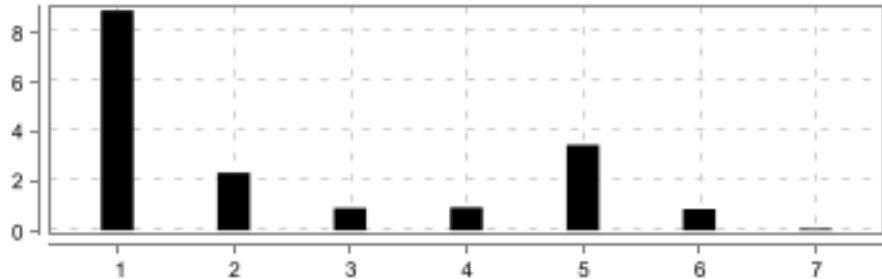

PASSED	DURATION - 9.833 s		Steps Total - 3 Pass - 3 Fail - 0 Skip - 0	
/ 9:43:47.435 AM // 9:43:57.268 AM /				
Add jewelry to the Wishlist				
@Login @JweleryWishList				

#	Step / Hook Details	Status	Duration
1	Given user is in the Demo Web Shop application	PASSED	5.524 s
2	When user logs in with "demo@example.com" and "demo@123"	PASSED	2.203 s
3	Then the user should see the "Login failed"	PASSED	0.044 s

Send email to a friend using data from Excel



PASSED	DURATION - 19.935 s	Scenarios		Steps	
/ 9:43:57.292 AM // 9:44:17.227 AM /		Total - 1		Total - 7	
		Pass - 1		Pass - 7	
		Fail - 0		Fail - 0	
		Skip - 0		Skip - 0	

Login with valid credentials and add jewelry to wishlist

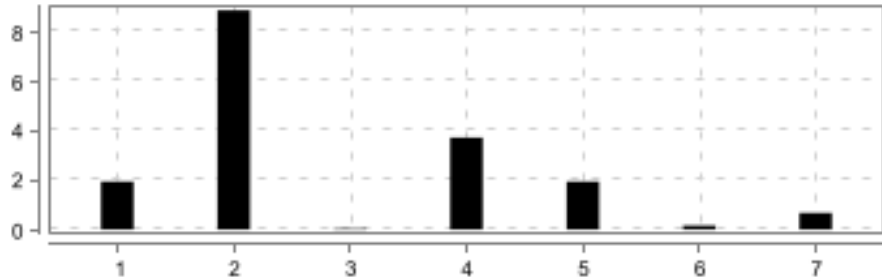

PASSED	DURATION - 19.934 s		Steps Total - 7 Pass - 7 Fail - 0 Skip - 0	
/ 9:43:57.293 AM // 9:44:17.227 AM /				
Send email to a friend using data from Excel				
@SendEmail				

#	Step / Hook Details	Status	Duration
1	Given user is in the Demo Web Shop application	PASSED	8.874 s
2	When user logs in with "lakssakthi@gmail.com" and "123456"	PASSED	2.324 s
3	And user navigates to the WishList section	PASSED	0.904 s
4	And user clicks Email a friend button	PASSED	0.919 s
5	Then user fills email details from Excel	PASSED	3.441 s
6	And user clicks the Send Email button	PASSED	0.857 s
7	Then a confirmation message should be displayed	PASSED	0.071 s

Add jewelry to the Wishlist

PASSED	DURATION - 19.592 s	Scenarios Total - 1 Pass - 1 Fail - 0 Skip - 0		Steps Total - 7 Pass - 7 Fail - 0 Skip - 0	
/ 9:44:17.244 AM // 9:44:36.836 AM /					

Login with valid credentials and add jewelry to wishlist

<div>PASSED</div>	<div>DURATION - 19.591 s</div>		<div>Steps</div> <div>Total - 7</div> <div>Pass - 7</div> <div>Fail - 0</div> <div>Skip - 0</div>	
/ 9:44:17.245 AM // 9:44:36.836 AM /				
Add jewelry to the Wishlist				
@Wishlist				

#	Step / Hook Details	Status	Duration
1	Given user is in the Demo Web Shop application	PASSED	1.934 s
2	When user logs in with "lakssakthi@gmail.com" and "123456"	PASSED	8.863 s
3	Then the user should see the "Login passed"	PASSED	0.042 s
4	And user navigates to the Jewelry section	PASSED	3.716 s
5	When user clicks a jewelry	PASSED	1.946 s
6	And enter the length of the jewel and adds it to the wishlist	PASSED	0.159 s
7	Then the selected item should appear in the wishlist	PASSED	0.679 s