

# ROAD ACCIDENT DASHBOARD

2021

Current Year

2019

Previous Year

Select Accident Severity  
All

Total Accidents  
**1,63,554**  
▼10.19%YoY



## All Casualties By Vehicle Type



**633**  
▼26.57%



**6,225**  
▼58.02%



**1,77,681**  
▼3.19%



**18,093**  
▼19.15%



**1,947**  
▼11.82%

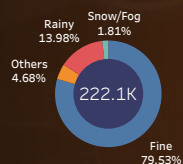


**17,567**  
▼26.72%

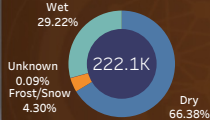
Total Casualties  
**2,22,146**  
▼10.35%YoY



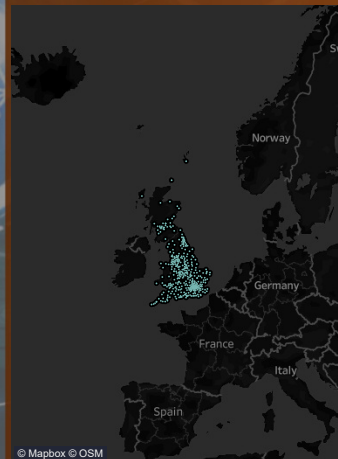
## All Casualties by Weather Cond.



## All Casualties By Road Surface



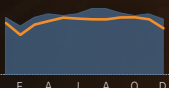
## All Casualties By Location



Fatal Casualties  
**3,879**  
▼27.51%YoY



Serious Casualties  
**32,311**  
▼10.49%YoY



Slight Casualties  
**1,85,956**  
▼9.88%YoY



## All Casualties by Road Surface

