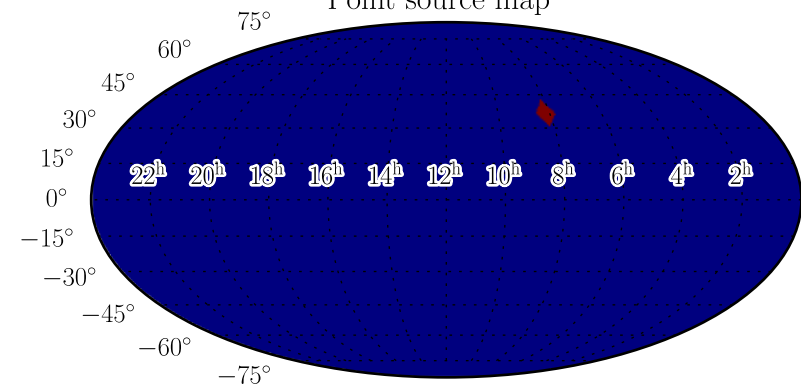
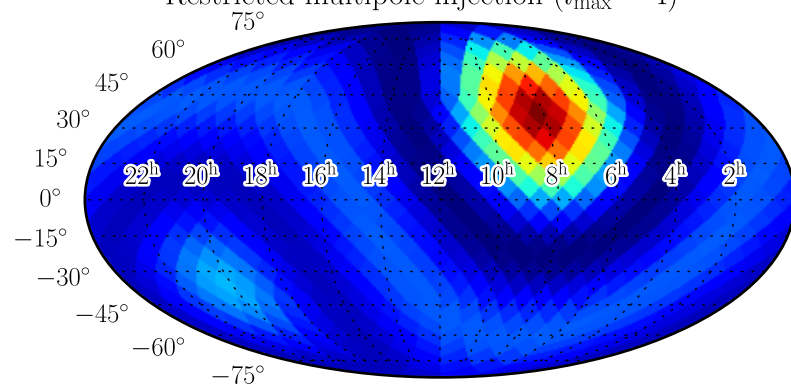
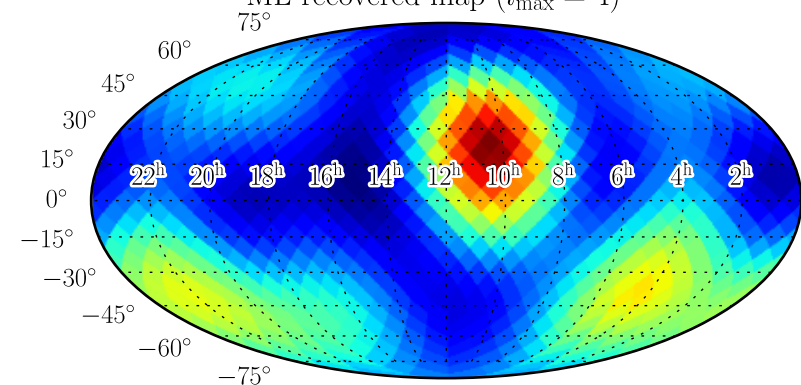
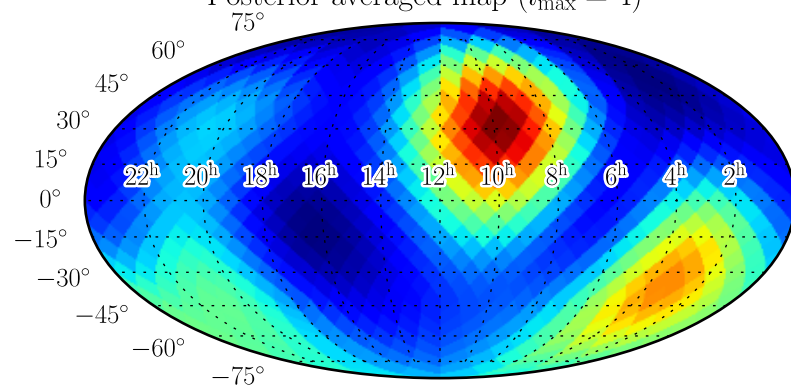


Point source map

Restricted multipole injection ( $l_{\text{max}} = 4$ )ML recovered map ( $l_{\text{max}} = 4$ )Posterior-averaged map ( $l_{\text{max}} = 4$ )

15 30 45 60 75 90

0.8 1.2 1.6 2.0 2.4 2.8 3.2 3.6

0.4 0.8 1.2 1.6 2.0 2.4 2.8 3.2

0.75 0.90 1.05 1.20 1.35 1.50 1.65