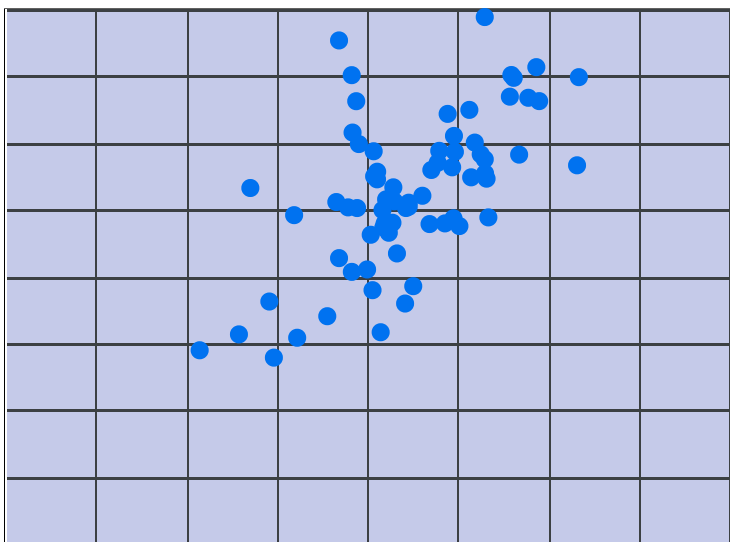
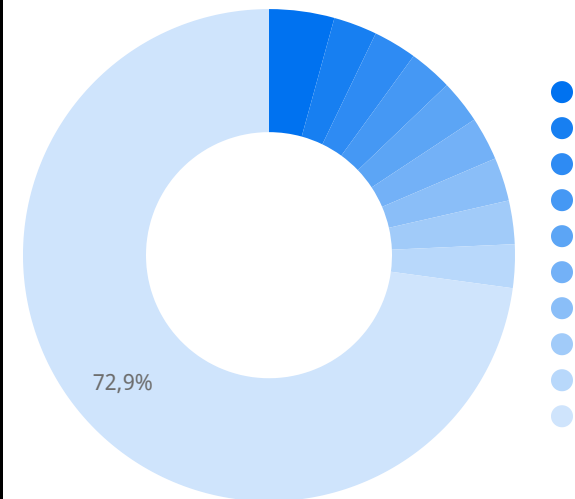
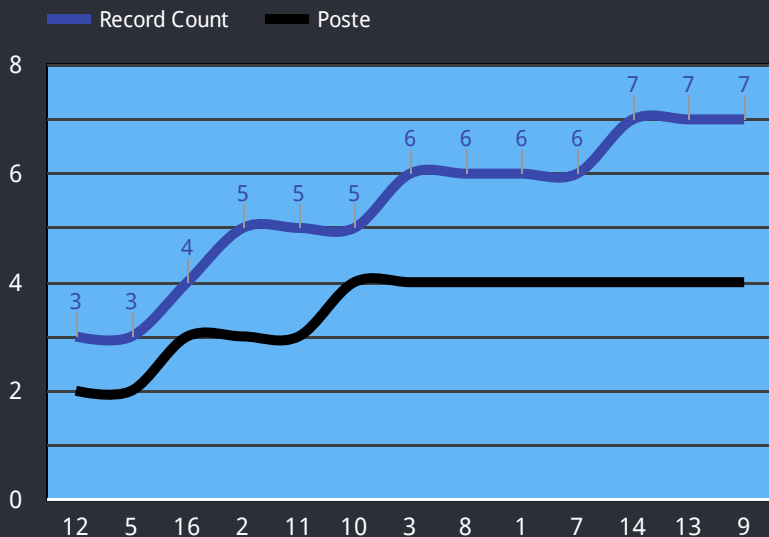


REPRESENTATION DONNEES DE SPORT



Syste...	Poste	HM...	HMLD...	variatio...	total HMLD
Syst 433	AIL	5 162,39	4 653,96	-396,77	26 397,77
Syst 433	MC	5 126,69	4 092,74	-209,14	25 241,53
Syst 433	DC	4 469,84	3 630,71	-37,58	21 524,83
Syst 343	DC	3 910	3 525	-759	20 213
Syst 343	MC	3 471	3 300	-119	18 380
Syst 433	ATT	2 791,43	2 102,4	-73,49	14 433,92
Syst 352	AIL	2 737,47	2 077,52	30,98	14 013,37
Syst 343	AIL	2 733	2 156	-404	13 121
Syst 352	DC	2 612,16	2 313,87	-385,56	13 830,11
Syst 343	ATT	1 567	1 338	-80	8 194
Syst 352	ATT	1 451,09	1 120,42	-134,27	7 453,42