

CREDIT CARD TRANSACTION REPORT

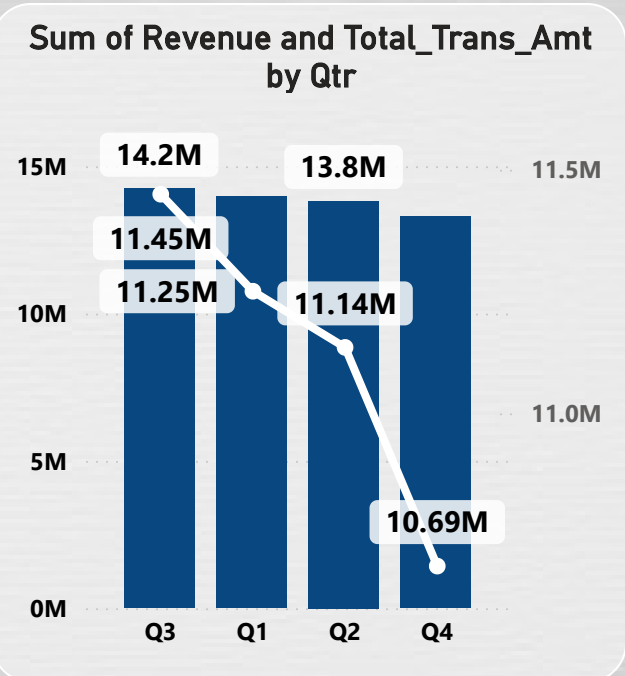
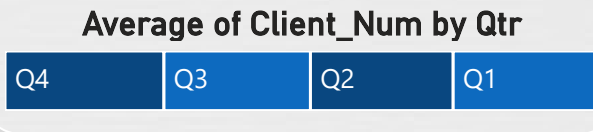
revenue
55.3M

Total Interest
7.8M

count of Tx
656K

Amount Tx Amount
44.5M

Card_Category	Sum of Revenue	Sum of Total_Trans_Amt	Sum of Interest_Earned
Blue	4,61,39,397.74	36957875	64,95,887.74
Silver	55,86,332.28	4586746	8,12,081.28
Gold	24,54,072.16	2024078	3,73,784.16
Platinum	11,35,608.05	953314	1,61,629.05
Total	5,53,15,410.23	44522013	78,43,382.23



By Week

All

F

M

Silver

Blue

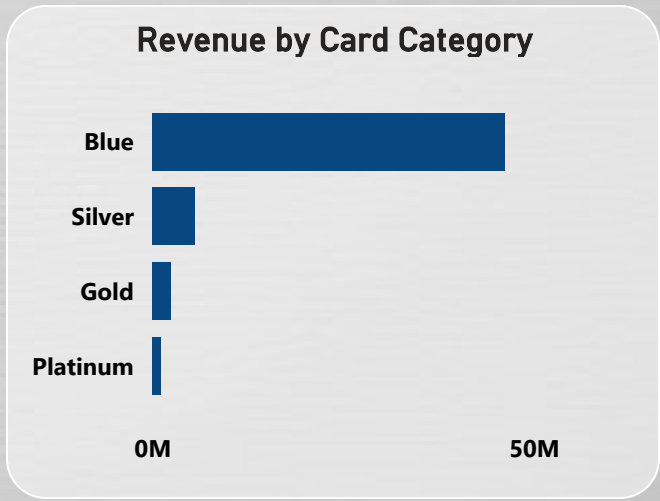
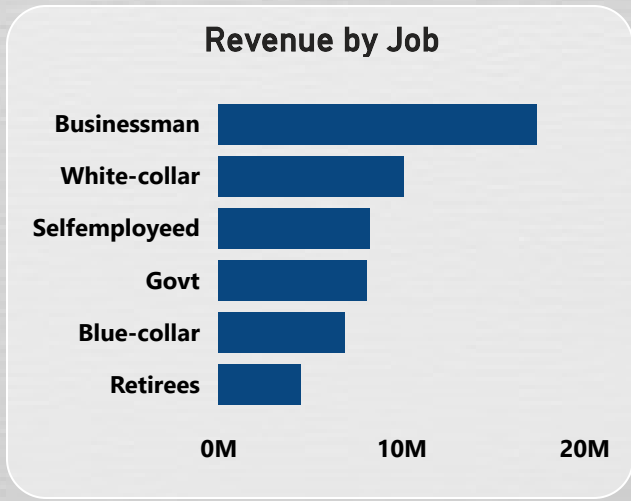
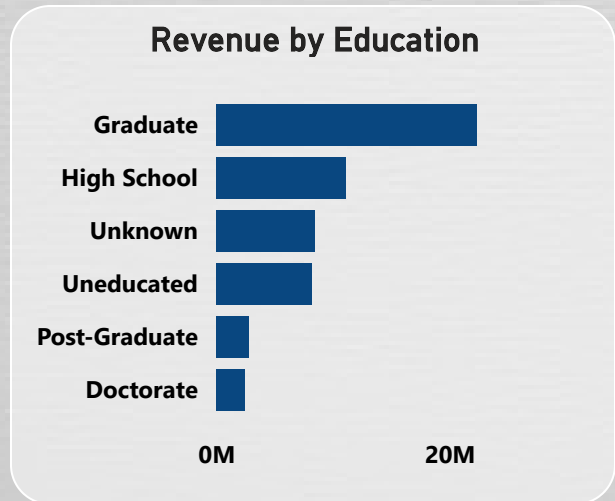
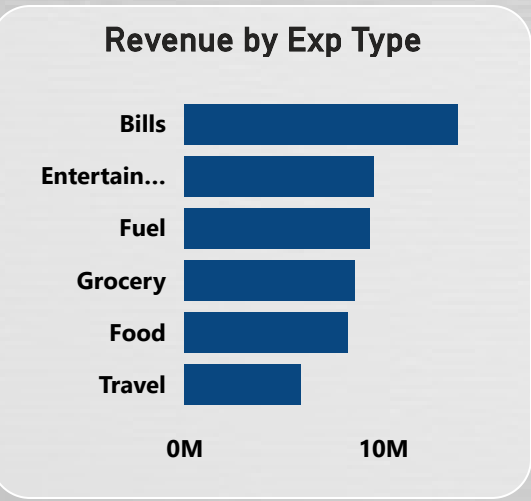
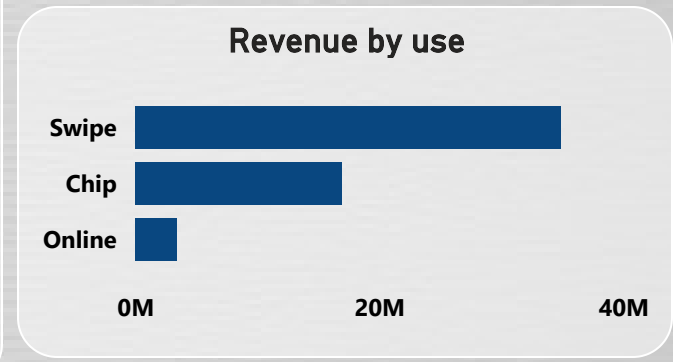
Gold

Platinum

Low

Med

High



CREDIT CARD CUSTOMER REPORT

revenue

55.3M

Total Interest

7.8M

Income

576M

customer satisfaction

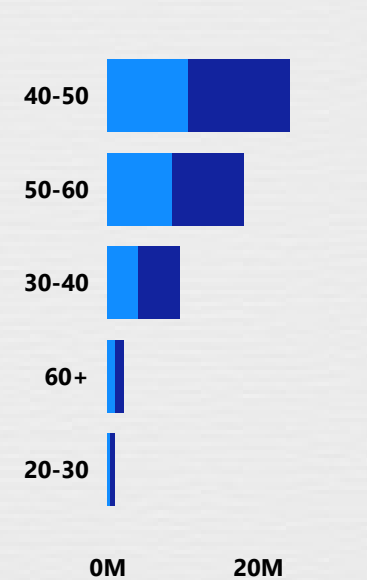
3.2

Customer_Job	Sum of Revenue	Sum of Interest_Earned	Sum of Income
Blue-collar	69,04,278.57	9,52,800.57	72262158
Businessman	1,73,87,832.31	25,39,390.31	186959919
Govt	81,11,701.37	11,60,016.37	88773989
Retirees	45,35,184.24	6,30,359.24	48675030
Selfemployed	82,61,757.81	11,19,741.81	75313288
White-collar	1,01,14,655.92	14,41,072.92	102020055
Total	5,53,15,410.23	78,43,382.23	575914439

Average of Client_Num by Qtr

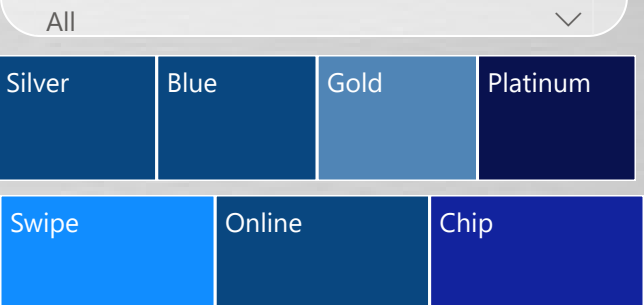


Revenue by Age Group

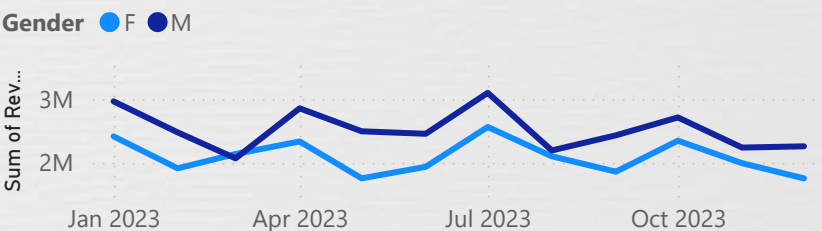


Linganagouda Patil

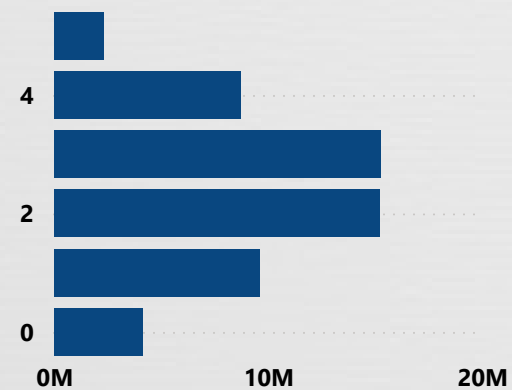
By Week



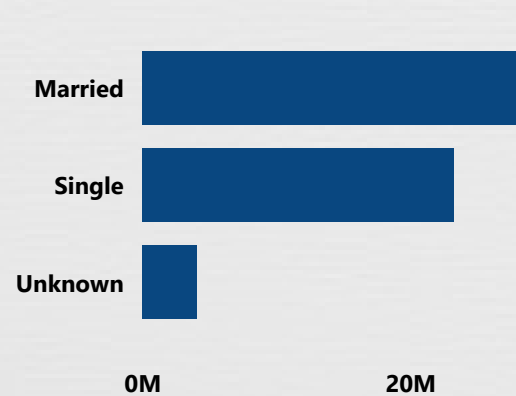
Sum of Revenue by Year, Quarter, Month and Gender



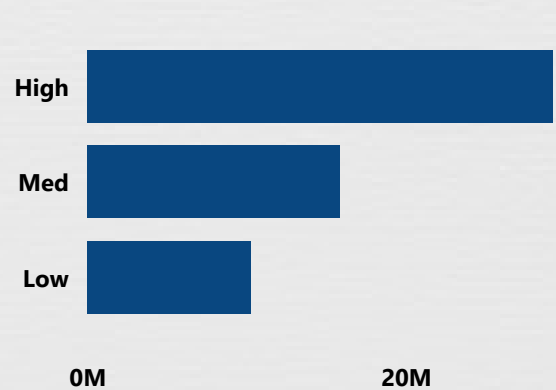
Revenue by Dependency count



Revenue by Material Status



Revenue by Income Group



Top 5 States By Gender

