

USER MANUAL

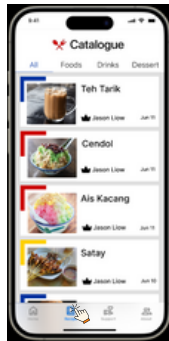
A step-by-step user guide to getting started
on the Rasa Malaysia mobile app

1. How to view recipe posts

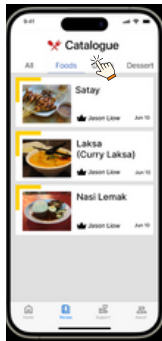
1) This is the home page (scroll down for more detail)



2) Navigate to catalogue page when click the "recipe" button



3) User can search recipe by categories



4) Food detail will show



5) Back button : navigate back to Catalogue page



2. How to view recipe by difference categories

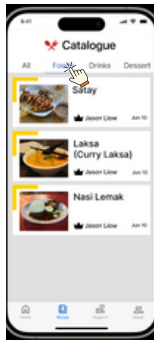
1) This is the home page (scroll down for more detail)



2) Click the "recipe" button to navigate to food Catalogue



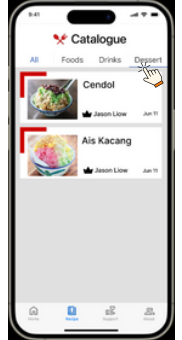
3) Click the "Foods"



4) Click the "Drink"



5) Click the "Dessert"



6) Click "cendol"



7) "Cendol" detail are show as below



3. How to proceed donation

1) Click the "Support" button and navigate to donation page



2) Setting the frequency and amount to donation



3) Click donate button to proceed



4) Successful donation, click "Back To Home"



4. How to view author and contact them

1) Click the "About" button and navigate to About Us page



2) Scroll to view the team



3) Contact us with the email

