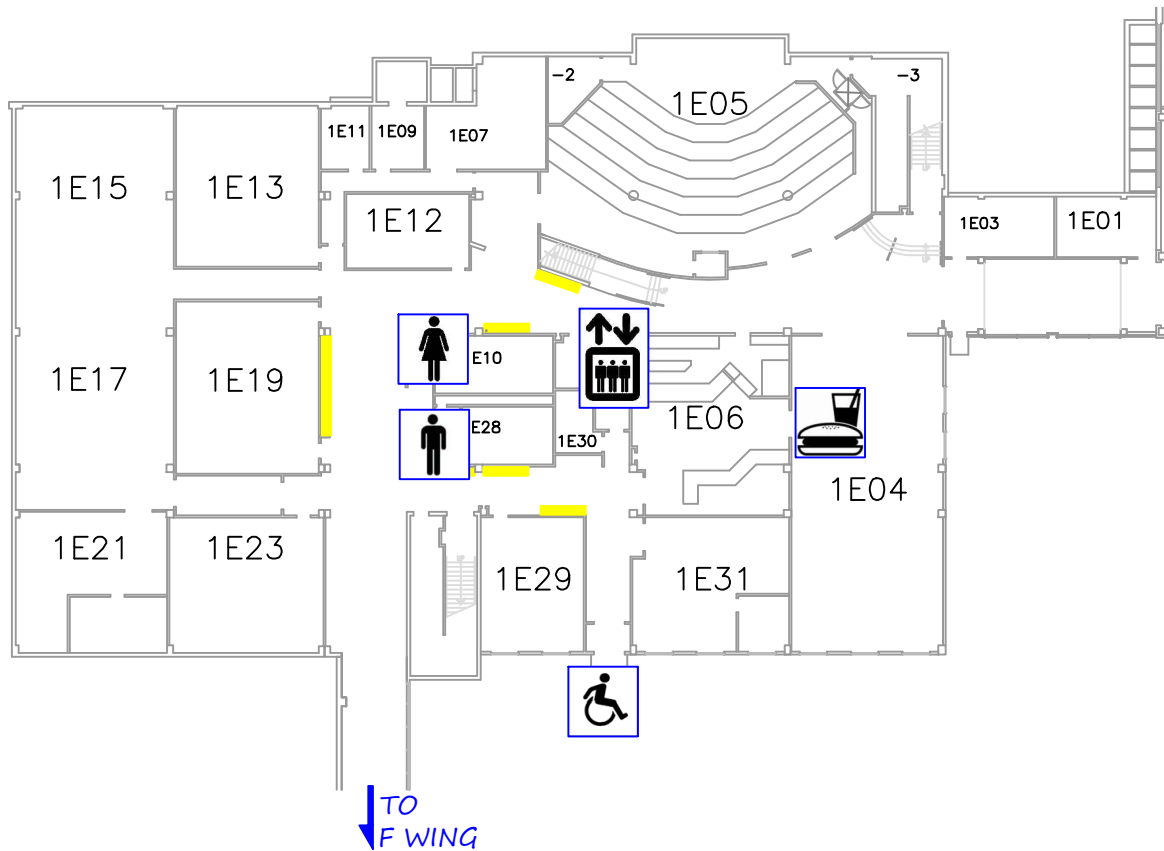

















E WING LEVEL 1



-  AUTOMATIC DOOR
-  ELEVATOR
-  MALE WASHROOM
-  FEMALE WASHROOM
-  BARRIER-FREE WASHROOM
-  ATTENDANT SUPPORTED WASHROOM
-  SECURITY
-  FOOD SERVICES
-  PAY PHONE
-  EMERGENCY PHONE
-  TTY PHONE
-  DOOR NUMBER
-  SPECIAL NEEDS EMERGENCY EVACUATION ZONE
-  AUTOMATED EXTERNAL DEFIBRILLATOR
-  LOCKERS

E WING
LEVEL 1

