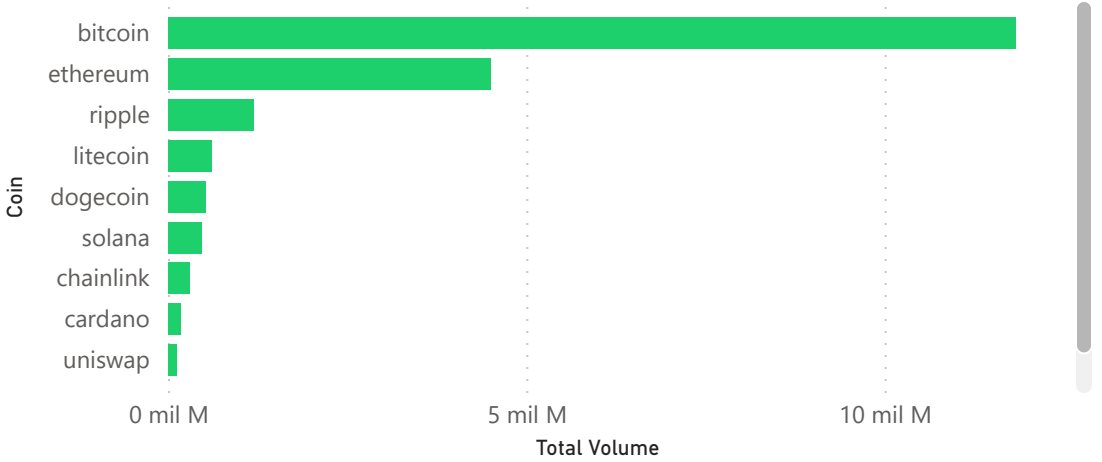


FINANCIAL ANALYSIS OF CRYPTOCURRENCIES

Total Volume per Coin



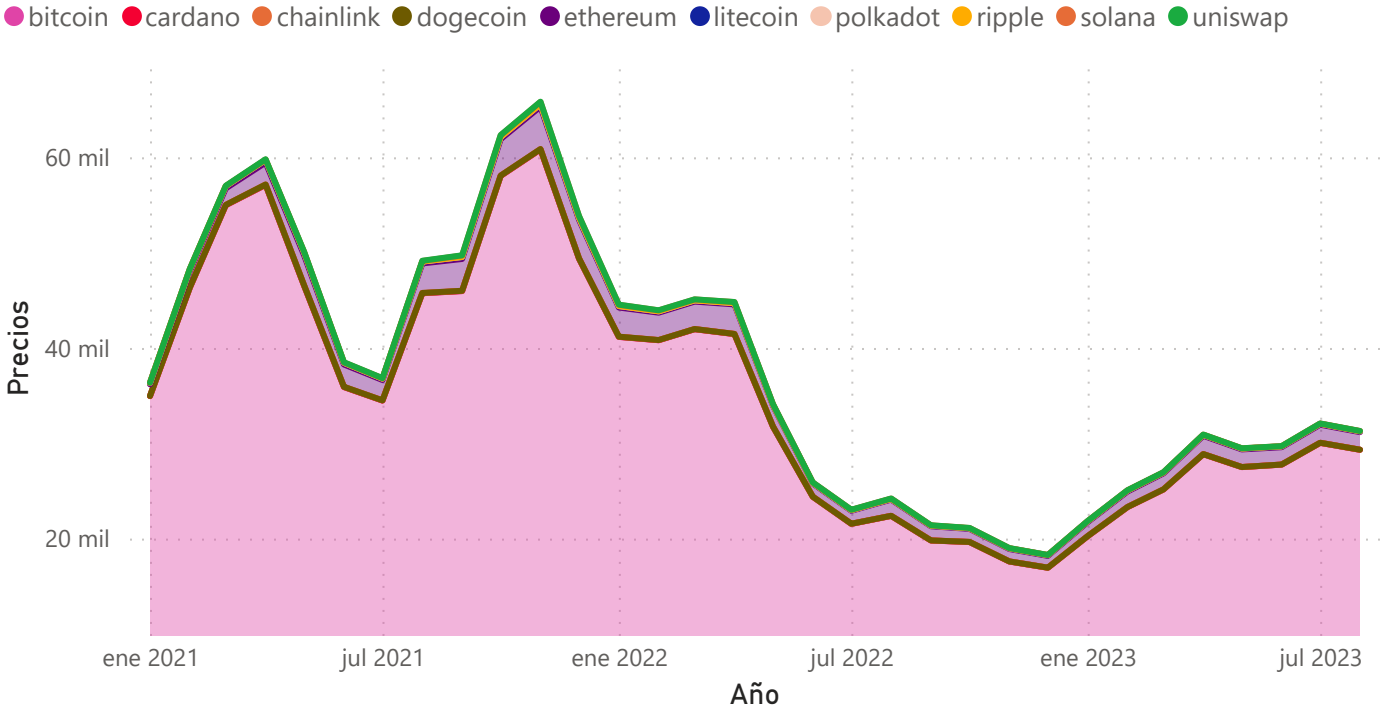
Coin

Todas

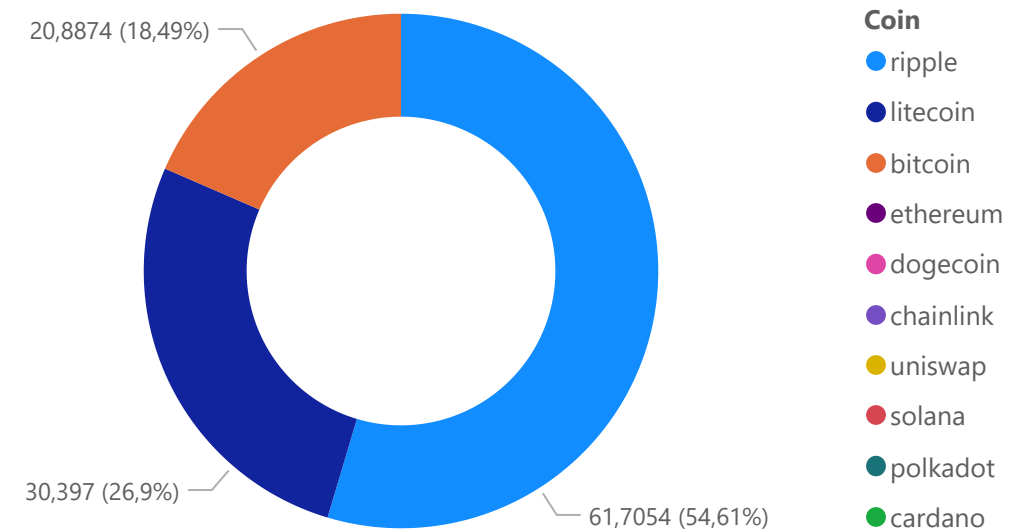
Market cap of the coins

Coin	market_cap
bitcoin	567954616232
ethereum	219495626810
ripple	32076031494
dogecoin	9990329857
cardano	9862024376
solana	9692981564
polkadot	6079168173
litecoin	5828264177
uniswap	4436863167
chainlink	3771897271
Total	869187803121

Coin Movement



Annual Coin Change



KEY PERFORMANCE INDICATORS

ROI UNISWAP

23,66 %

(+18.31 %)

ROI SOLANA

1237,78 %

(+6088.89 %)

ROI BITCOIN

-8,80 %

(-144.01 %)

ROI DOGECOIN

598,02 %

(+2890.09 %)

ROI CHAINLINK

-40,43 %

(-302.13 %)

ROI RIPPLE

182,43 %

(+812.16 %)

ROI LITECOIN

-40,63 %

(-303.16 %)

ROI ETHEREUM

135,19 %

(+575.94 %)

ROI POLKADOT

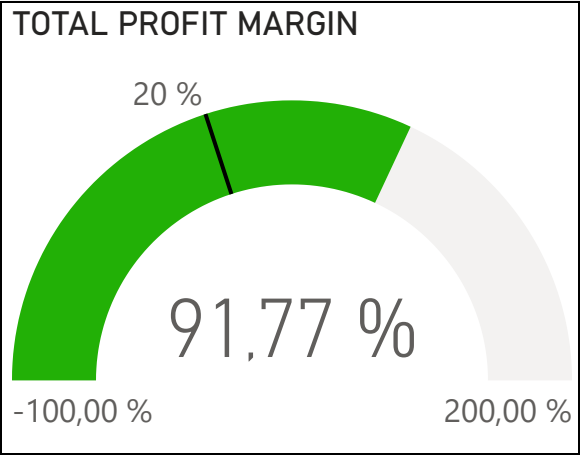
-46,20 %

(-331.02 %)

ROI CARDANO

61,80 %

(+208.99 %)



BREAK EVEN POINT	
bitcoin	29.197,00
Price	
ethereum	1.827,18
Price	
litecoin	79,28
Price	
solana	23,89
Price	
chainlink	

Coin

Todas