
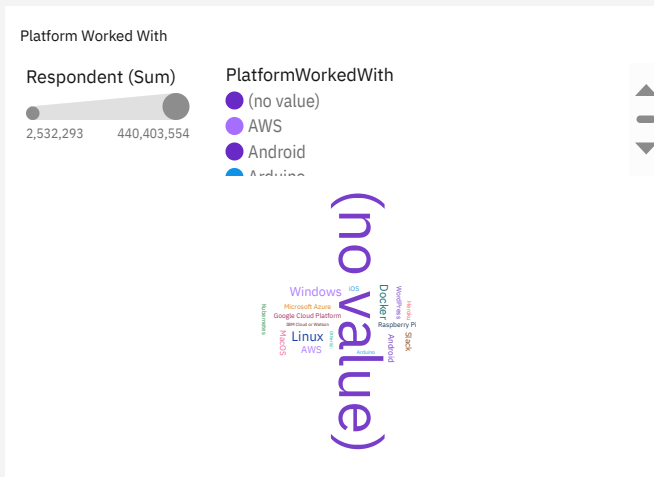
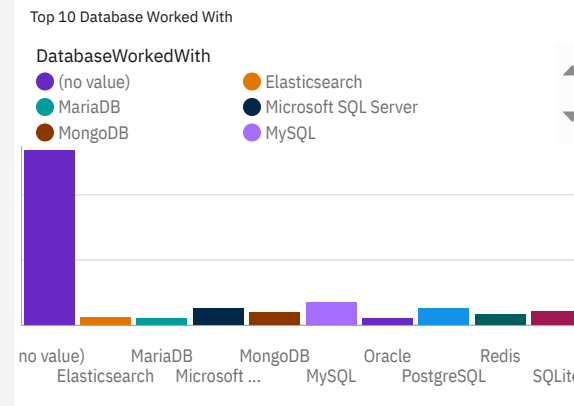
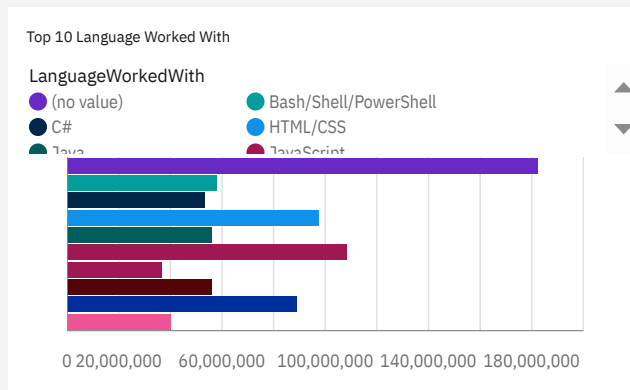
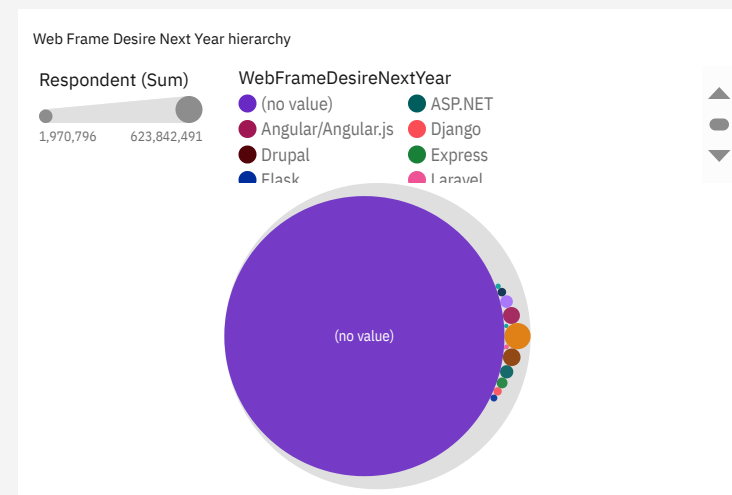
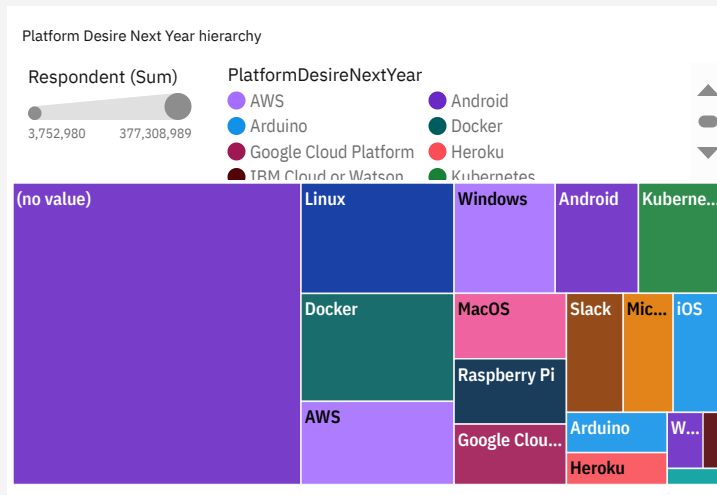
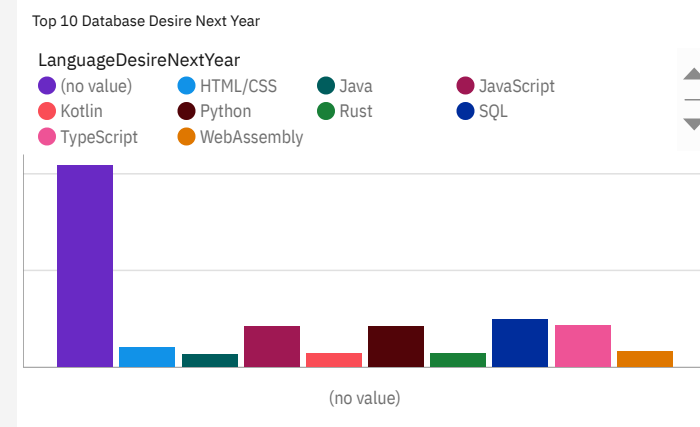
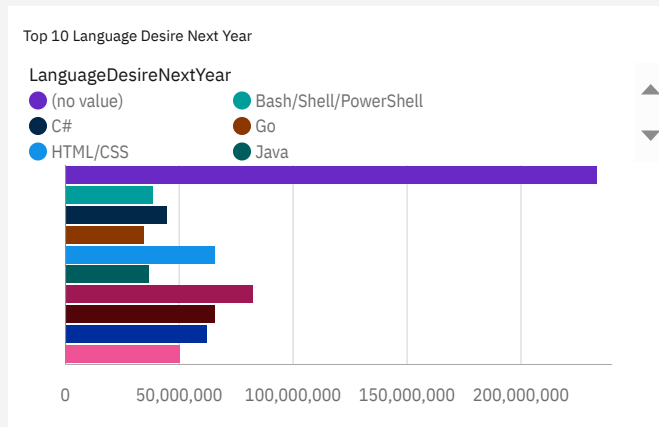


Current Technology Usage



Future Technology Trend

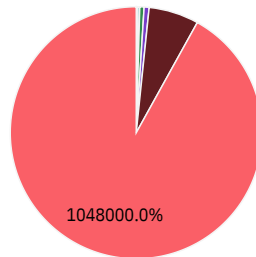


Demographics

Respondent by Gender

Gender

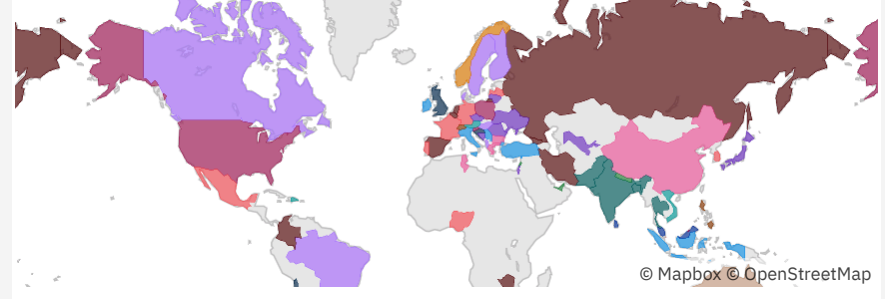
- Woman;Man;Non-binary, genderq...
- Woman;Non-binary, genderqueer,...
- Non-binary, genderqueer, or gend...
- Woman;Man
- Man;Non-binary, genderqueer, or ...
- (no value)
- Man



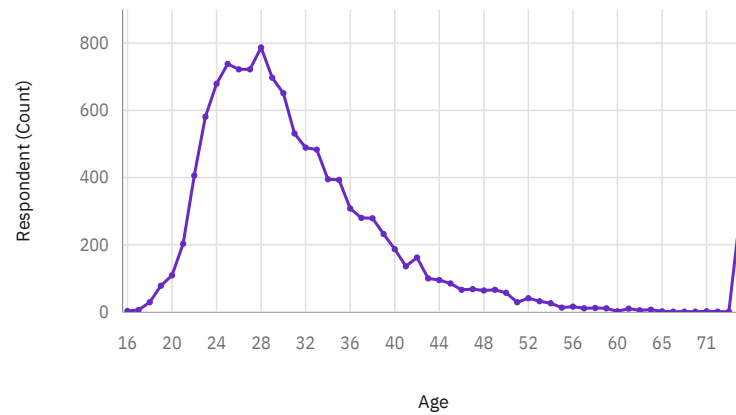
Respondent for Country regions

Respondent

- 16
- 17
- 19
- 24
- 49
- 50
- 53
- 57
- 62
- 67
- 68
- 86
- 87
- 92
- 109
- 111
- 114
- 117
- 118
- 119
- 140
- 144
- 163
- 174
- 176
- 188
- 201
- 211
- 213
- 217
- 219
- 224
- 241
- 246
- 254
- 259
- 269
- 270
- 280
- 285
- 290
- 292
- 293
- 294
- 295
- 296
- 297
- 298
- 299



Respondent by Age



Respondent by Gender colored by Education Level

EdLevel

- (no value)
- Bachelor's degree (BA, BS, B.Eng....
- Master's degree (MA, MS, M.Eng.,...
- Primary/elementary school
- Associate degree
- I never completed any formal edu...
- Other doctoral degree (Ph.D, Ed.D...
- Professional degree (JD, MD, etc.)

