

Data visualisation

Gender inequality (1)





- different sources, 1 country

	At-risk poverty rate	Unemployment rate
Female	XX%	XZ%
Male	XY%	YY%

Gender inequality (2)





- different countries

Unemployment rate between countries (at least 2 countries)

				
Female	a%	b%	c%	d%
Male	e%	f%	g%	h%

Gender inequality (3)

Crossing sources and countries

Measure	Sex				
At-risk poverty rate	Female	a%	b%	c%	d%
At-risk poverty rate	Male	e%	f%	g%	h%
Unemployment rate	Female	i%	j%	k%	l%
Unemployment rate	Male	m%	n%	o%	p%

Enjoy data visualisation! 👍