

## Hotel Historical Data Analysis

Date

All

Average Adr

\$104.44

Total nights

367.94K

Average Discount

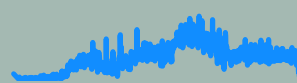
25.80%

Car Spaces

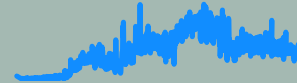
8.69K



totalnights



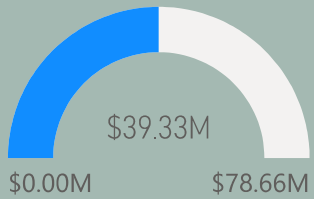
Sum of D...



car\_parki...



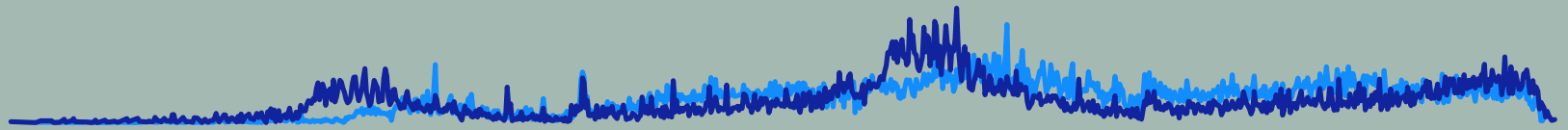
Revenue



Revenue by reservation\_status\_date and hotel

hotel ● City Hotel ● Resort Hotel

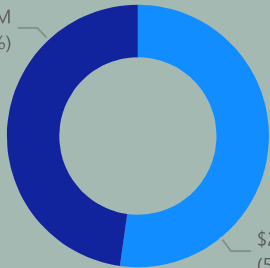
Sum of revenue



reservation\_status\_date

Revenue by hotel

\$18.81M  
(47.82%)



hotel

● City Hotel

● Resort Hotel

\$20.52M  
(52.18%)

Deposit type

All

Country

All

Hotel

All

Year	Sum of revenue	Sum of required_car_parking_spaces	Parking %
2014	\$2,760.80	0.00	0.00%
City Hotel	\$2,761.00	0.00	0.00%
Resort Hotel	(\$0.20)	0.00	0.00%
2018	\$49,56,434.51	1,283.00	2.49%
City Hotel	\$17,67,919.61	185.00	0.95%
Resort Hotel	\$31,88,514.90	1,098.00	3.43%
2019	\$2,09,72,399.51	5,161.00	2.50%
City Hotel	\$1,12,71,150.23	1,384.00	1.29%
Resort Hotel	\$97,01,249.28	3,777.00	3.80%
2020	\$1,34,00,584.53	2,248.00	2.05%
Total	\$3,93,32,179.35	8,692.00	2.36%