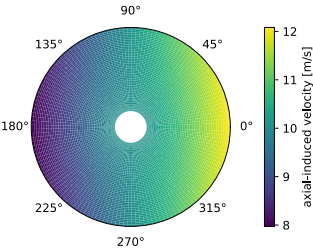
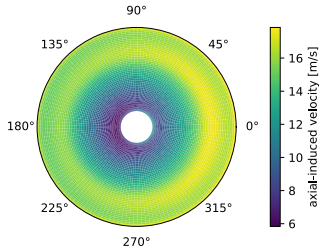


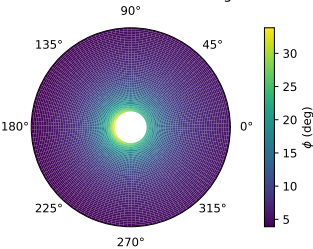
Pitt-Peters axial-induced inflow



BEM axial-induced inflow



Pitt-Peters sectional inflow angle



BEM sectional inflow angle

