
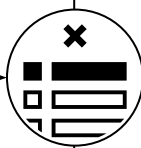


1150 consecutive female invasive breast cancer patients



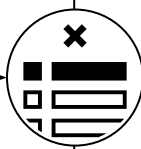
14 incomplete pathology data
39 incomplete medical or treatment histories
708 without NACT
15 without pathologic evaluation of response to NACT
15 in situ carcinoma only following NACT

359 patients for further processing



60 T1-NFS not available
2 Sagittal MRI
9 Software failure to pre-process images

288 patients for further processing



2 incomplete file and folder naming

286 patients included in our study