



Hotel  
All

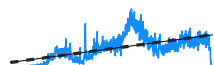
Country  
All

\$29.12M

Revenue

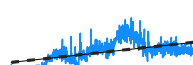
\$104.47

Average of adr



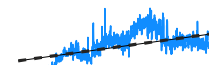
367.78K

Total Nights



25.81%

Average of Discount



8.69K

Parking Spaces



## Revenue by Reservation Date and Hotel

Hotel ● City Hotel ● Resort Hotel

\$100K

Revenue

\$50K

\$0K

Jul 2018

Jan 2019

Jul 2019

Jan 2020

Jul 2020

Reservation Date

Year	Revenue	Parking Spaces Used	Parking Percentage
2019	\$15,497,129.45	5,161.00	2.50%
Resort Hotel	\$7,252,625.59	3,777.00	3.80%
City Hotel	\$8,244,503.87	1,384.00	1.29%
2020	\$9,896,131.05	2,248.00	2.05%
Resort Hotel	\$4,433,890.52	1,716.00	3.51%
City Hotel	\$5,462,240.54	532.00	0.88%
2018	\$3,725,019.55	1,283.00	2.49%
Resort Hotel	\$2,386,342.79	1,098.00	3.43%
City Hotel	\$1,338,676.75	185.00	0.95%
Total	\$29,118,280.06	8,692.00	2.36%

## Revenue by hotel

