

Top 10 Games according to Global Sales (in millions)

	Name	Global_Sales ▾
1.	Wii Sports	82.53
2.	Grand Theft Auto V	56.57
3.	Super Mario Bros.	45.31
4.	Tetris	35.84
5.	Mario Kart Wii	35.52
6.	Wii Sports Resort	32.77
7.	Pokemon Red/Pokemon Blue	31.37
8.	Call of Duty: Black Ops	30.82
9.	Call of Duty: Modern Warfare 3	30.59
10.	New Super Mario Bros.	29.8

1 - 10 / 11563 < >

Top 10 Developers according to Global Sales (in millions)

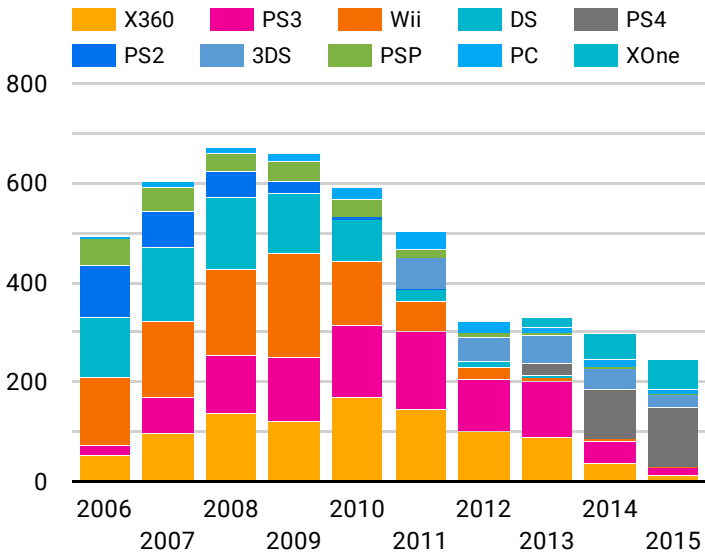
	Developer	Global_Sales ▾
1.	Nintendo	531.71
2.	EA Sports	175.38
3.	EA Canada	142.32
4.	Ubisoft	132.54
5.	Rockstar North	119.47
6.	Capcom	115.71
7.	Ubisoft Montreal	108.31
8.	Treyarch	103.16
9.	EA Tiburon	96.12
10.	Traveller's Tales	79.22

1 - 10 / 1696 < >

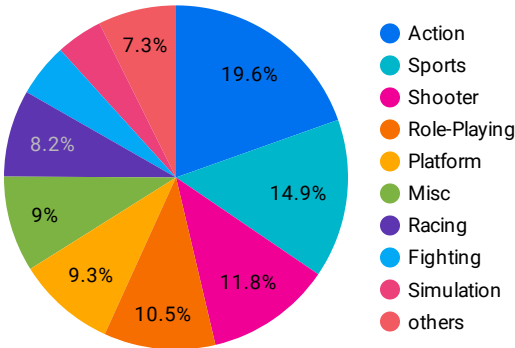
Top 10 Publishers according to Global Sales (in millions)

	Publisher	Global_Sales ▾
1.	Nintendo	1,788.81
2.	Electronic Arts	1,116.96
3.	Activision	731.16
4.	Sony Computer Ente...	606.48
5.	Ubisoft	471.61
6.	Take-Two Interactive	403.82
7.	THQ	338.44
8.	Konami Digital Enter...	282.39
9.	Sega	270.35
10.	Namco Bandai Gam...	254.62

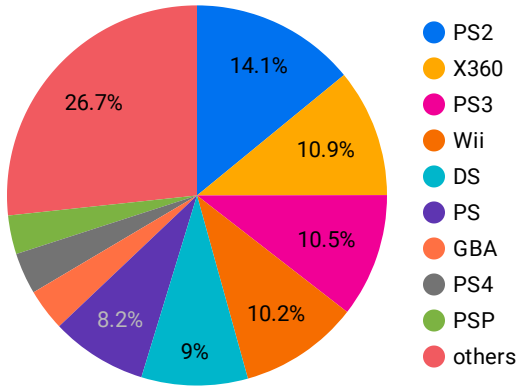
1 - 10 / 582 < >



Yearly global sales (in millions), grouped by platforms, between years 2006-2015.



Distribution of genres of the games in the data set.



Distribution of platforms where the games are played.