

Project Name: E-Waste Management System

Name: Laevi Jerisha

Emp ID :11999

HOME PAGE



Our Services

Welcome to our E-Waste Management System, dedicated to promoting responsible disposal and recycling of electronic waste. We offer comprehensive services to make e-waste disposal easy and environmentally friendly.

Doorstep Collection

Conveniently schedule a doorstep pickup for your electronic waste items.

Recycling Process

Our advanced recycling process ensures that e-waste is properly recycled and disposed of in an eco-friendly manner.

Centers Near You

Find our authorized e-waste recycling centers located near you for drop-off and disposal.

Contact Us

No 28, Kamaraj street, Virudhunagar-625001

+91 6381786925

info@ewastemanagement.com

SIGN-UP Page for User Registration

Signup

[Already Have an account? Login!](#)

Email Validation

Signup

*****

Please include an '@' in the email address. 'laevi' is missing an '@'.

Submit

[Already Have an account? Login!](#)

Phone Number and Password Validation

Signup

Laevi

638178

Invalid phone number, must be 10 digits

kanyakumari

laevi@gmail.com

..

Password must be more than 4 charcters

..

Submit

[Already Have an account? Login!](#)

Validation for Confirm Password

Signup

Confirm password and password should be same

Submit

[Already Have an account? Login!](#)

User Registered Successfully

localhost:3000 says

User Registered successfully

OK

Laevi

6381786926

kanyakumari

laevi@gmail.com

....

....

Submit

[Already Have an account? Login!](#)

User Details successfully stored in Database

Result Grid							
	Filter Rows:			Edit:		Export/Import:	Wrap Cell Cor
	UserId	UserName	PhoneNumber	Location	Email	Password	Cpassword
▶	1	Nithya	98546321	Villupuram	nithya@gmail.com	1234	1234
	3	string	string	string	string	string	string
	5	Laevi	9876542310	kanyakumari	laevi@gmail.com	1234	1234
	6	Priya	9876543210	kanyakumari	priya@gmail.com	priya123	priya123
	7	Laevi	6381786926	kanyakumari	laevi@gmail.com	1234	1234
•	NULL	NULL	NULL	NULL	NULL	NULL	NULL


LOGIN PAGE FOR USER/ADMIN/CENTER

Login

Don't have an account? [Signup](#)

Password Validation

Login

 Please fill in this field.

[Don't have an account? Signup](#)

User Login

localhost:3000 says

User Login successfully

OK

Login

Login

Don't have an account? [Signup](#)

Once User login User will redirect to user dashboard

E-Waste Management

Collecting E-Waste

We collect e-waste from your location

Processing of E-Waste

We process e-waste to extract valuable materials

Repairing of E-Waste

We repair usable e-waste for reuse

Recycling of E-Waste

We recycle e-waste using environmentally friendly methods

Center Login Successfully



localhost:3000 says

Center Login successfully

OK



Login

Login

Don't have an account? [Signup](#)

Once Center Login Center Will Redirect to the Center Dashboard

List of Your Request

<div>Request ID: 1</div> <div></div> <div>Item Name: Computer Item Location: thanjavur Item Condition: damaged Request Status: Approve</div> <div>Approve Reject</div>	<div>Request ID: 2</div> <div></div> <div>Item Name: arduino Item Location: madurai Item Condition: pins damaged Request Status: Rejected</div> <div>Approve Reject</div>
---	---

Admin Login

localhost:3000 says

Admin Login Sucessfully

[OK](#)

Login

[Login](#)[Don't have an account? Signup](#)

Once Admin Login admin will redirect to admin dashboard

In **manage Center page** admin have access to add centre by clicking add button

List of Centers

[Add +](#)

Center ID	Name	Email	Contact Number	Location	Actions
-----------	------	-------	----------------	----------	---------

Center Can Add Center by clicking Add button

Validation for Adding Center

Add Center

Center Name is required!

Email is required!

Phone number is required

Location is required!

Password is required!

Email Validation

Add Center

Madurai Center

madrai



Please include an '@' in the email address. 'madrai' is missing an '@'.

Location

Password

Submit

Phone Number and Password Validation

Add Center

Madurai Center

madurai@center.com

98546

Invalid phone number, must be 10 digits

Madurai

Password

Password is required!

Submit

Center is Added Successfully

Submit Request

Item Name

Tv

Item Image

Choose File damaged Tv.jpg

Quantity

1

Item Condition

Display problem

Item Location

Madurai

Submit Request

Request Successfully Added

localhost:3000 says

Your Request is successfully sent to the center for further process

OK

Submit Request

Item Name

Tv

Item Image

Choose File damaged Tv.jpg

Quantity

1

Item Condition

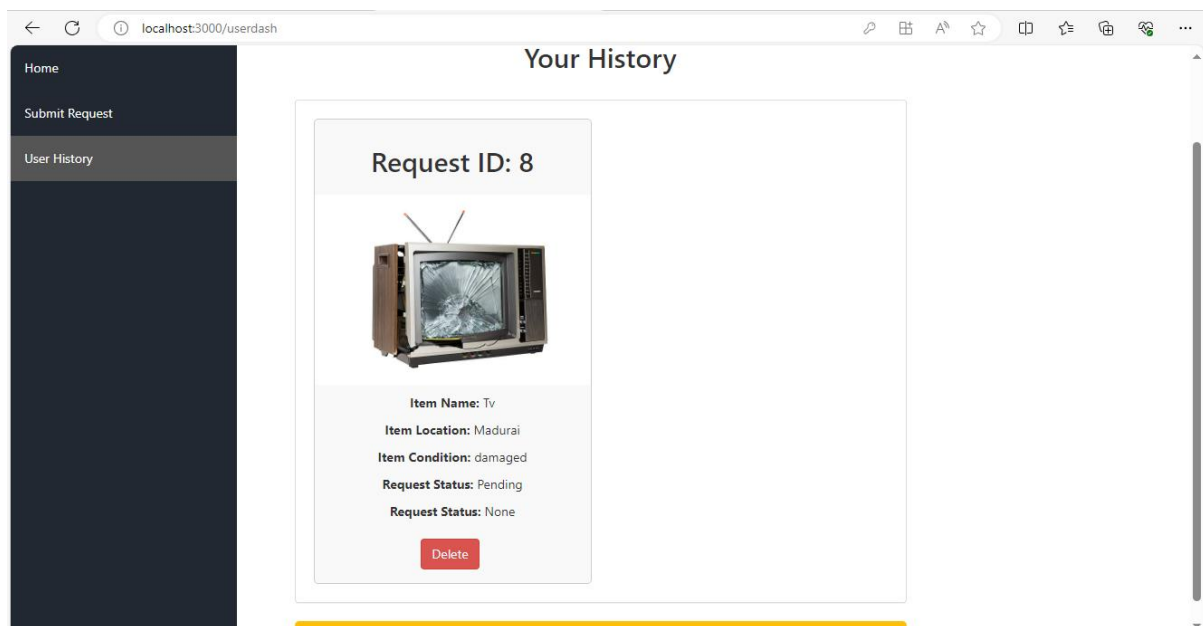
Display problem

Item Location

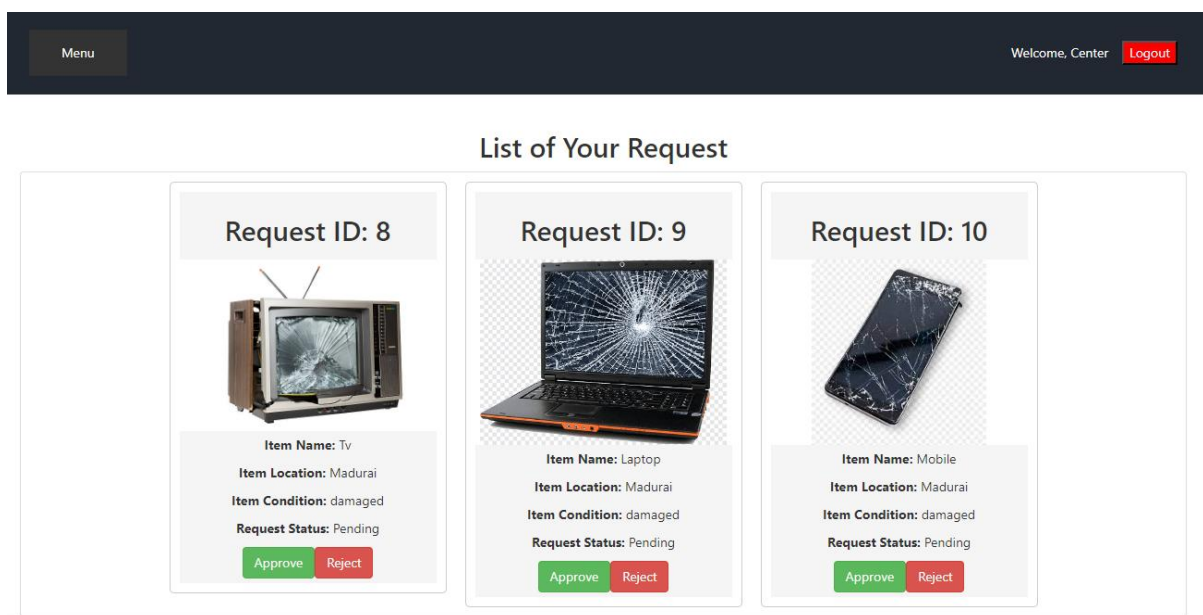
Madurai

Submit Request

The user's "User History" will automatically update with the request status of **"Pending"** once it has been submitted.




In the Center Dashboard The request will be sent as **pending**, and they can **accept or reject** it.



These images demonstrate that the center **approved Requests 8 and 10**, while **Rejecting Request 9**.

List of Your Request


Request ID: 8



Item Name: Tv
Item Location: Madurai
Item Condition: damaged
Request Status: Approve

ApproveReject


Request ID: 9



Item Name: Laptop
Item Location: Madurai
Item Condition: damaged
Request Status: Rejected

ApproveReject

Request ID: 10




Item Name: Mobile
Item Location: Madurai
Item Condition: damaged
Request Status: Approve

ApproveReject

Approved Items Only are visible on this page, and center have the ability to update the approved status as recycled or collected. It initially displays as "NONE."

List of your Approved Request


Request ID: 8



Item Name: Tv
Request Status: Approve
Approved Item Status: None

CollectedRecycle

Request ID: 10





Item Name: Mobile
Request Status: Approve
Approved Item Status: None

CollectedRecycle

Now Center Update Request 8 as a collected item, and Request 10 as recycled.

List of your Approved Request

<div>Request ID: 8</div> <div></div> <div>Item Name: Tv</div> <div>Request Status: Approve</div> <div>Approved Item Status: Collected</div> <div><div>Collected</div><div>Recycle</div></div>	<div>Request ID: 10</div> <div></div> <div>Item Name: Mobile</div> <div>Request Status: Approve</div> <div>Approved Item Status: Recycle</div> <div><div>Collected</div><div>Recycle</div></div>
--	--

User Can Track their Item Status in their Dashboard

The screenshot shows a web browser window with the address bar displaying 'localhost:3000/userdash'. The page has a dark sidebar on the left with 'Home' and 'Submit Request' buttons, and 'User History' is selected. The main content area is titled 'Your History' and contains a single request card. The card is titled 'Request ID: 8' and features an image of a broken television. Below the image, the following details are listed: 'Item Name: Tv', 'Item Location: Madurai', 'Item Condition: damaged', 'Request Status: Approve', and 'Request Status: Collected'. A red 'Delete' button is located at the bottom of the card.

All information will be updated in the database.

[illegible]