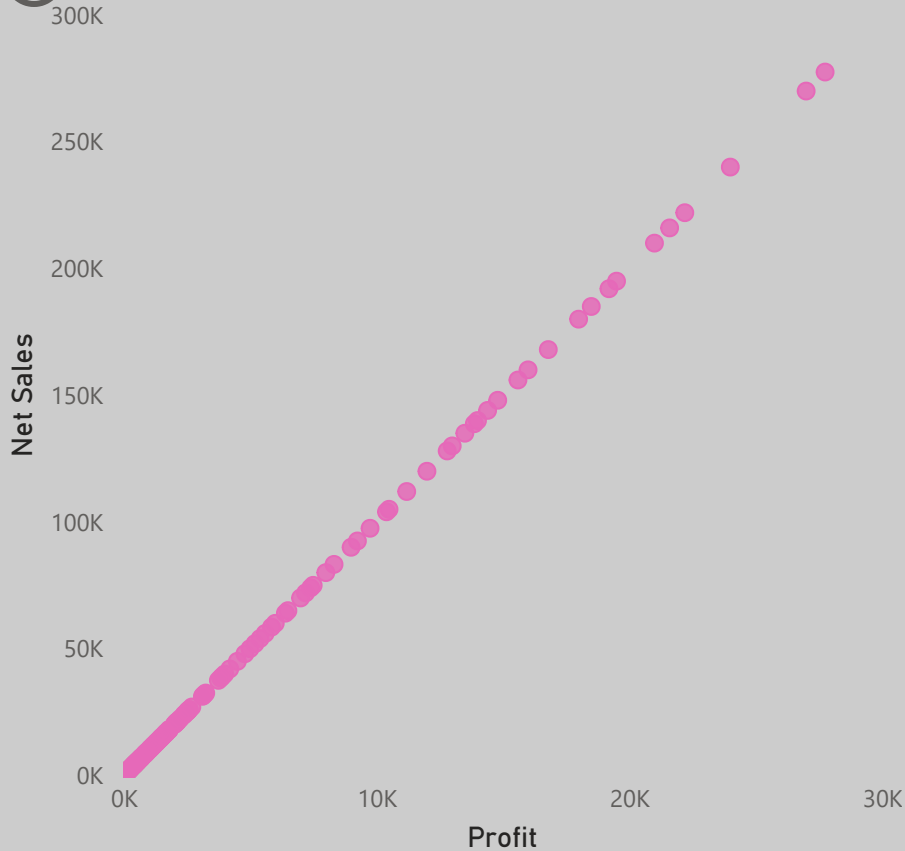




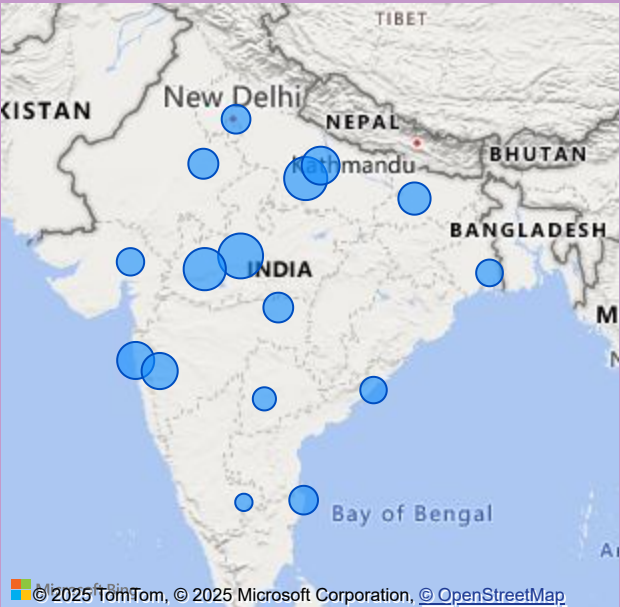
Profit Vs Net Sales



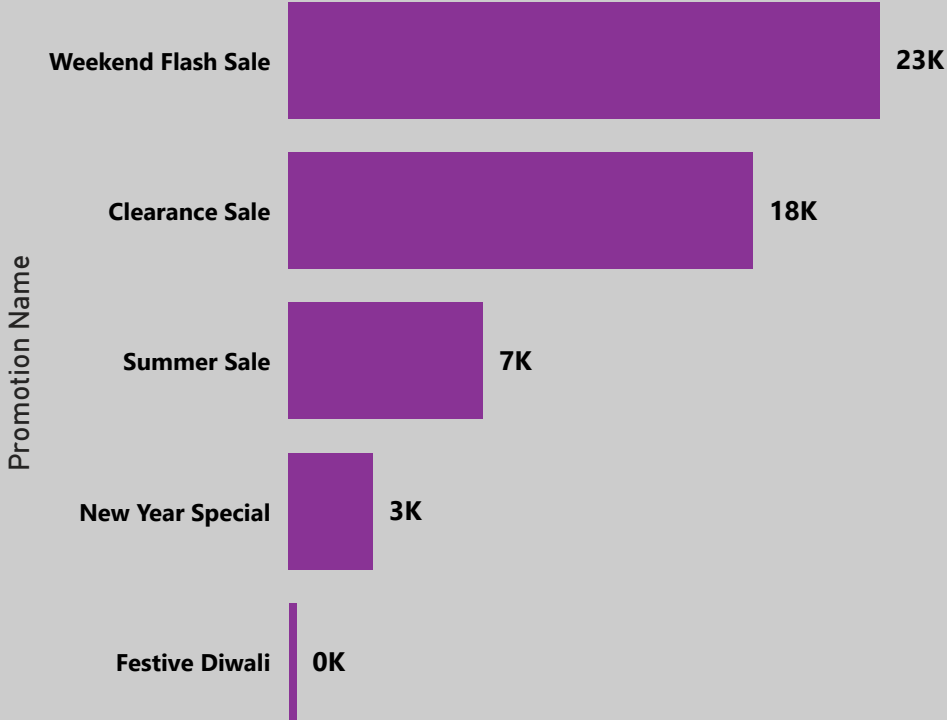
3510

Number of Orders

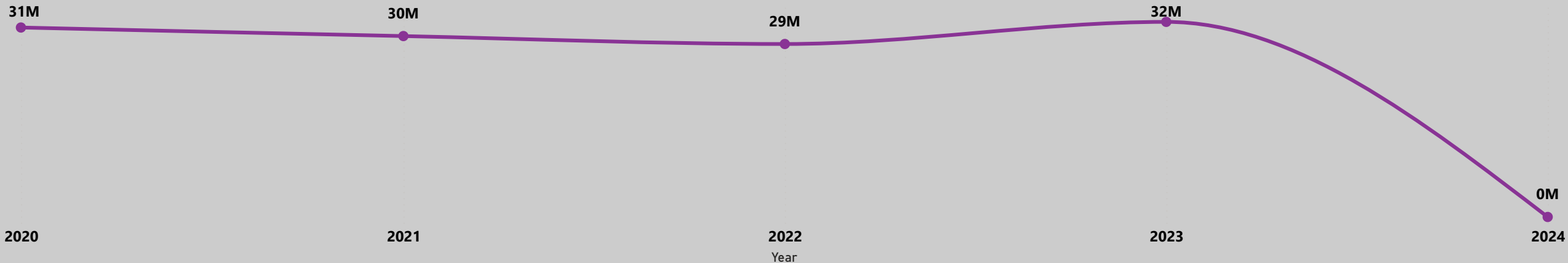
Net Sales by City



Average of Discount Value by Promotion Categories



Sales Trend By Period



Date Filter 1



01-01-2020



31-12-2024



Date Filter 2



01-01-2020

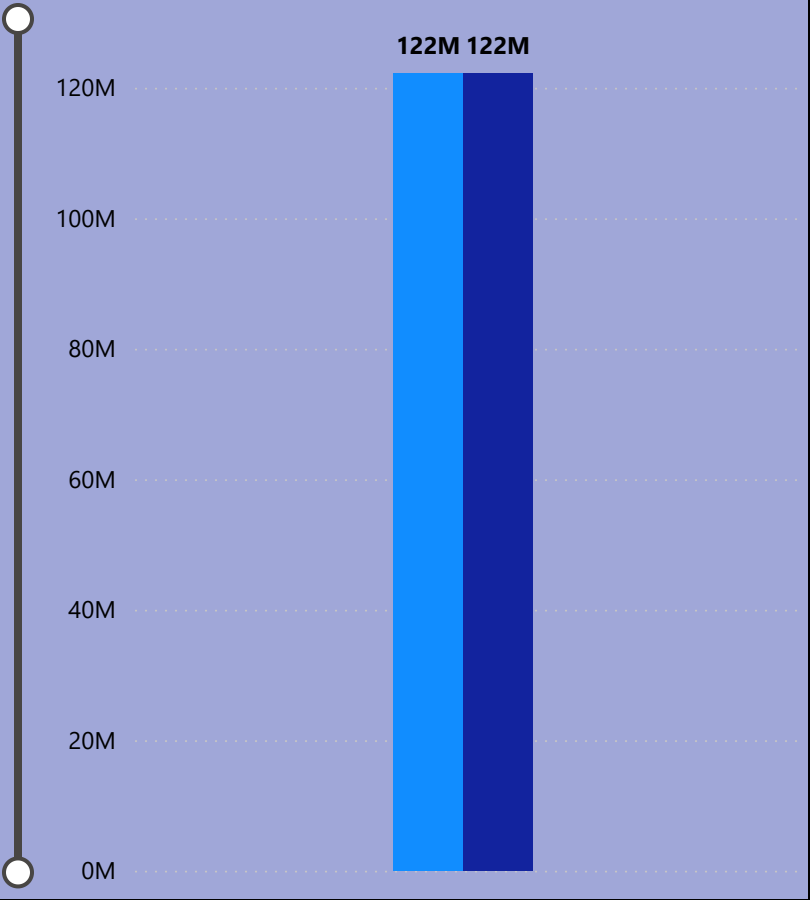


31-12-2024



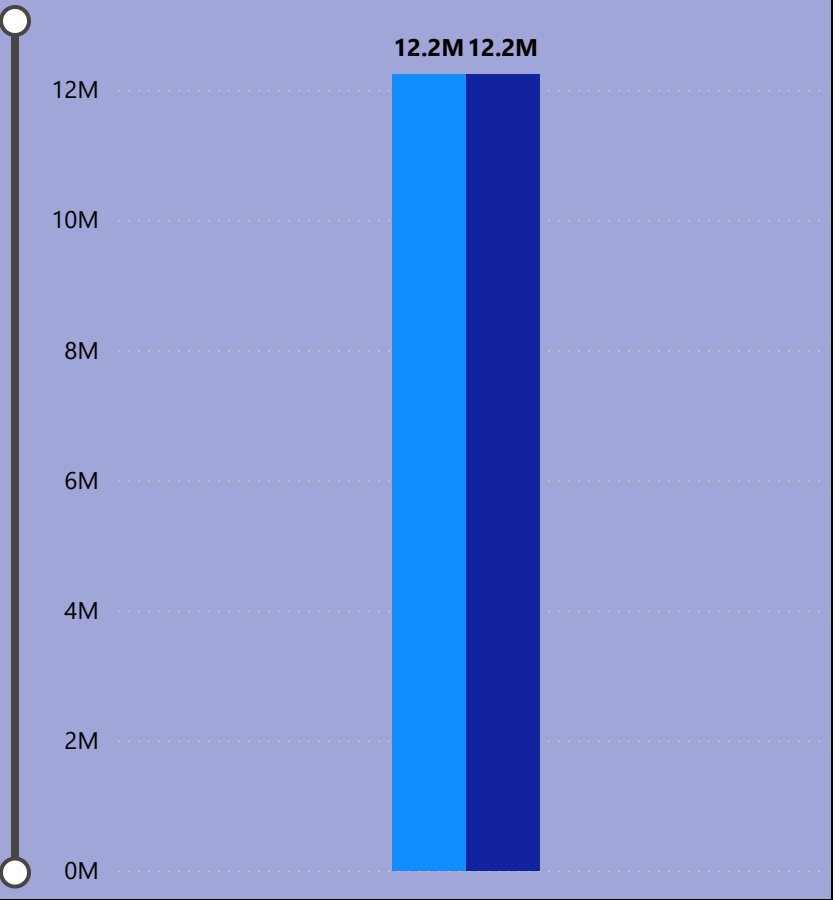
Total Sales

● Sales 1 ● Sales 2



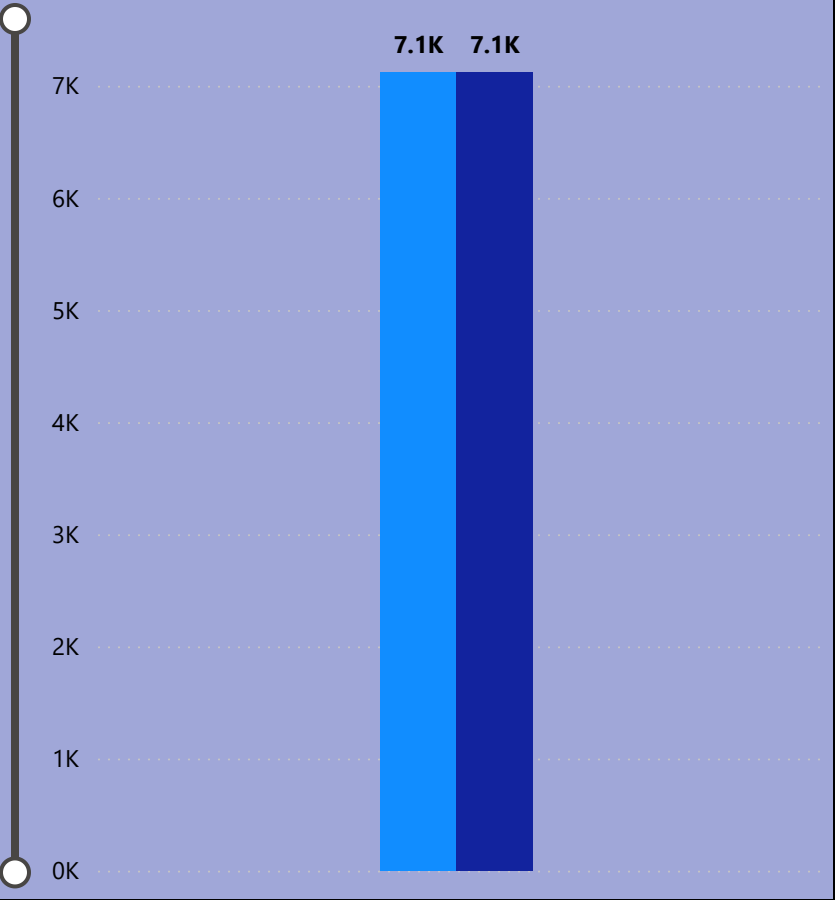
Total Profit







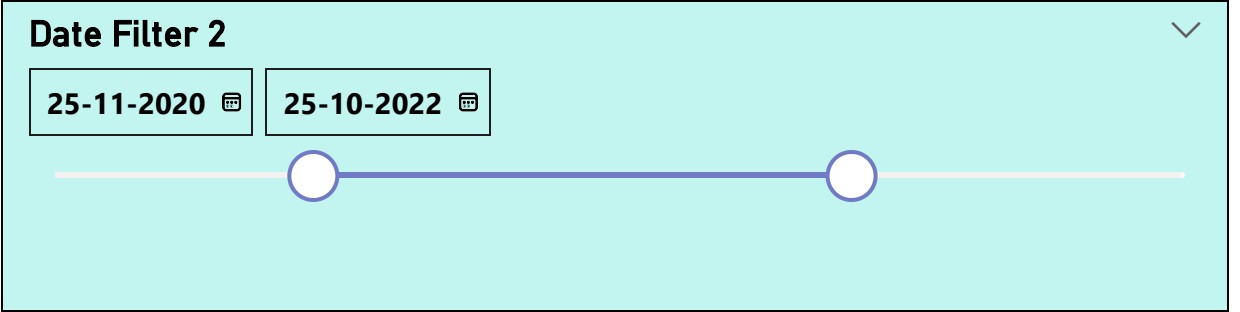
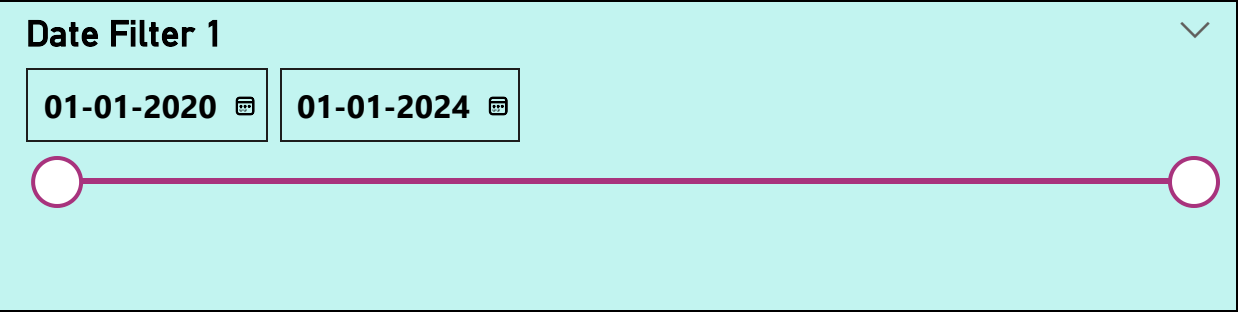
● Profit 1 ● Profit 2



Total Quantities Sold

● Quantity 1 ● Quantity 2





Date (dd/mm/yyyy)▼

All▼

Product Name▼

All▼

Customer Name▼

All▼

Promotion Name▼

All▼

CustomerID	Order ID	Discount Percentage	Date (dd/mm/yyyy)	Discount Value	Net Sales	Price Per Unit	Product ID	Profit	PromotionID	Total Sales	Units Sold
1	29	0	30 January 2020	0.00	2,299.00	2299	P018	229.90	0	2299	1
1	59	0	11 February 2020	0.00	4,497.00	1499	P011	449.70	0	4497	3
1	87	0	28 February 2020	0.00	4,398.00	2199	P010	439.80	0	4398	2
1	160	0	07 March 2020	0.00	20,998.00	10499	P017	2,099.80	0	20998	2
1	207	0	17 March 2020	0.00	5,998.00	2999	P012	599.80	0	5998	2
1	222	20	20 April 2020	13,999.80	55,999.20	69999	P002	5,599.92	PR001	69999	1
1	268	20	30 April 2020	879.60	3,518.40	2199	P010	351.84	PR001	4398	2
1	310	20	02 May 2020	5,199.60	20,798.40	12999	P020	2,079.84	PR001	25998	2
1	424	20	22 May 2020	2,599.80	10,399.20	12999	P020	1,039.92	PR001	12999	1
1	435	0	01 June 2020	0.00	89,999.00	89999	P003	8,999.90	0	89999	1
1	496	0	02 June 2020	0.00	47,997.00	15999	P013	4,799.70	0	47997	3
1	506	0	15 June 2020	0.00	4,497.00	1499	P011	449.70	0	4497	3
1	553	0	24 June 2020	0.00	4,497.00	1499	P011	449.70	0	4497	3
1	561	0	28 June 2020	0.00	10,497.00	3499	P009	1,049.70	0	10497	3
1	752	50	18 July 2020	199.50	199.50	399	P030	19.95	PR004	399	1
1	760	0	20 July 2020	0.00	10,000.00	5400	P000	1,000.00	0	10000	2