

Insurance - Claims Dashboard

Year

All

22.56M

Claim Amount

4.10M

HighValueClaimsAmount

4500

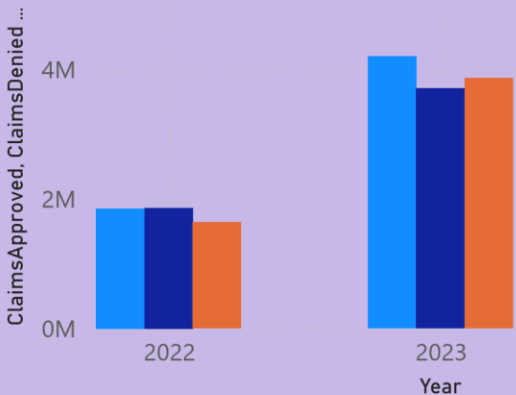
No of Claims

33.82

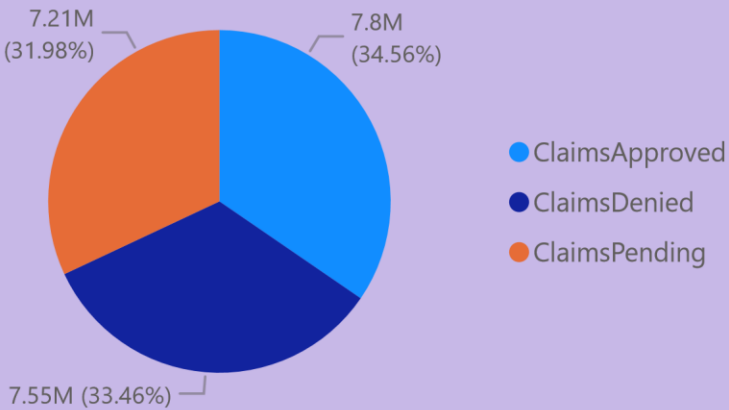
Claim Approval Rate (%)

ClaimsApproved, ClaimsDenied and ClaimsPending by Year

ClaimsApproved ClaimsDenied ClaimsPending

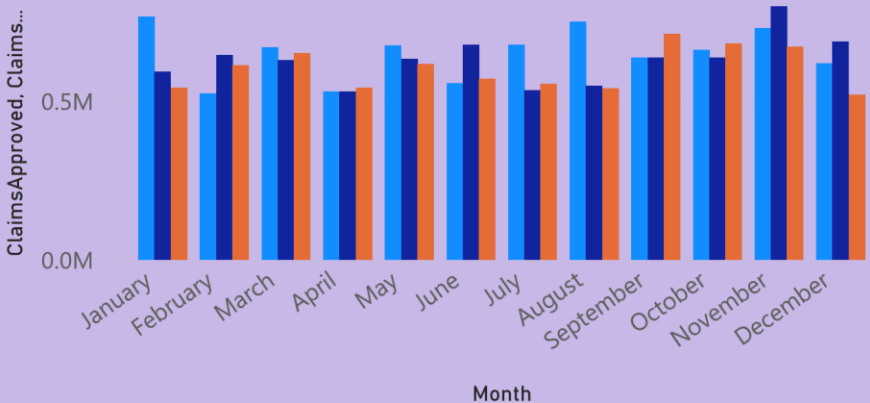


ClaimsApproved, ClaimsDenied and ClaimsPending

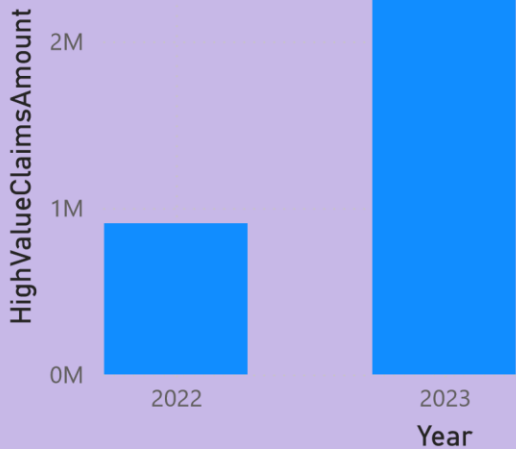


ClaimsApproved, ClaimsDenied and ClaimsPending by Month

ClaimsApproved ClaimsDenied ClaimsPending




HighValueClaimsAmount by Year



Claim Approval Rate (%) and Claim Denial Rate (%) by Year

Claim Approval Rate (%) Claim Denial Rate (%)



I want to view the claim amount and the current status of my insurance claims, so that I can track the progress and ensure timely processing.

Sum of ClaimAmount by ClaimStatus


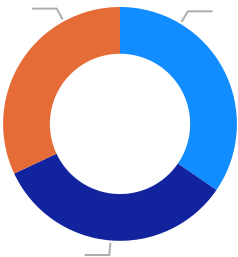
ClaimStatus

All

22.56M

Sum of ClaimAmount

ClaimStatus



Approved
Denied
Pending

4500

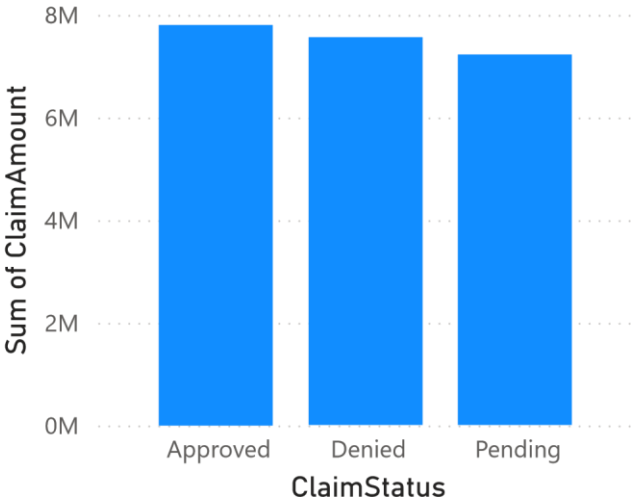
No of Claims

7.55M (33.4...)

Sum of ClaimAmount by ClaimStatus

22.56M

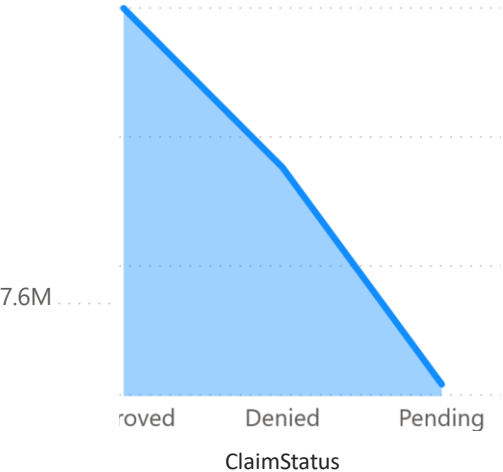
Claim Amount



SumofClaimAmount

7.4M

imAmount by ClaimStatus



22.56M

Claim Amount

Year

All

PatientGender

All

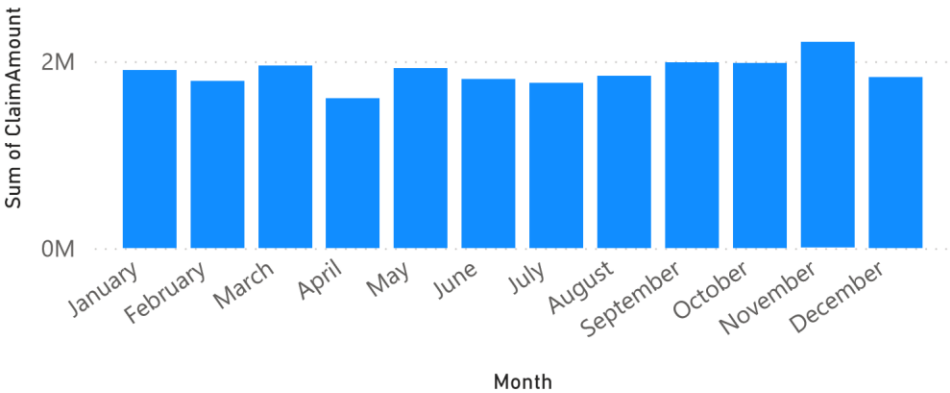
4500

No of Claims

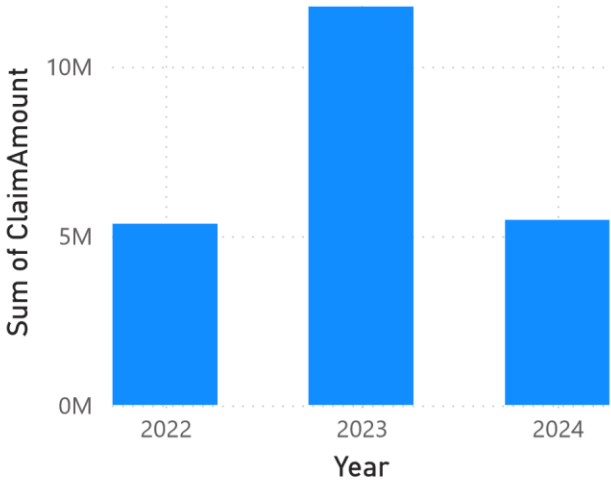
33.82

Claim Approval Rate (%)

Sum of ClaimAmount by Month



Sum of ClaimAmount by Year



4.10M

HighValueClaimsAmount

431

HighValueClaimsCount

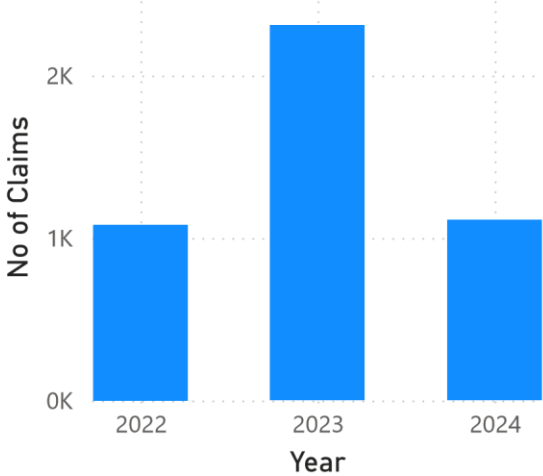
1522

ApprovedClaimsCount

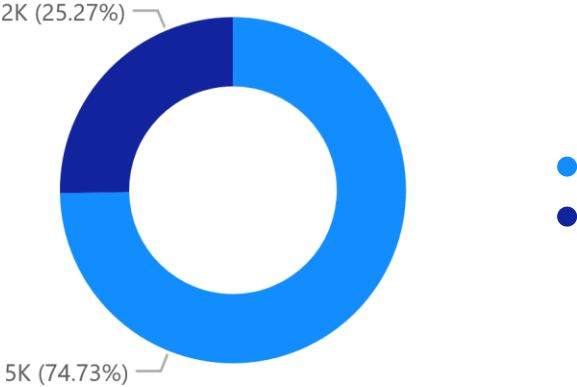
4500

No of Claims

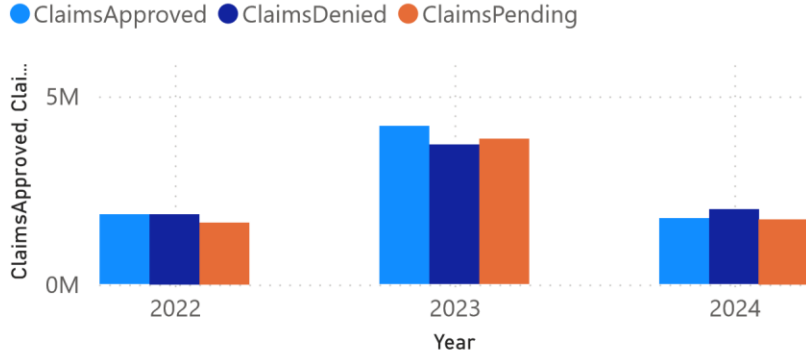
No of Claims by Year



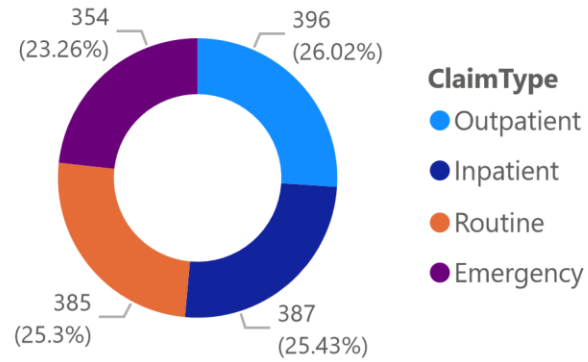
No of Claims and ApprovedClaimsCount



ClaimsApproved, ClaimsDenied and ClaimsPending by Year



ApprovedClaimsCount by ClaimType



ProviderSpecialty

All

22.56M

Claim Amount

1522

ApprovedClaimsCount

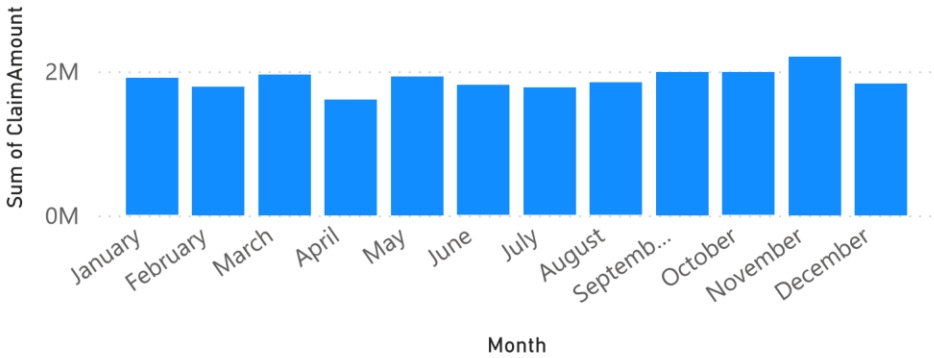
4500

No of Claims

33.82

Claim Approval Rate (%)

Sum of ClaimAmount by Month




5.95M
Claim Amount

582
Male

PatientEmploymentStatus

Employed

100.65M
Sum of PatientIncome

 Select or drag fields to populate this visual

[illegible]