

# BLINKKIT

India's Last Minute App

## FILTER PANEL

Outlet Location Ty... ▾

All ▾

Outlet Size ▾

All ▾

Item Type ▾

All ▾

\$1.20M

TOTAL SALES



\$141

AVERAGE SALES



9K

NO OF ITEMS SOLD

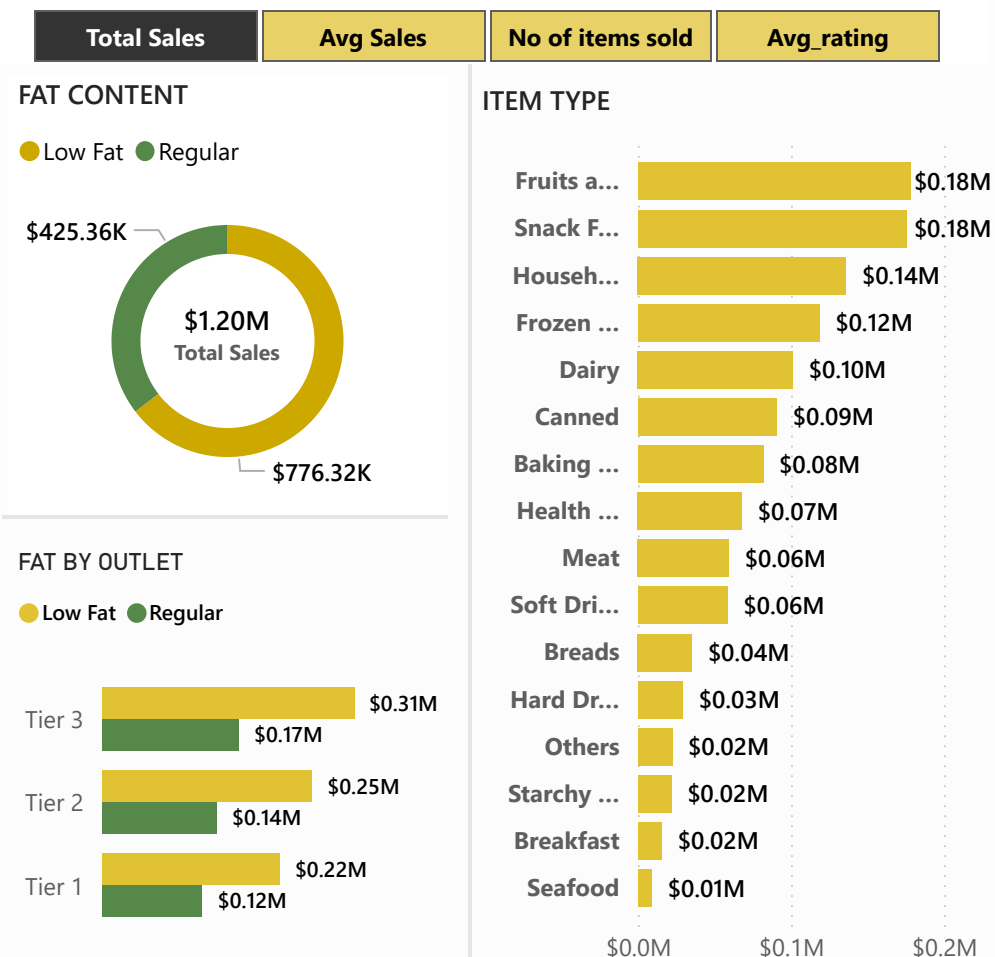
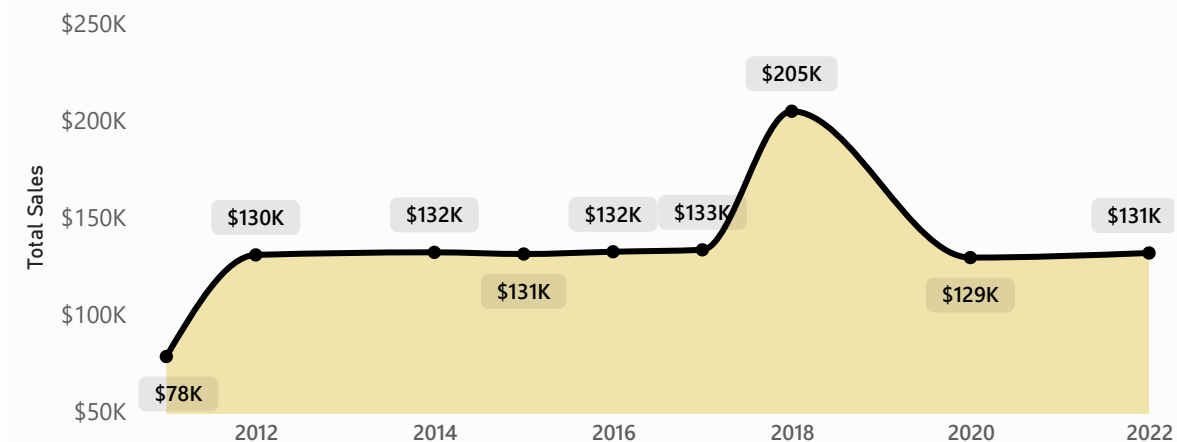


3.9

AVERAGE RATING

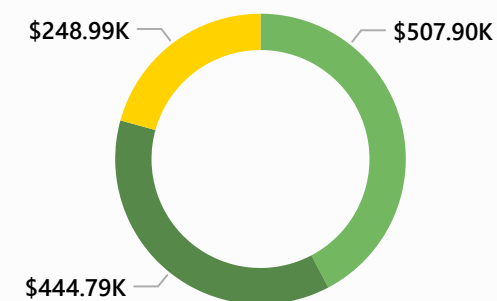


## Outlet Establishment Year

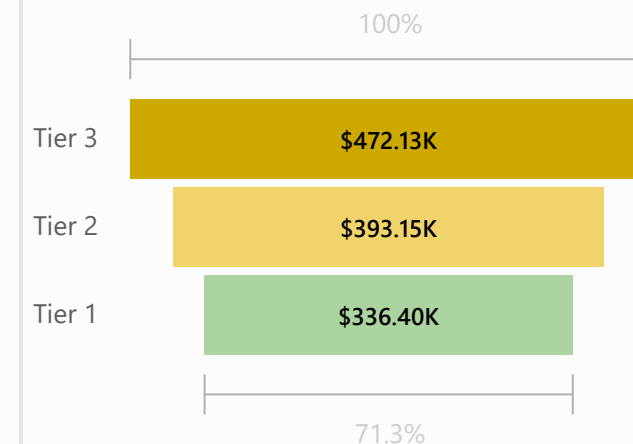


## OUTLET SIZE

● Medium ● Small ● High



## Total Sales by Outlet Location Type



## OUTLET TYPE

Outlet Type	Total Sales	No of items sold	Avg Sales	Avg_rating	Item Visibility
Supermarket Type1	\$787.55K	5577	\$141	4	0.06
Grocery Store	\$151.94K	1083	\$140	4	0.10
Supermarket Type3	\$130.71K	935	\$140	4	0.06
Supermarket Type2	\$131.48K	928	\$142	4	0.06