

SALES TRACKER DASHBOARD

[Table of Data](#) 

● OnTime
25/01/2025 17:23
\$ 8,037
Total Profit

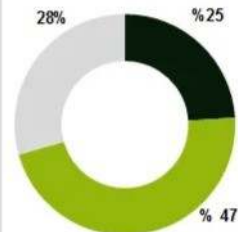
● OnTime
25/01/2025 17:23
\$ 2,101
East

● OnTime
25/01/2025 17:23
\$ 1,624
West

● OnTime
25/01/2025 17:23
\$ 2,145
North

● OnTime
25/01/2025 17:23
\$ 2,167
South

● Order Status



● Pending ● Completed ● Cancelled

● OnTime
Total Sales **\$208,771**


Total Sales by category

Beauty	\$ 29,182
Clothing	\$ 27,014
Electronics	\$ 39,310
Home Goods	\$ 51,360
Sports	\$ 61,905

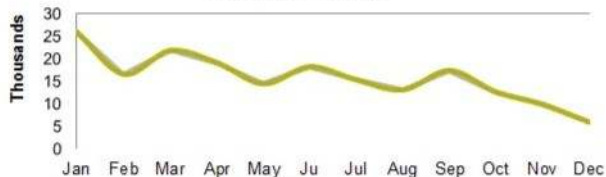
Sales Per Region



Region Managers Sales Ranking



Sales Per Month



Top 4 Sellers

Eve	\$ 55,711
Alice	\$ 45,223
Bob	\$ 39,607
Charlie	\$ 35,077

● OnTime

Quantity of units sold

Overall onTime quantities sold across all regions

800