



Formação Power BI Analyst

Desafio de Projeto da DIO

Sales Report

Selecione a data

01/09/2013



01/12/2014



118,73 Mi

Total de Vendas

1,13 Mi

Unidades Vendidas

9,21 Mi

Soma de Discounts

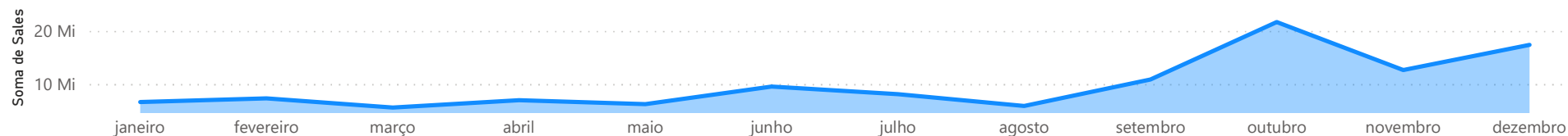
9,21 Mi

Soma de Discounts

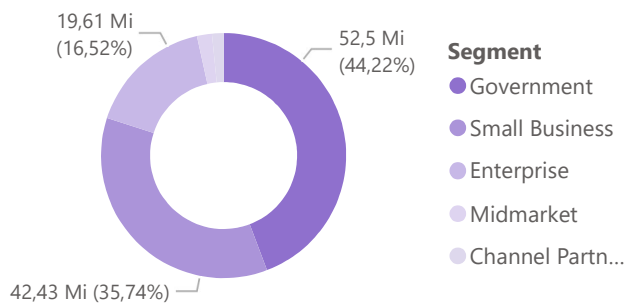
101,83 Mi

Soma de COGS

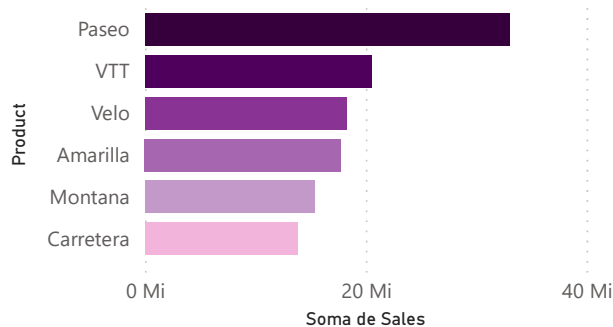
Soma de Sales por Mês



Soma de Sales por Segment



Sales x Produto



Sales x Country





Formação Power BI Analyst

Desafio de Projeto da DIO

Report de Lucro Detalhado

2013

2014

Ano

2013

Country

Soma de Profit
3.878.464,51

2013

3.878.464,51

Canada
803.671,78

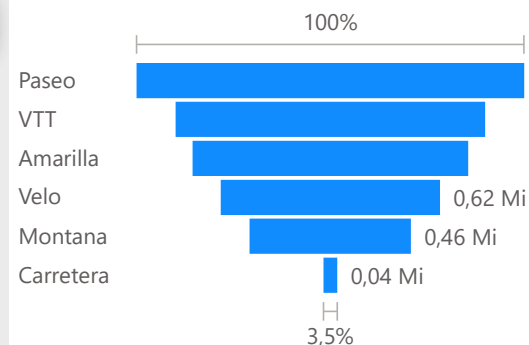
France
811.332,17

Germany
1.118.219,47

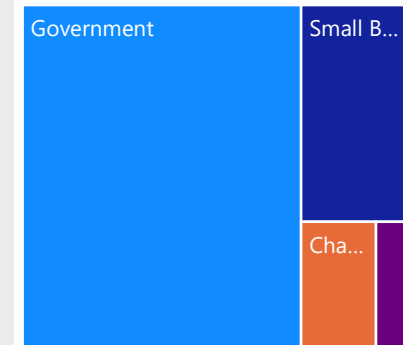
Mexico
592.670,26

United States of Ameri...
552.570,83

Soma de Profit por Product



Soma de Profit por Segment



Soma de Profit por Trimestre

● Aumentar ● Diminuir ● Total

