



3,179

Total Calls

vs LM

+1.0%|+31




1,142

Total Call Reached

vs LM

-19.9%|-284




588

Total Deals Closed

vs LM

+0|+66



\$124,419

Total Deal Value

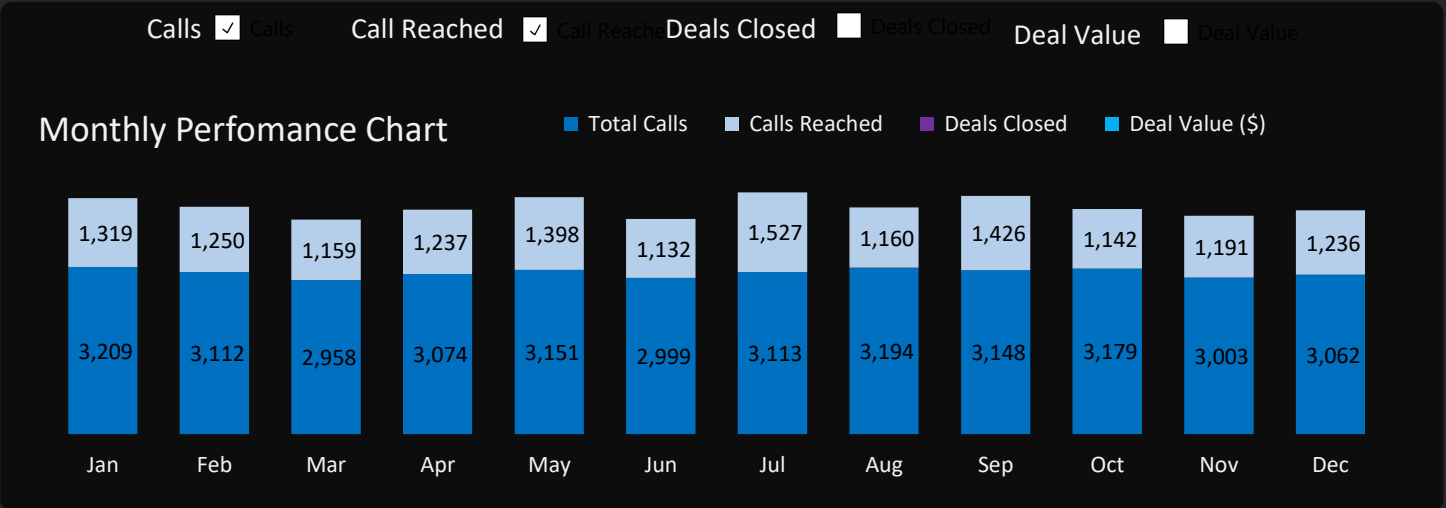
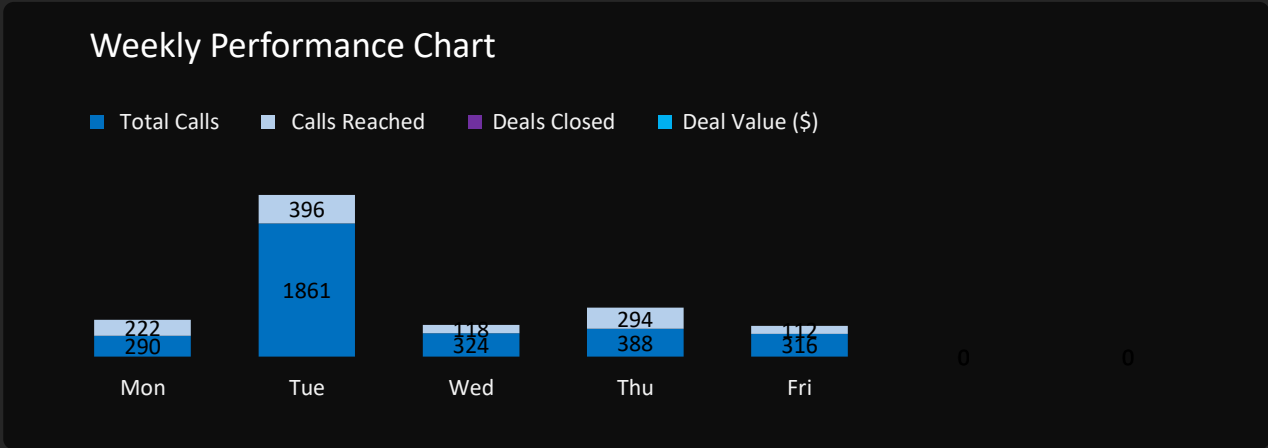
vs LM

+4.7%|+\$5,582

Year Filter

2023

2024



Sales Agents KPI's View

High Volumn Deal

Low Volumn Deal

Full Name	Total Calls	Calls Reach	Deals Clos	Deal Value
Alex Martir	106	5	1	1148.14
Alice Johns	61	41	10	2078.203
Alice Jones	72	10	5	3679.65
Anna Davis	91	61	4	3271.384
Anna Rodri	73	28	7	609.8035
Bob Smith	62	8	3	3928.71
Charlie Bro	51	7	7	3946.23
Chris Davis	81	78	8	4436.158
Chris Garc	82	43	3	4486.9
Chris Marti	51	21	0	2308.689
Chris Willia	71	16	9	957.05
Craig Marti	85	15	0	2890.62

MALE

Contributed to

54%

of total Deals

Female

Male

Month Filter

Jan

Feb

Mar

Apr

May

Jun

Jul

Aug

Sep

Oct

Nov

Dec

