

# C++ Workshop Series for UoM

## Flower Exchange – Group Project



**LSEG**

# Flower Exchange Group Project

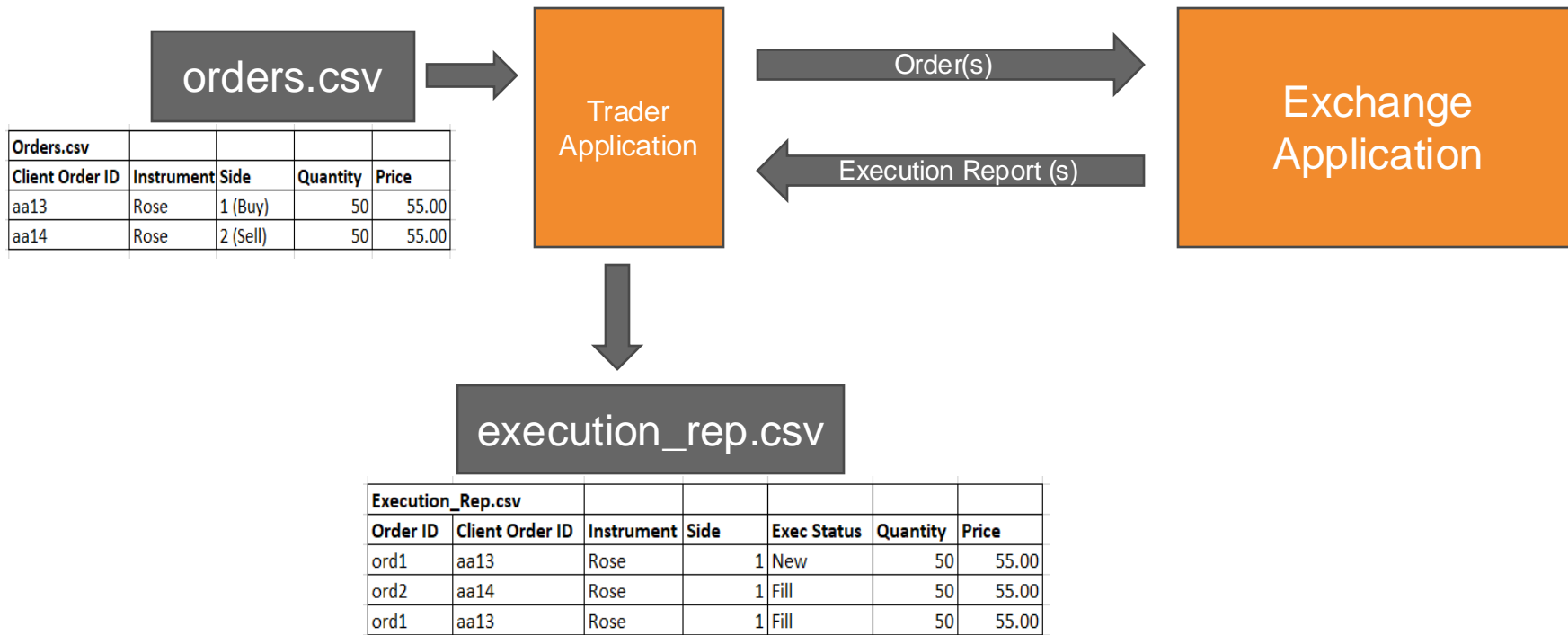
- Two persons per group
- Duration - Two weeks
- This is the only Assessment for this workshop
- \*Date of completion – 04<sup>th</sup> October 2024
- \*Demonstration of the project – 17<sup>th</sup> October 2024 at LSEG Technology Malabe

\*Exact dates to be decided by the university

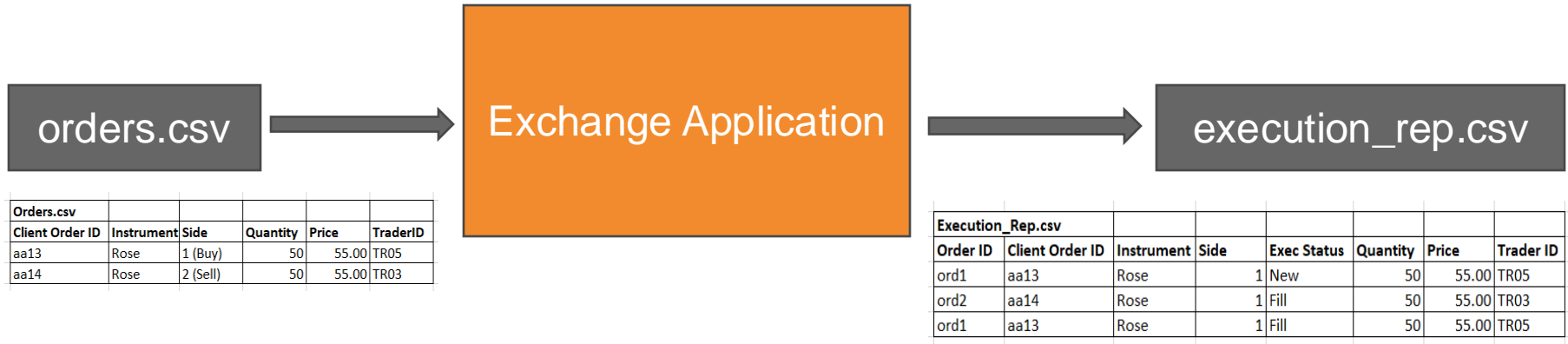
# Flower Exchange Story

- The flower exchange is a system which supports basic trading.
- **Trader Application** - Traders can submit buy or sell orders for flowers via the Trader Application.
- **Exchange Application** - will process the incoming order against existing orders in the order container(known as Order Book) and do a full or partial execution.
- Every order is replied with an Execution Report by the **Exchange Application** indicating the status of the order.
- Orders sometimes could be rejected due to quantity limitations, invalid flower type, etc.

# Flower Exchange – High Level Architecture



# Flower Exchange – A simpler implementation (2<sup>nd</sup> option)



Basically, read an **orders.csv** file and produce an **execution\_rep.csv** file

# Flower Exchange – Input order

Field Name	Type	Possible Values	Mandatory	Notes
Client Order ID	String	Alpha numeric string (max 7 chars)	Yes	This unique ID identifies the submitted order
Instrument	String	{Rose, Lavender, Lotus, Tulip, Orchid}	Yes	We will limit the instruments for these 5 types only
Side	Int	1 : Buy ; 2 : Sell	Yes	Specifies if the input order is a buy order or a sell order
Price	double	Price > 0.0	Yes	Price of one unit
Quantity	int	{10, 20, 30, ..., 1000} Order size must be a multiple of 10. Min 10, Max 1000	Yes	Quantity of the order

# Flower Exchange – Output Execution Report

Field Name	Type	Possible Values	Mandatory	Notes
Client Order ID	String	Alpha numeric string (max 7 chars)	Yes	This is the Client Order ID of the submitted order
Order ID	String	Alpha numeric string	Yes	System generated unique order ID
Instrument	String	{Rose, Lavender, Lotus, Tulip, Orchid}	Yes	We will limit the instruments for these 5 types only
Side	Int	1 : Buy ; 2 : Sell	Yes	Specifies if the order is a buy order or a sell order
Price	double	Price > 0.0	Yes	Price of one unit
Quantity	int	{10, 20, 30, .... , 1000} Order size must be a multiple of 10. Min 10, Max 1000	Yes	Quantity of the order
Status	int	0 – New 1 – Rejected 2 – Fill 3 – Pfill	Yes	The status of the execution report
Reason	String	Max 50 chars	No	Contains the reject reason, when an order is not accepted into the system due to validation failure
Transaction Time	String	YYYYMMDD-HHMMSS.sss	Yes	Every execution report should have the transaction time in the given format. <b>This data can be used to check the speed and optimize your code</b>

# Order book – Example 1

- Exchange app maintains one order book for each Instrument (flower type). Since there are 5 types of Instruments, there will be five separate order books in our system.
- Orderbook has two sides. Buy (blue), Sell (pink)
- Initially the orderbook is empty
- The order book receives an order. (Side = Sell, Price = 55.00, Qty = 100)
- This order will go inside sell side of the order book, and an execution report with status “New” will be disseminated

Side = 1 : Buy Side

Side = 2 : Sell Side

**Orderbook : Rose** (Initially empty)

Order ID	Qty	Price	Price	Qty	Order ID

100 @ 55.00

**Orderbook : Rose** – (After the 100 @ 55.00 order enters the book)

Order ID	Qty	Price	Price	Qty	Order ID
			55.00	100	ord1

order.csv				
Cl. Ord.ID	Instrument	Side	Quantity	Price
aa13	Rose	2	100	55.00



Exchange App



execution_rep.csv						
Order ID	Cl. Ord. ID	Instrument	Side	Exec Statu	Quantity	Price
ord1	aa13	Rose	2	New	100	55.00



# Order Book - Example 2

order.csv				
Cl. Ord.ID	Instrument	Side	Quantity	Price
aa13	Rose	2	100	55.00
aa14	Rose	2	100	45.00
aa15	Rose	1	100	35.00

1. Sell 100 @ 55.00

Orderbook : Rose (Initial state)

Order ID	Qty	Price	Price	Qty	Order ID

2. Sell 100 @ 45.00

State - 1

Order ID	Qty	Price	Price	Qty	Order ID
			55.00	100	ord1

3. Buy 100 @ 35.00

State - 2

Order ID	Qty	Price	Price	Qty	Order ID
			45.00	100	ord2
			55.00	100	ord1

State - Final

Order ID	Qty	Price	Price	Qty	Order ID
ord3	100	35.00	45.00	100	ord2
			55.00	100	ord1

# Order Book - Example 2

order.csv				
Cl. Ord.ID	Instrument	Side	Quantity	Price
aa13	Rose	2	100	55.00
aa14	Rose	2	100	45.00
aa15	Rose	1	100	35.00



Exchange App



execution_rep.csv						
Order ID	Client Order	Instrument	Side	Exec Status	Quantity	Price
ord1	aa13	Rose	2	New	100	55.00
ord2	aa14	Rose	2	New	100	45.00
ord3	aa15	Rose	1	New	100	35.00

# Order Book - Example 3 (A FILL execution)

order.csv				
Cl. Ord.ID	Instrument	Side	Quantity	Price
aa13	Rose	2	100	55.00
aa14	Rose	2	100	45.00
aa15	Rose	1	100	45.00

Passive order (an incoming order which goes into the OB without executing)

1. Sell 100 @ 55.00

Orderbook : Rose (Initial state)

Order ID	Qty	Price	Price	Qty	Order ID

2. Sell 100 @ 45.00

State - 1

Order ID	Qty	Price	Price	Qty	Order ID
			55.00	100	ord1

Aggressive order (an incoming order which executes)

3. Buy 100 @ 45.00

State - 2

Order ID	Qty	Price	Price	Qty	Order ID
			45.00	100	ord2
			55.00	100	ord1

State - Final

Order ID	Qty	Price	Price	Qty	Order ID
			55.00	100	ord1

# Order Book - Example 3

order.csv				
Cl. Ord.ID	Instrument	Side	Quantity	Price
aa13	Rose	2	100	55.00
aa14	Rose	2	100	45.00
aa15	Rose	1	100	45.00



Exchange App



execution_rep.csv						
Order ID	Client Order	Instrument	Side	Exec Status	Quantity	Price
ord1	aa13	Rose	2	New	100	55.00
ord2	aa14	Rose	2	New	100	45.00
ord3	aa15	Rose	1	Fill	100	45.00
ord2	aa14	Rose	2	Fill	100	45.00

# Order book

- Buy side of the orderbook is sorted in the ascending order of the price. (Higher the buy price, more attractive the order)
- Sell side of the orderbook is sorted in the descending order of the price. (Lower the sell price, more attractive the order)
- Orders with the same price are ordered in the time priority. (Priority sequence)

Orderbook : Rose									
Pr.Seq	Order ID	Trader ID	Qty	Price	Price	Qty	Trader ID	Order ID	Pr.Seq
1	ord5	..	100	4.00	5.00	200	..	ord2	1
1	ord4	..	200	3.00	5.00	100	..	ord3	2
2	ord6	..	200	3.00	6.00	100	..	ord1	1

# Order Book - Example 4 (A PFILL execution)

order.csv				
Cl. Ord.ID	Instrument	Side	Quantity	Price
aa13	Rose	2	100	55.00
aa14	Rose	2	100	45.00
aa15	Rose	1	200	45.00

1. Sell 100 @ 55.00

Orderbook : Rose (Initial state)

Order ID	Qty	Price	Price	Qty	Order ID

2. Sell 100 @ 45.00

State - 1

Order ID	Qty	Price	Price	Qty	Order ID
			55.00	100	ord1

3. Buy 200 @ 45.00

State - 2

Order ID	Qty	Price	Price	Qty	Order ID
			45.00	100	ord2
			55.00	100	ord1

State - Final

Order ID	Qty	Price	Price	Qty	Order ID
ord3	100	45.00	55.00	100	ord1

# Order Book - Example 4

order.csv				
Cl. Ord.ID	Instrument	Side	Quantity	Price
aa13	Rose	2	100	55.00
aa14	Rose	2	100	45.00
aa15	Rose	1	200	45.00



Exchange App



execution_rep.csv						
Order ID	Client Order	Instrument	Side	Exec Status	Quantity	Price
ord1	aa13	Rose	2	New	100	55.00
ord2	aa14	Rose	2	New	100	45.00
ord3	aa15	Rose	1	Pfill	100	45.00
ord2	aa14	Rose	2	Fill	100	45.00

# Order Book - Example 5 (A FILL execution with a twist)

order.csv				
Cl. Ord.ID	Instrument	Side	Quantity	Price
aa13	Rose	1	100	55.00
aa14	Rose	1	100	65.00
aa15	Rose	2	300	1.00

The execution price of an aggressive order is decided by the orderbook

1. Buy 100 @ 55.00

Orderbook : Rose (Initial state)

Order ID	Qty	Price	Price	Qty	Order ID

2. Buy 100 @ 65.00

State - 1

Order ID	Qty	Price	Price	Qty	Order ID
ord1	100	55.00			

3. Sell 300 @ 1.00

State - 2

Order ID	Qty	Price	Price	Qty	Order ID
ord2	100	65.00			
ord1	100	55.00			

State - Final

Order ID	Qty	Price	Price	Qty	Order ID
			1.00	100	ord3



# Order Book - Example 5

order.csv				
Cl. Ord.ID	Instrument	Side	Quantity	Price
aa13	Rose	1	100	55.00
aa14	Rose	1	100	65.00
aa15	Rose	2	300	1.00



Exchange App



execution_rep.csv						
Order ID	Client Order	Instrument	Side	Exec Status	Quantity	Price
ord1	aa13	Rose	1	New	100	55.00
ord2	aa14	Rose	1	New	100	65.00
ord3	aa15	Rose	2	PFill	100	65.00
ord2	aa14	Rose	1	Fill	100	65.00
ord3	aa15	Rose	2	PFill	100	55.00
ord1	aa13	Rose	1	Fill	100	55.00

# Order Book - Example 6

order.csv					
Cl.	Ord.ID	Instrument	Side	Quantity	Price
aa13		Rose	1	100	55.00
aa14		Rose	1	100	65.00
aa15		Rose	2	300	1.00
aa16		Rose	1	100	2.00

1. Buy 100 @ 55.00
2. Buy 100 @ 65.00

Orderbook : Rose (Initial state)

Order ID	Qty	Price	Price	Qty	Order ID

4. Buy 100 @ 2.00

State – State 3

Order ID	Qty	Price	Price	Qty	Order ID
			1.00	100	ord3

3. Sell 300 @ 1.00

State – 2

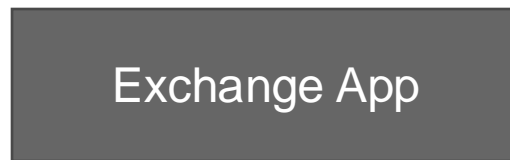
Order ID	Qty	Price	Price	Qty	Order ID
ord2	100	65.00			
ord1	100	55.00			

Final state

Order ID	Qty	Price	Price	Qty	Order ID

# Order Book - Example 6

order.csv				
Cl. Ord.ID	Instrument	Side	Quantity	Price
aa13	Rose	1	100	55.00
aa14	Rose	1	100	65.00
aa15	Rose	2	300	1.00
aa16	Rose	1	100	2.00



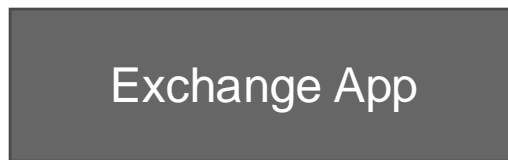
execution_rep.csv						
Order ID	Cl. Ord. ID	Instrument	Side	Exec Statu	Quantity	Price
ord1	aa13	Rose	1	New	100	55.00
ord2	aa14	Rose	1	New	100	65.00
ord3	aa15	Rose	2	PFill	100	65.00
ord2	aa14	Rose	1	Fill	100	65.00
ord3	aa15	Rose	2	PFill	100	55.00
ord1	aa13	Rose	1	Fill	100	55.00
ord4	aa16	Rose	1	Fill	100	1.00
ord3	aa15	Rose	2	Fill	100	1.00

# Flower Exchange – Input validations

- An order will be rejected if
  - It does not contain a required field
  - It is for an invalid Instrument
  - It contains an invalid side
  - Its price is not greater than 0
  - Its quantity is not a multiple of 10
  - Its quantity is outside the range (min = 10 max = 1000)
- A Rejected execution report is generated when validations are failed

# Order Book - Example 7 (Input Validations)

order.csv				
Cl. Ord.ID	Instrument	Side	Quantity	Price
aa13		1	100	55.00
aa14	Rose	3	100	65.00
aa15	Lavender	2	101	1.00
aa16	Tulip	1	100	-1.00
aa17	Orchid	1	1000	-1.00



execution_rep.csv							
Order ID	Cl. Ord. ID	Instrument	Side	Exec Status	Quantity	Price	Reason
ord1	aa13		1	Reject	100	55.00	Invalid instrument
ord2	aa14	Rose	3	Reject	100	65.00	Invalid side
ord3	aa15	Lavender	2	Reject	101	1.00	Invalid size
ord4	aa16	Tulip	1	Reject	100	-1.00	Invalid price
ord3	aa17	Orchid	1	Reject	1000	-1.00	Invalid size
				...			

A validation failure results in a Rejected Execution Report

# Flower Exchange – Verify your system

- We have provided you 6 sample input files (order.csv) and corresponding sample output files (exec\_rep.csv) files in the previous examples.
- When developing your system, test your system with the sample input files we provided and verify your system produces the same output as in the sample execution\_rep.csv files

SampleOrder1.csv (give this  
as an input to your app)

Exchange  
system

execReports1.csv (compare  
with the sample execution\_rep.csv  
given in the slides)

Compare :

- exeReports.csv generated by your system matches the sample execution\_rep.csv – **Pass**
- exeReports.csv generated by your system produces a different output to sample execution\_rep.csv – **Fix your bugs, and re-test**
- Note that the order of the execution reports in your file does not have to be the same as ours. But the content should be the same.

# Flower Exchange – Evaluation

- Demonstration and code review – You will demonstrate the system and we will do a code review with you.
- Project will be evaluated for the design, coding practices, efficiency of the program and the speed of the program.
- During the demo, we will test your application against our test data (orders.csv) and verify the functional accuracy.
- To test the speed of the program we will input a large orders.csv and measure the time taken to produce the resulting exec\_reports.csv