

Summary

Archive_Date

1/31/2018

3/31/2021

Case_Type

All

Specialty_Name

All

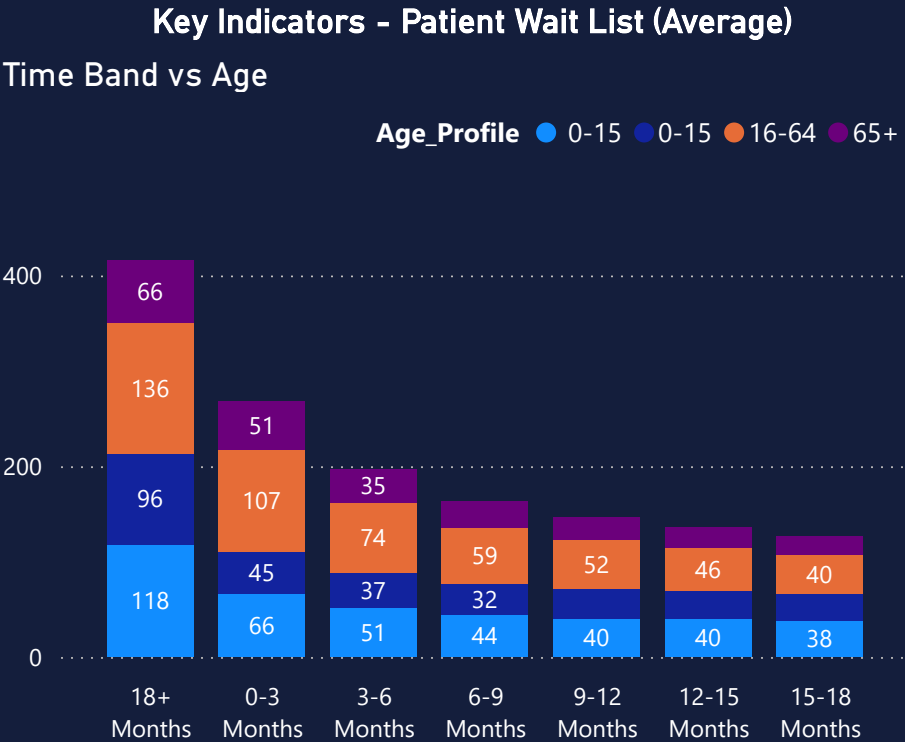
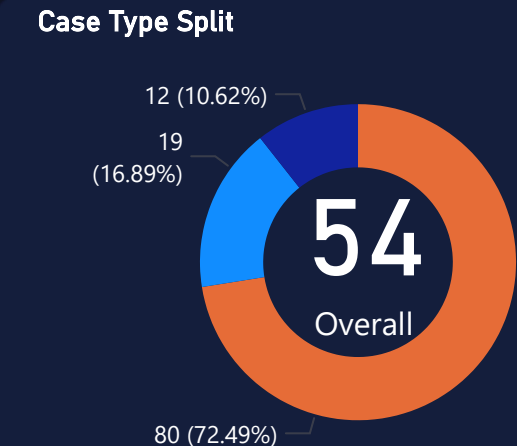
Total Wait List Comparison

709K

640K

Latest Month Wait List

PY Latest Month Wait List



AverageMedian

Top 5 Speciality

Pain Relief

27

Paediatric Respiratory Medicine

36

Paed Orthopaedic

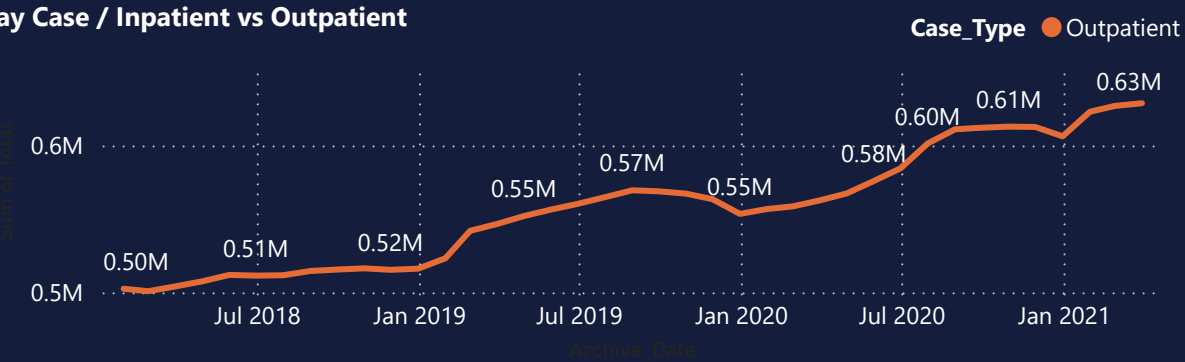
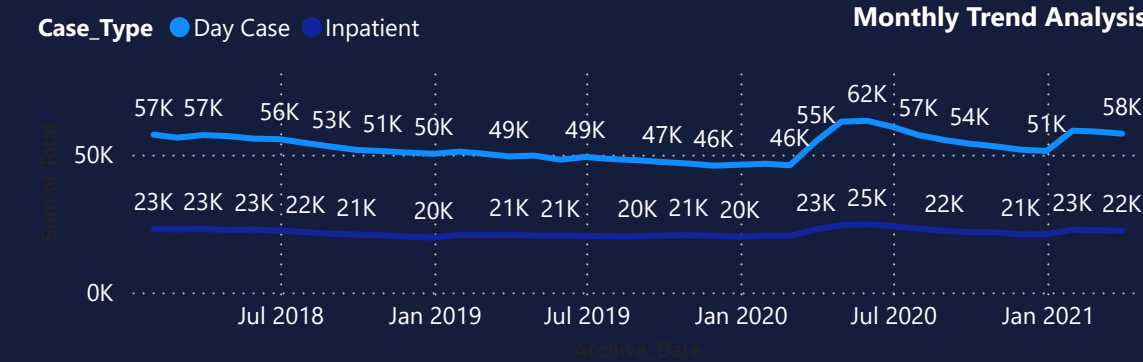
35

Ophthalmology

36

(Blank)

80



Detailed View

Archive_Date

1/31/2018



3/31/2021



Case_Type

All



Specialty_Name

All



Age_Profile

All



Time_Bands

All



Archive_Date	Day Case	Inpatient	Outpatient	Total
⊕ Wednesday, January 31, 2018	57267	22937	502482	582686
⊕ Wednesday, February 28, 2018	56180	22859	500800	579839
⊕ Saturday, March 31, 2018	57095	22963	504111	584169
⊕ Monday, April 30, 2018	56731	22683	507507	586921
⊕ Thursday, May 31, 2018	55795	22801	511904	590500
⊕ Saturday, June 30, 2018	55617	22397	511415	589429
⊕ Tuesday, July 31, 2018	54244	21912	511675	587831
⊕ Friday, August 31, 2018	52911	21278	514585	588774
⊕ Sunday, September 30, 2018	51725	20993	515547	588265
⊕ Wednesday, October 31, 2018	51287	20714	516363	588364
⊕ Friday, November 30, 2018	50760	20229	515360	586349
⊕ Monday, December 31, 2018	50324	19880	516162	586366
⊕ Thursday, January 31, 2019	51087	20940	523225	595252
⊕ Thursday, February 28, 2019	50345	20860	541899	613104
⊕ Sunday, March 31, 2019	49367	20852	546630	616849
⊕ Tuesday, April 30, 2019	49655	20640	551965	622260
⊕ Friday, May 31, 2019	48156	20609	556411	625176
⊕ Sunday, June 30, 2019	49168	20503	560251	629922
⊕ Wednesday, July 31, 2019	48395	20412	564829	633636
⊕ Saturday, August 31, 2019	47984	20406	569498	637888
⊕ Monday, September 30, 2019	47314	20671	568769	636754
⊕ Thursday, October 31, 2019	46771	20740	567221	634732
⊕ Saturday, November 30, 2019	46010	20584	563410	630004
⊕ Tuesday, December 31, 2019	46339	20224	553434	619997
⊕ Friday, January 31, 2020	46687	20616	556770	624073
⊕ Saturday, February 29, 2020	46142	20563	558554	625259
⊕ Tuesday, March 31, 2020	54848	22900	562693	640441
⊕ Thursday, April 30, 2020	61974	24369	567329	653672
⊕ Sunday, May 31, 2020	62283	24663	575863	662809
⊕ Tuesday, June 30, 2020	60120	24103	584399	668622