

Summary

31/01/2018

31/03/2021

Case_Type

All

Speciality_Name

All

709K

Latest Month Wait List

640K

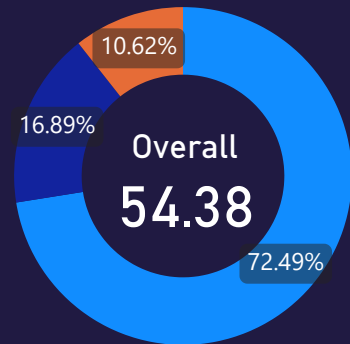
PY Month Wait List

Key Indicator (Average selected)

Average

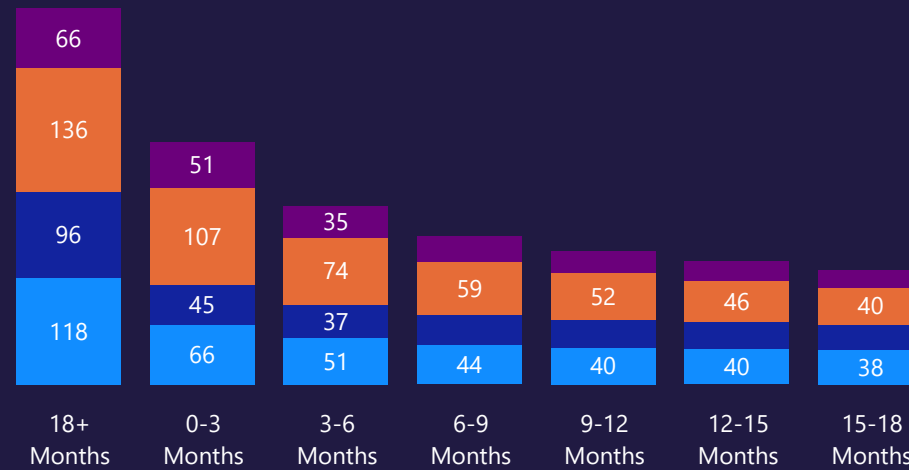
Median

Avg/Median by Case_Type



Time Band vs. Age Profile

Age_Profile ● 0-15 ● 0-15 ● 16-64 ● 65+



Paediatric ENT

272.15

Paed Orthopaedic

264.45

Paediatric Dermatology

233.15

Paediatric Surgery

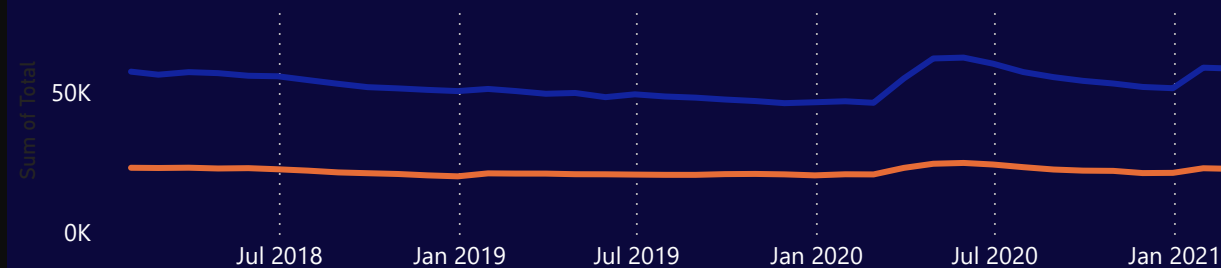
163.21

Otolaryngology (ENT)

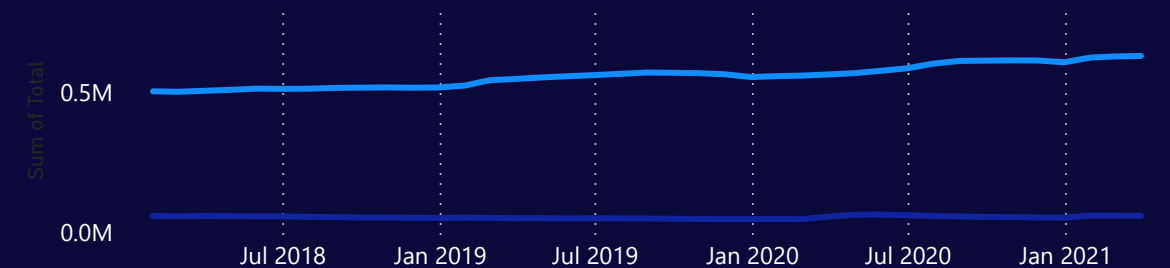
159.44

Monthly Trend Analysis - Day Case / Inpatients vs. Outpatients

Case_Type ● Day Case ● Inpatient



Case_Type ● Day Case ● Outpatient



Detailed View

Filter Criteria

Archive_Date ▼

31/01/2018  31/03/2021 



Case_Type ▼

All ▼

Speciality_Name ▼

All ▼

Age_Profile ▼



























All ▼

Time_Bands ▼

All ▼

Detailed Grid View



Archive_Date	Day Case	Inpatient	Outpatient	Total
 31 January 2018	57267	22937	502482	582686
 28 February 2018	56180	22859	500800	579839
 31 March 2018	57095	22963	504111	584169
 30 April 2018	56731	22683	507507	586921
 31 May 2018	55795	22801	511904	590500
 30 June 2018	55617	22397	511415	589429
 31 July 2018	54244	21912	511675	587831
 31 August 2018	52911	21278	514585	588774
 30 September 2018	51725	20993	515547	588265
 31 October 2018	51287	20714	516363	588364
 30 November 2018	50760	20229	515360	586349
 31 December 2018	50324	19880	516162	586366
 31 January 2019	51087	20940	523225	595252
 28 February 2019	50345	20860	541899	613104
 31 March 2019	49367	20852	546630	616849
 30 April 2019	49655	20640	551965	622260
 31 May 2019	48156	20609	556411	625176
 30 June 2019	49168	20503	560251	629922
 31 July 2019	48395	20412	564829	633636
 31 August 2019	47984	20406	569498	637888
 30 September 2019	47314	20671	568769	636754
 31 October 2019	46771	20740	567221	634732
 30 November 2019	46010	20584	563410	630004
 31 December 2019	46339	20224	553434	619997
 31 January 2020	46687	20616	556770	624073
 29 February 2020	46142	20563	558554	625259
Total	2059882	845348	21735739	24640969

25M

