

blinkit

India's Last Minute app

Filter Panel

Outlet Location Type

All

Outlet Size

All

Item Type

All

\$1.20M

TOTAL SALES



\$141

AVERAGE SALES



8523

NO. OF ITEMS



3.9

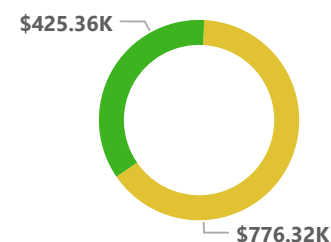
AVERAGE RATING



Total Sales	Average Sales	No. of Items	Average Rating
-------------	---------------	--------------	----------------

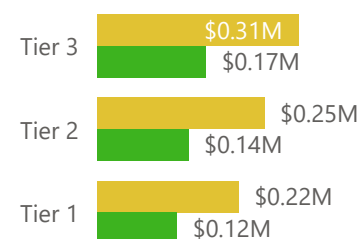
Fat Content

Low Fat Regular



Fat Content by Outlet

Low Fat Regular

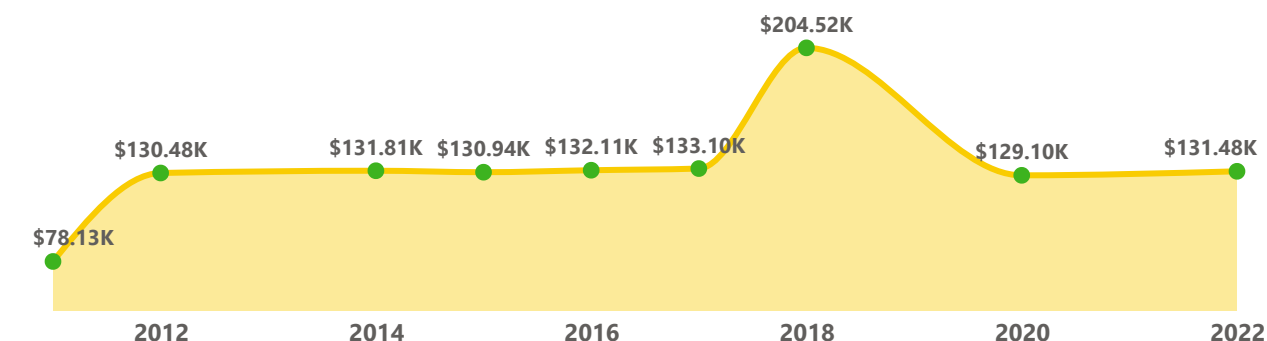


Sales

Item Type

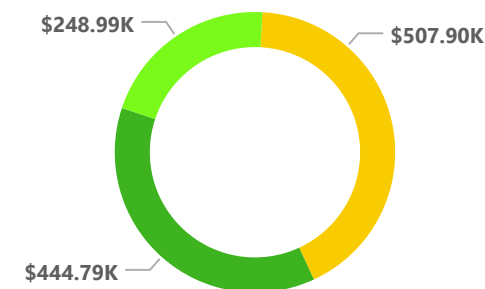


Sales by Outlet Establishment

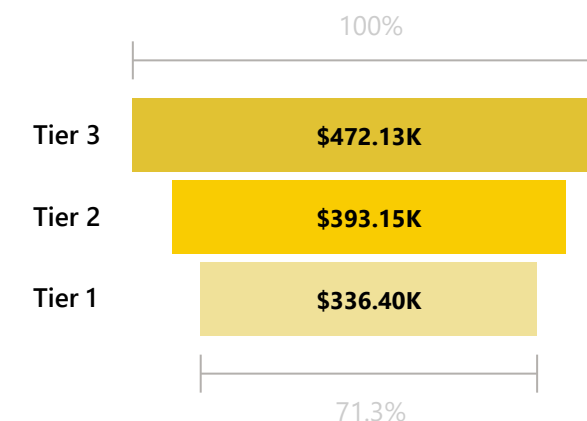


Outlet Size

Medium Small High



Outlet Location



Outlet Type

Outlet Type	Total Sales	Average Sales	No. of Items	Average Rating	Sum of Item Visibility
Grocery Store	\$1,51,939.15	\$140	1083	3.93	113.57
Supermarket Type1	\$7,87,549.89	\$141	5577	3.92	338.65
Supermarket Type2	\$1,31,477.78	\$142	928	3.93	56.62
Supermarket Type3	\$1,30,714.67	\$140	935	3.91	54.80