



• **NAVIGATION**

Move Cursor
UP or DOWN or LEFT or RIGHT

Screen Navigation
hold SHIFT + [UP or DOWN or LEFT or RIGHT]



• **EDITING**

Change Value fine
hold EDIT + [LEFT or RIGHT]

Change Value coarse
hold EDIT + [UP or DOWN]

Cut Value or set to default
EDIT + OPTION

YES in dialog
EDIT

NO (or exit) in dialog
OPTION



• **PLAY**

Play All Tracks from song cursor
hold SHIFT + PLAY

Mute Current Track
hold OPTION + SHIFT
(latch mute by releasing OPTION first)

Solo Current Track
hold OPTION + PLAY
(latch solo by releasing OPTION first)

Clear All Mute and solos
hold OPTION + hold SHIFT + PLAY



• **INSTRUMENT SCREEN**

Preview Instrument
PLAY

Copy Instrument
hold SHIFT + OPTION

Jump to Instrument previous or next
OPTION + [LEFT or RIGHT]

Edit Parameter
EDIT + [Touchscreen LEFT and RIGHT]

Map Parameter
OPTION + [Touchscreen LEFT and RIGHT or UP and DOWN]



• **TABLE SCREEN**

Interpolate Values
while in selection mode, hold SHIFT + EDIT

Jump to Table previous or next
OPTION + [LEFT or RIGHT]



• **FILE BROWSER**

Sort Directory
SHIFT + OPTION

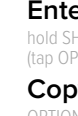
Delete Selected File
EDIT + OPTION



• **MIXER SCREEN**

Create Snapshot
hold SHIFT + OPTION

Recall Snapshot
hold SHIFT + EDIT

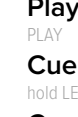


• **SELECTION**

Enter Selection Mode
hold SHIFT + OPTION
(tap OPTION to cycle through modes)

Copy Selection (exit mode)
OPTION

Paste Copy Buffer
hold SHIFT + EDIT



• **SONG SCREEN**

Play Song at cursor position
PLAY

Cue Row while playing
hold LEFT + PLAY

Create new chain
double-tap EDIT

Clone and Paste chain alone
hold SHIFT + OPTION then EDIT

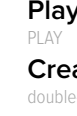
Clone and Paste chain & phrases
hold SHIFT + OPTION then double-tap EDIT

Solo Tracks left or right
hold OPTION + [LEFT or RIGHT]

Jump 16 Rows up or down
hold OPTION + [UP or DOWN]

Move Selection
in selection mode, hold EDIT + [UP or DOWN]

Render Selection
in selection mode, double-tap EDIT



• **CHAIN SCREEN**


Play Chain from cursor position
PLAY

Create new phrase
double-tap EDIT

Clone and Paste phrase
hold SHIFT + OPTION then EDIT

Jump to Track left or right
hold OPTION + [LEFT or RIGHT]

Jump to Chain previous or next
hold OPTION + [UP or DOWN]



• **PHRASE SCREEN**

Play Phrase from cursor position
PLAY

Create new instrument
on instrument column, EDIT (double-tap)

Clone and Paste instrument
hold SHIFT + OPTION then EDIT

Jump to Track left or right
hold OPTION + [LEFT or RIGHT]

Jump to Phrase previous or next
hold OPTION + [UP or DOWN]

Interpolate Values
in selection mode (single column), hold SHIFT + EDIT

Move Selection
in selection mode (multi column), hold EDIT + [UP or DOWN]