

Cucumber Report

Nov 7, 2023, 2:28:50 PM

Start : Nov 07, 2:27:41.944 PM

End : Nov 07, 2:28:44.464 PM

Duration : 1 m 2.520 s

Features

Scenarios

Steps

PASSED - 0
FAILED - 1
SKIPPED - 0

PASSED - 0
FAILED - 2
SKIPPED - 0

PASSED - 2
FAILED - 2
SKIPPED - 2



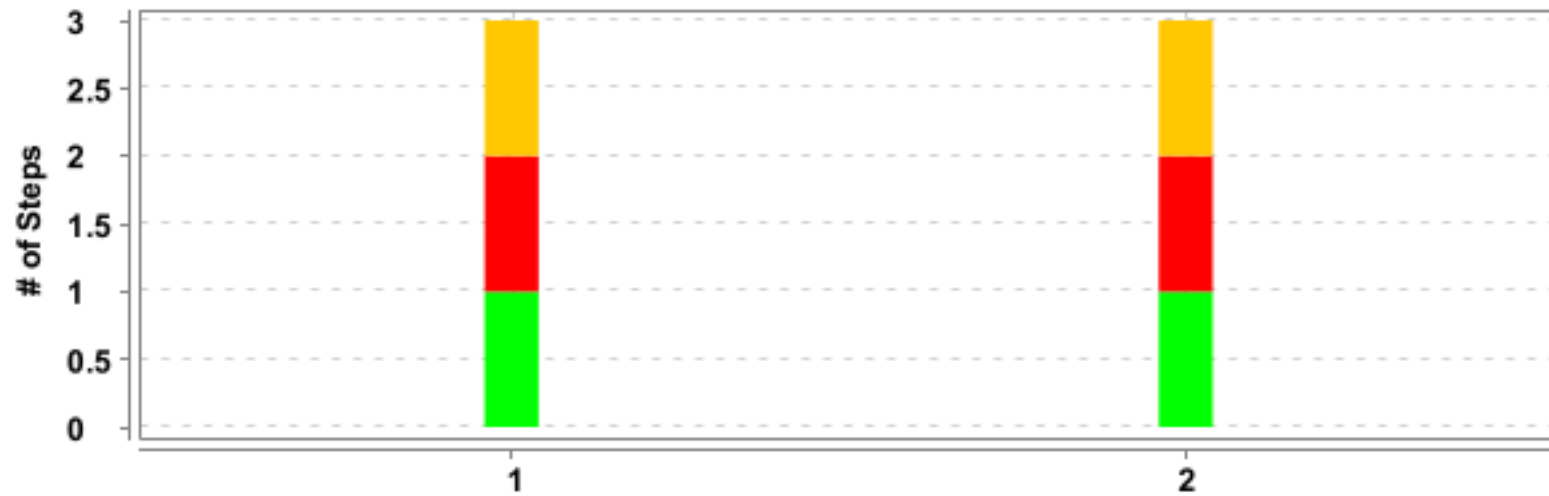
Feature		Scenario				Step			
Name	Duration	T	P	F	S	T	P	F	S
<u>User Login the DemoWebShop Application</u>	1 m 2.520 s	2	0	2	0	6	2	2	2

#	Feature Name	Scenario Name
1	<u>User Login the DemoWebShop Application</u>	<u>User provide Valid credentials to login</u>
2		<u>User provide invalid credentials to login</u>

TAG	Scenario				Feature			
Name	<i>T</i>	<i>P</i>	<i>F</i>	<i>S</i>	<i>T</i>	<i>P</i>	<i>F</i>	<i>S</i>
@ValidCredentials	1	0	1	0	1	0	1	0
@InvalidCredentials	1	0	1	0	1	0	1	0





#	Feature Name	T	P	F	S	Duration
1	<u>User Login the DemoWebShop Application</u>	2	0	2	0	1 m 2.520 s

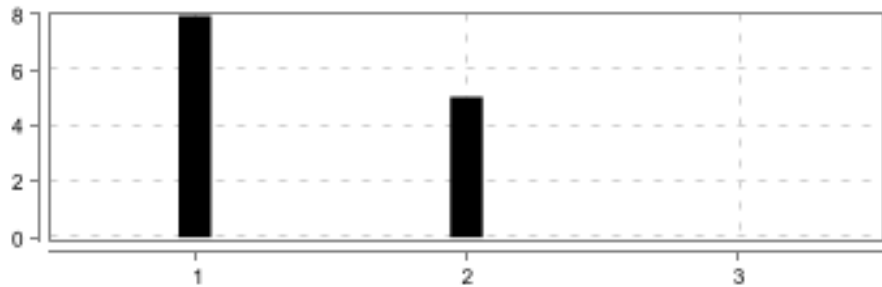
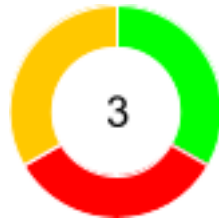


#	Feature Name	Scenario Name	T	P	F	S	Duration
1	<u>User Login the DemoWebShop Application</u>	<u>User provide Valid credentials to login</u>	3	1	1	1	20.903 s
2		<u>User provide invalid credentials to login</u>	3	1	1	1	41.603 s

User Login the DemoWebShop Application

FAILED	DURATION - 1 m 2.520 s	Scenarios Total - 2 Pass - 0 Fail - 2 Skip - 0		Steps Total - 6 Pass - 2 Fail - 2 Skip - 2	
/ 2:27:41.944 PM // 2:28:44.464 PM /					

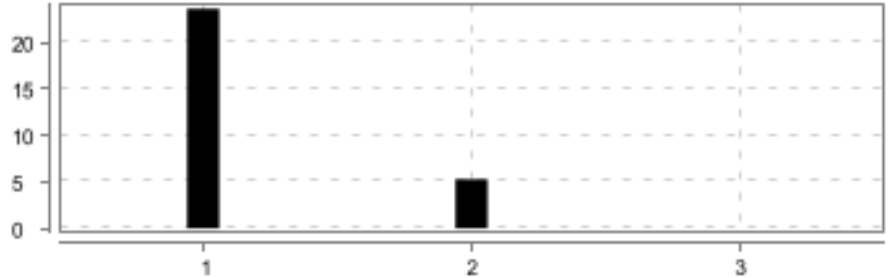

User provide Valid credentials to login

<div>FAILED</div> <div>DURATION - 20.903 s</div>			<div>Steps</div> <div>Total - 3</div> <div>Pass - 1</div> <div>Fail - 1</div> <div>Skip - 1</div>	
/ 2:27:41.949 PM // 2:28:02.852 PM /				
User Login the DemoWebShop Application				
@ValidCredentials				

#	Step / Hook Details	Status	Duration		
1	Given User launch the DemoWebShop application using url "https://demowebshop.tricentis.com/login"	PASSED	7.939 s		
2	When User click login and provide credentials <table><tr><td>Email</td><td>Password</td></tr><tr><td>alibabas12@gmail.com</td><td>Abc@1234</td></tr></table> <p>org.openqa.selenium.NoSuchElementException: no such element: Unable to locate element: {"method":"xpath","selector":"//input[@id='Email']"} (Session info: chrome=114.0.5735.199) For documentation on this error, please visit: https://www.selenium.dev/documentation/webdriver/troubleshooting/errors#no-such-element-exception Build info: version: '4.14.1', revision: '03f8ede370' System info: os.name: 'Windows 10', os.arch: 'amd64', os.version: '10.0', java.version: '20.0.1' Driver info: org.openqa.selenium.chrome.ChromeDriver Command: [fa8a593ea9e66e01d01f850fc8722389, findElement {using=xpath, value=//input[@id='Email']}] Capabilities {acceptInsecureCerts: false, browserName: chrome, browserVersion: 114.0.5735.199, chrome: {chromedriverVersion: 114.0.5735.90 (386bc09e8f4f..., userDataDir: C:\Users\LSETHU~1\AppData\Local\Temp\chrome-win-1029\chrome-win\chrome\userDataDir\Default Content\Profiles\1\Profile 1\Default Content\Profiles\1</p>	Email	Password	alibabas12@gmail.com	Abc@1234
Email	Password				
alibabas12@gmail.com	Abc@1234				

#	Step / Hook Details	Status	Duration
	<pre> at org.openqa.selenium.remote.codec.w3c.W3CHttpResponseCodec.createException(W3CHttpResponseCodec.java:200) at org.openqa.selenium.remote.codec.w3c.W3CHttpResponseCodec.decode(W3CHttpResponseCodec.java:133) at org.openqa.selenium.remote.codec.w3c.W3CHttpResponseCodec.decode(W3CHttpResponseCodec.java:52) at org.openqa.selenium.remote.HttpCommandExecutor.execute(HttpCommandExecutor.java:191) at org.openqa.selenium.remote.service.DriverCommandExecutor.invokeExecute(DriverCommandExecutor.java:200) at org.openqa.selenium.remote.service.DriverCommandExecutor.execute(DriverCommandExecutor.java:175) at org.openqa.selenium.remote.RemoteWebDriver.execute(RemoteWebDriver.java:602) at org.openqa.selenium.remote.ElementLocation\$ElementFinder\$2.findElement(ElementLocation.java:165) at org.openqa.selenium.remote.ElementLocation.findElement(ElementLocation.java:59) at org.openqa.selenium.remote.RemoteWebDriver.findElement(RemoteWebDriver.java:359) at org.openqa.selenium.remote.RemoteWebDriver.findElement(RemoteWebDriver.java:353) at com.TechAssessment3.LoginStepDefinitionClass.user_click_login_and_provide_credentials(LoginStepDefinitionClass.java:48) at ?.User click login and provide credentials(file:///C:/Users/lsethuraj/eclipse-workspace/com.Lavanya.TechAssessment3/com.Lavanya.TechAssessment3/src/test/resources/Features/Login.feature:9) * Not displayable characters are replaced by '?'. </pre>		
3	Then User get a confirmation message	SKIPPED	0.001 s

User provide invalid credentials to login

FAILED DURATION - 41.603 s		Steps Total - 3 Pass - 1 Fail - 1 Skip - 1	
/ 2:28:02.861 PM // 2:28:44.464 PM /			
User Login the DemoWebShop Application			
@InvalidCredentials			

#	Step / Hook Details	Status	Duration						
1	Given User launch the DemoWebShop application using url "https://demowebshop.tricentis.com/login"	PASSED	23.627 s						
2	When User click login and provide credentials	FAILED	5.281 s						
	<table><tr><td>Email</td><td>Password</td></tr><tr><td>abas12@gmail.com</td><td>Abc@1234</td></tr><tr><td>alibabas12@gmail.com</td><td>Abc@123</td></tr></table>			Email	Password	abas12@gmail.com	Abc@1234	alibabas12@gmail.com	Abc@123
Email	Password								
abas12@gmail.com	Abc@1234								
alibabas12@gmail.com	Abc@123								
	org.openqa.selenium.NoSuchElementException: no such element: Unable to locate element: {"method":"xpath","selector":"/input[@id='Email']"} (Session info: chrome=114.0.5735.199) For documentation on this error, please visit: https://www.selenium.dev/documentation/webdriver/troubleshooting/errors#no-such-element-exception Build info: version: '4.14.1', revision: '03f8ede370' System info: os.name: 'Windows 10', os.arch: 'amd64', os.version: '10.0', java.version: '20.0.1' Driver info: org.openqa.selenium.chrome.ChromeDriver Command:								

#	Step / Hook Details	Status	Duration
	<p>[5bcf3483cf79c2f26d6829c0512a421a, findElement {using=xpath, value=//input[@id='Email']}] Capabilities {acceptInsecureCerts: false, browserName: chrome, browserVersion: 114.0.5735.199, chrome: {chromedriverVersion: 114.0.5735.90 (386bc09e8f4f..., userDataDir: C:\Users\LSETHU~1\AppData\Local\Temp\114.0.5735.199\chromedriver-win64\chromedriver.exe}, goog:chromeOptions: {debuggerAddress: localhost:50545}, networkConnectionEnabled: false, pageLoadStrategy: normal, platformName: windows, proxy: Proxy(), se:cdp: ws://localhost:50545/devtools/page/5bcf3483cf79c2f26d6829c0512a421a, se:cdpVersion: 114.0.5735.199, setWindowRect: true, strictFileInteractability: false, timeouts: {implicit: 0, pageLoad: 300000, script: 30000}, unhandledPromptBehavior: dismiss and notify, webauthn:extension:credBlob: true, webauthn:extension:largeBlob: true, webauthn:extension:minPinLength: true, webauthn:extension:prf: true, webauthn:virtualAuthenticators: true} Session ID: 5bcf3483cf79c2f26d6829c0512a421a</p> <p>at java.base/jdk.internal.reflect.DirectConstructorHandleAccessor.newInstance(DirectConstructorHandleAccessor.java:67) at java.base/java.lang.reflect.Constructor.newInstanceWithCaller(Constructor.java:500) at java.base/java.lang.reflect.Constructor.newInstance(Constructor.java:484) at org.openqa.selenium.remote.codec.w3c.W3CHttpResponseCodec.createException(W3CHttpResponseCodec.java:200) at org.openqa.selenium.remote.codec.w3c.W3CHttpResponseCodec.decode(W3CHttpResponseCodec.java:133) at org.openqa.selenium.remote.codec.w3c.W3CHttpResponseCodec.decode(W3CHttpResponseCodec.java:52) at org.openqa.selenium.remote.HttpCommandExecutor.execute(HttpCommandExecutor.java:191) at org.openqa.selenium.remote.service.DriverCommandExecutor.invokeExecute(DriverCommandExecutor.java:200) at org.openqa.selenium.remote.service.DriverCommandExecutor.execute(DriverCommandExecutor.java:175) at org.openqa.selenium.remote.RemoteWebDriver.execute(RemoteWebDriver.java:602) at org.openqa.selenium.remote.ElementLocation\$ElementFinder\$2.findElement(ElementLocation.java:165) at org.openqa.selenium.remote.ElementLocation.findElement(ElementLocation.java:59) at org.openqa.selenium.remote.RemoteWebDriver.findElement(RemoteWebDriver.java:359) at org.openqa.selenium.remote.RemoteWebDriver.findElement(RemoteWebDriver.java:353) at com.TechAssessment3.LoginStepDefinitionClass.user_click_login_and_provide_credentials(LoginStepDefinitionClass.java:48) at ?.User click login and provide credentials(file:///C:/Users/lsethuraj/eclipse-workspace/com.Lavanya.TechAssessment3/com.Lavanya.TechAssessment3/src/test/resources/Features/Login.feature:20)</p> <p>* Not displayable characters are replaced by '?'. </p>		
3	Then User get an error message	SKIPPED	0.000 s