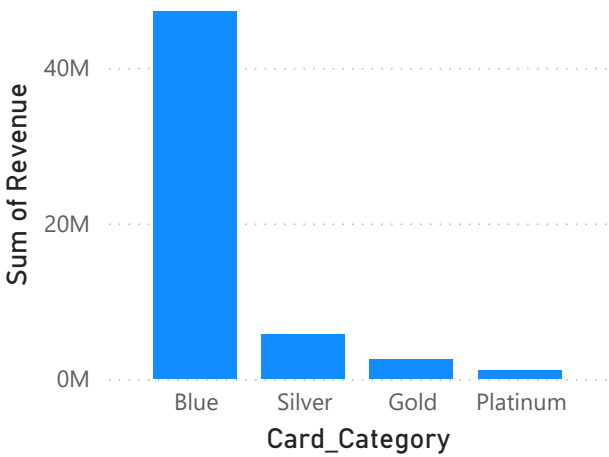
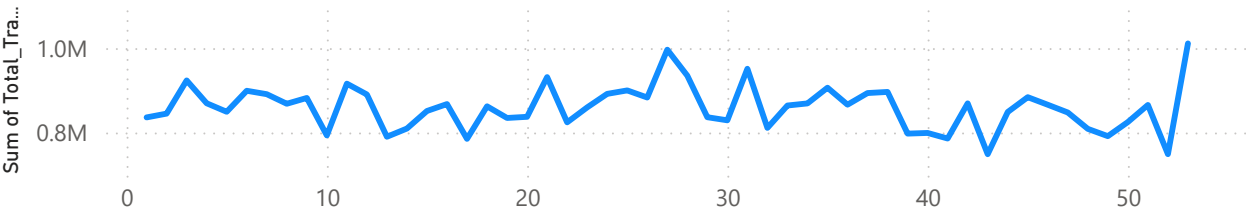


Sum of Revenue by Card_Category



Week_Num2	Previous_week_Revenue	Current_week_Revenue	WOW_Revenue
53	933134	1201601	28.8%
52	1070439	933134	-12.8%
51	1026549	1070439	4.3%
50	980152	1026549	4.7%
49	1008777	980152	-2.8%

Sum of Total_Trans_Amt by Week_Num2



Delinquent_Acc	%GT Count of Delinquent_Acc
0	93.94%
1	6.06%
Total	100.00%

Activation_30_Days	%GT Count of Activation_30_Days
0	42.54%
1	57.46%
Total	100.00%

Credit Card Transaction Report

Total Revenue
57M

Transaction Amount
46M

Total Interest
8M

Transaction Count
667K

Card_Category	Sum of Revenue	Sum of Interest_Earned	Sum of Total_Trans_Amt
Blue	4,71,88,612	66,14,173	3,78,40,749
Gold	25,33,682	3,84,755	20,91,362
Platinum	11,35,608	1,61,629	9,53,314
Silver	56,59,109	8,21,923	46,47,596
Total	5,65,17,011	79,82,480	4,55,33,021

Q4 Q3 Q2 Q1

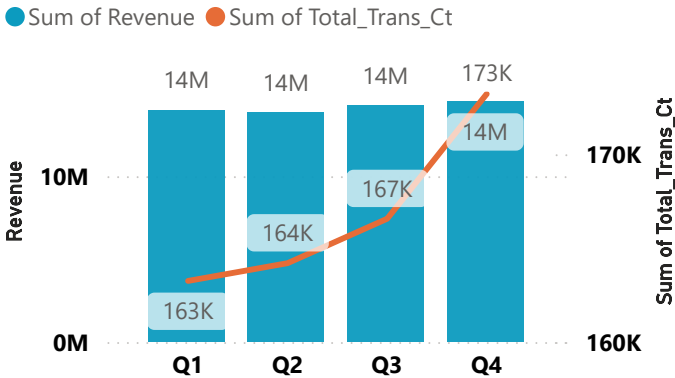
F 742.66M M 742.51M

Low Medium High

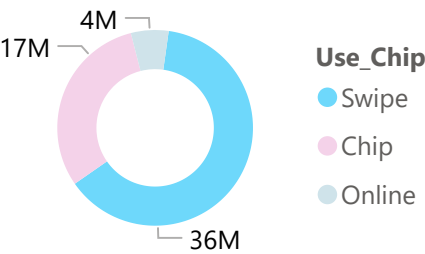
Week_Start_Date
All

Gold Silver Blue Platin...

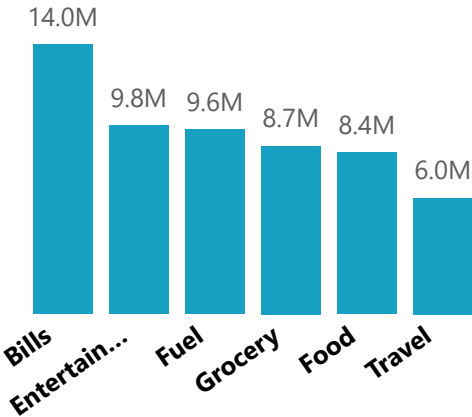
QTR Revenue and Total Trans Count



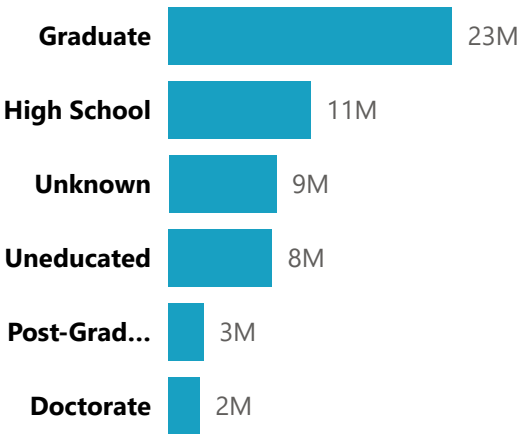
Revenue by Use Chip



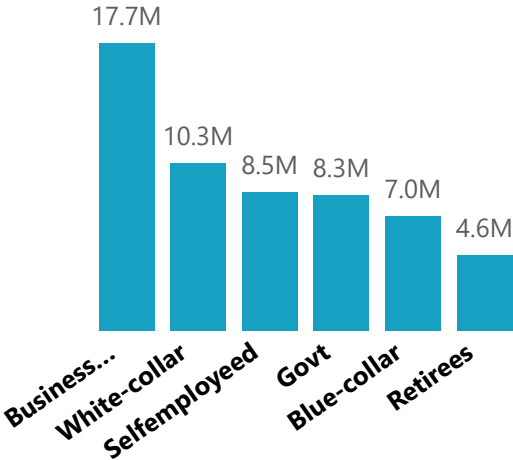
Revenue by Expenditure Type



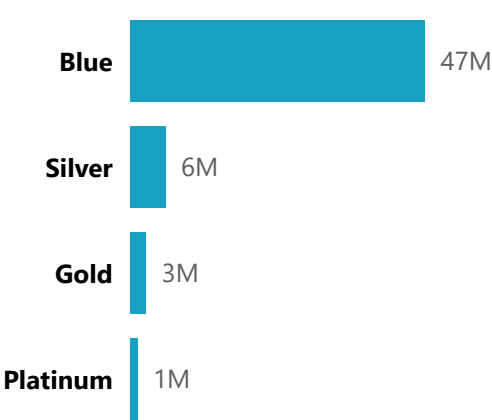
Revenue by Education Level



Revenue by Customer Job



Revenue by Card Category




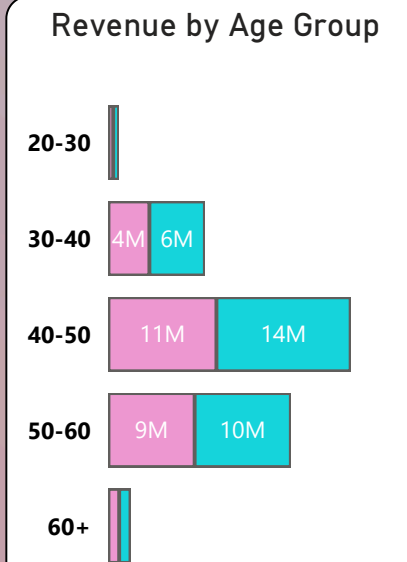
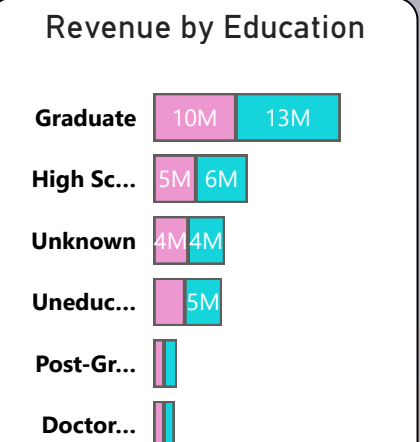
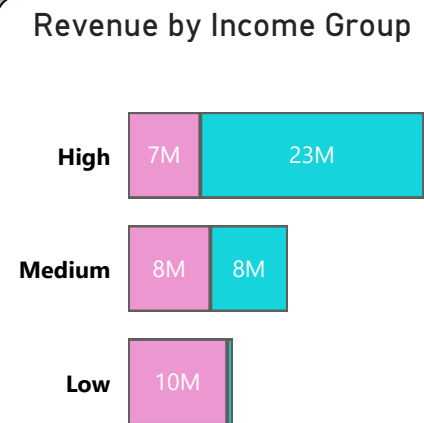
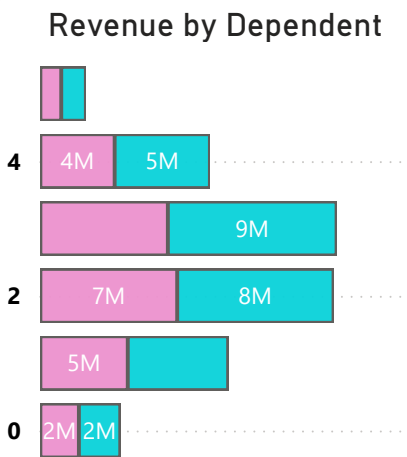

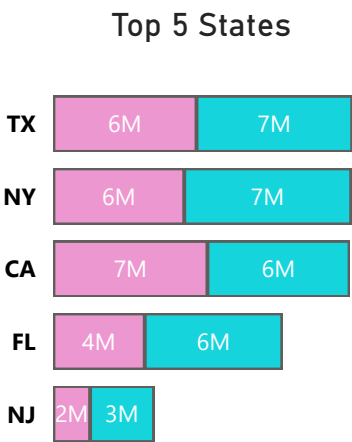
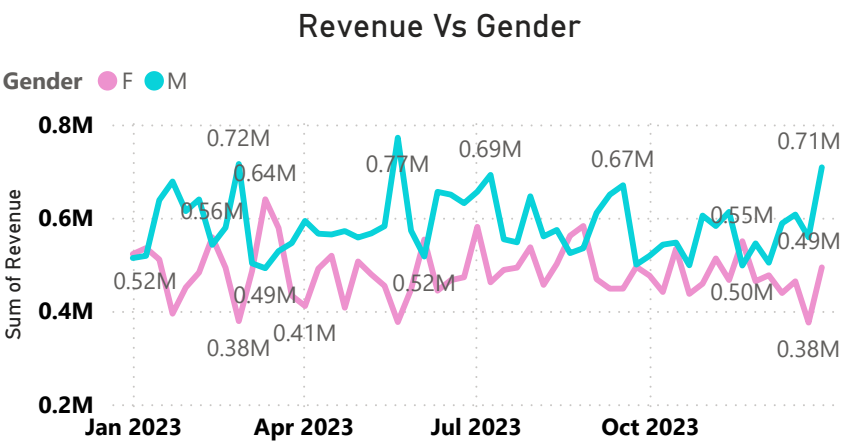
Credit Card Customer Report

Revenue
57M

Income
588M

Total Interest
8M

CSS
3.19



Customer_Job	Sum of Revenue	Sum of Interest_Earned	Sum of Income
Retirees	46,17,448	6,41,692	4,96,19,308
Blue-collar	70,40,606	9,67,751	7,35,16,911
Selfemployeed	85,42,826	11,41,510	7,76,59,931
Govt	83,35,534	11,82,231	9,08,34,727
White-collar	1,02,83,124	14,64,691	10,56,18,475
Total	5,65,17,011	79,82,480	58,75,99,783

Week_Start_Date

All

SwipeOnlineChip

GoldSilverBluePlatinu...