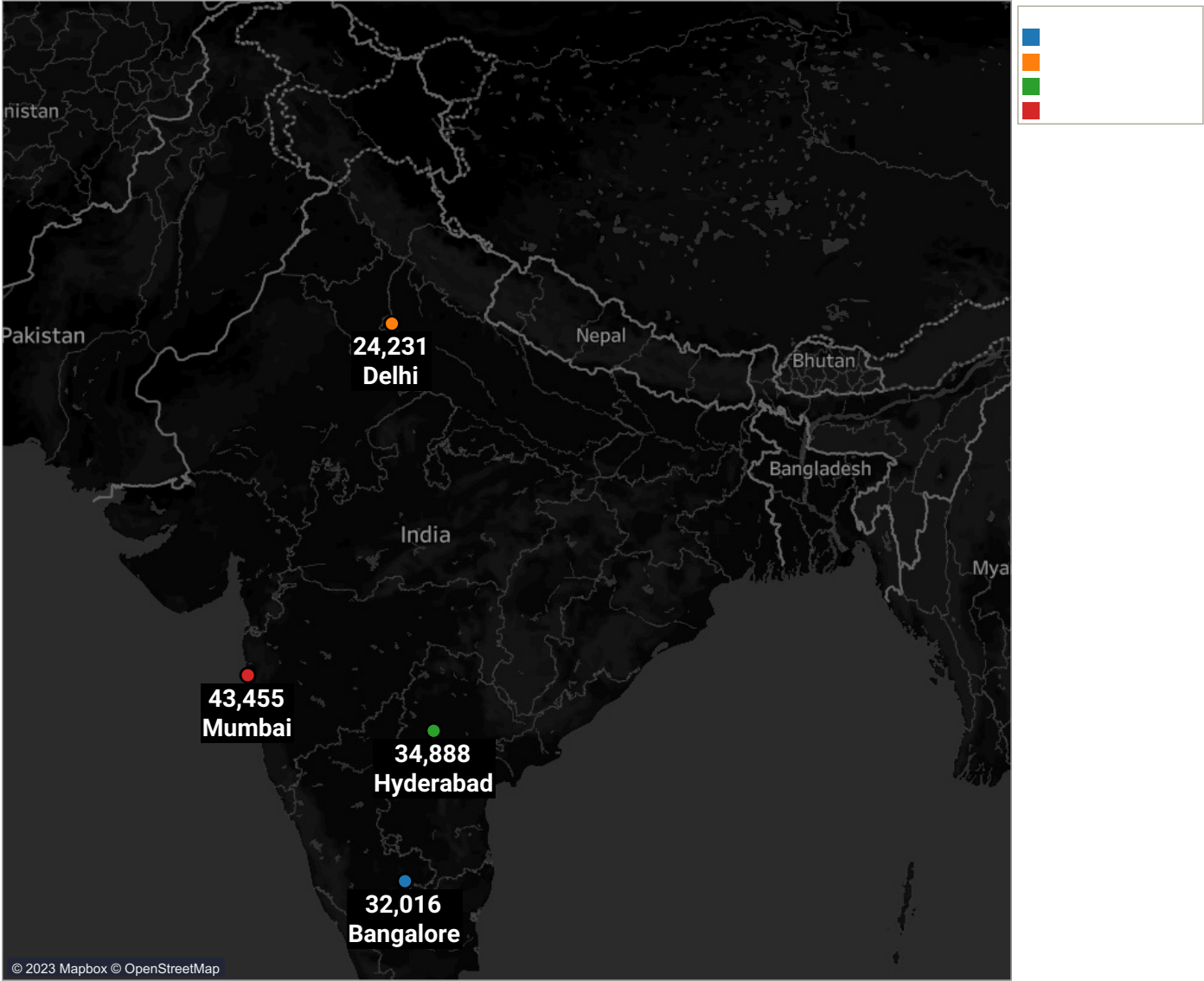


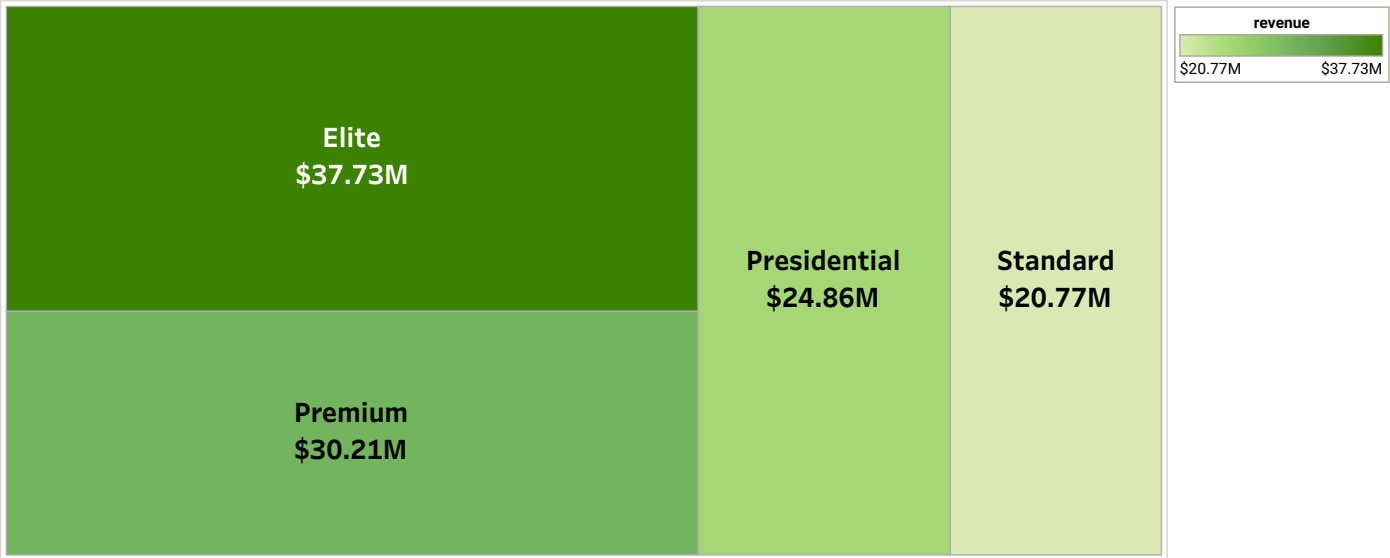
RADISSON ANALYSIS STORY

Mumbai has made highest number of Successful Bookings-43,455	Elite and Premium room classes are the top 2 highest revenue contributors	Others platforms and Makeyoutrip contributed 42% of the total checked out bookings	All properties have average 25% cancellation rate and 50% occupancy rate
--	---	--	--



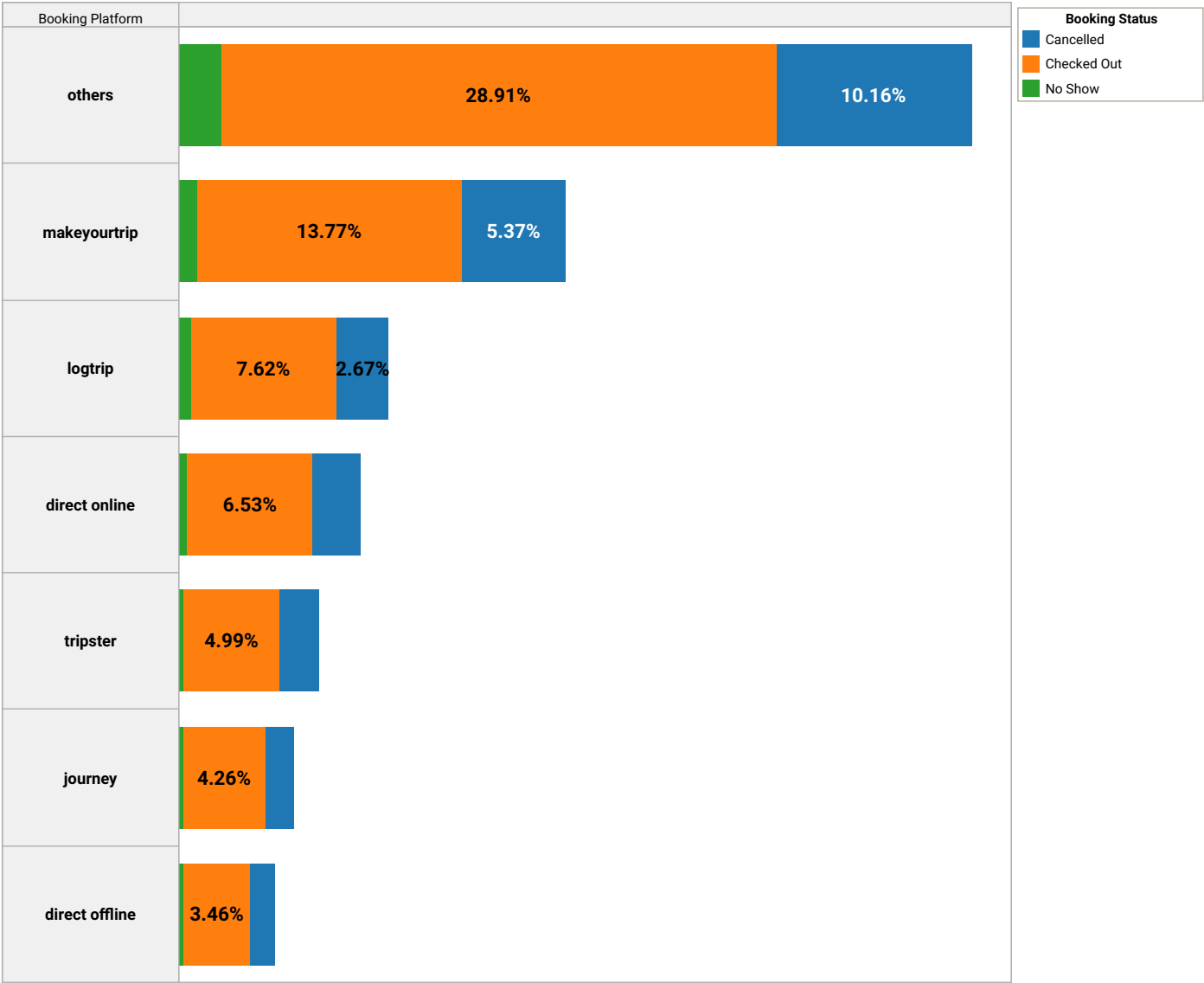
RADISSON ANALYSIS STORY

Mumbai has made highest number of Successful Bookings-43,455	Elite and Premium room classes are the top 2 highest revenue contributors	Others platforms and Makeyoutrip contributed 42% of the total checked out bookings	All properties have average 25% cancellation rate and 50% occupancy rate
--	---	--	--



RADISSON ANALYSIS STORY

Mumbai has made highest number of Successful Bookings-43,455	Elite and Premium room classes are the top 2 highest revenue contributors	Others platforms and Makeyourtrip contributed 42% of the total checked out bookings	All properties have average 25% cancellation rate and 50% occupancy rate
--	---	---	--



RADISSON ANALYSIS STORY

Mumbai has made highest number of Successful Bookings-43,455	Elite and Premium room classes are the top 2 highest revenue contributors	Others platforms and Makeyoutrip contributed 42% of the total checked out bookings	All properties have average 25% cancellation rate and 50% occupancy rate
--	---	--	--

Property ..	Property Id (Hotels)	revenue	Capacity	Successful Bookings	occupancy %	cancelled booking %
Radisson Bay	16562	\$3.55M	9,016	4,820	53.46%	30.13%
	17562	\$3.17M	7,636	3,424	44.84%	30.67%
	18562	\$4.56M	11,132	7,333	65.87%	27.59%
	19562	\$5.71M	8,832	5,812	65.81%	21.77%
Radisson Blu	16561	\$3.86M	6,716	4,418	65.78%	26.60%
	17561	\$4.81M	7,820	5,183	66.28%	23.42%
	18561	\$3.68M	9,844	6,458	65.60%	26.26%
	19561	\$4.78M	10,764	5,736	53.29%	28.50%
Radisson City	16560	\$3.76M	8,740	4,693	53.70%	22.40%
	17560	\$5.74M	11,316	6,013	53.14%	23.39%
	18560	\$4.11M	10,028	6,638	66.19%	23.15%
	19560	\$5.39M	9,108	5,979	65.65%	25.25%
Radisson Exotica	16559	\$7.86M	11,132	7,338	65.92%	25.86%
	17559	\$6.07M	9,292	6,142	66.10%	25.93%
	18559	\$3.29M	11,776	5,256	44.63%	22.63%
	19559	\$4.02M	8,740	4,705	53.83%	25.39%
Radisson Grands	16558	\$2.91M	4,784	3,153	65.91%	26.05%
	17558	\$4.99M	9,384	5,036	53.67%	28.07%
	18558	\$3.20M	8,372	4,475	53.45%	23.26%
	19558	\$3.81M	9,844	4,371	44.40%	22.59%
Radisson Palace	16563	\$6.10M	10,764	7,147	66.40%	24.33%
	17563	\$6.40M	9,568	6,337	66.23%	27.92%
	18563	\$2.97M	8,924	4,728	52.98%	25.24%
	19563	\$4.43M	10,120	5,413	53.49%	27.27%
Radisso..	17564	\$4.42M	8,924	3,982	44.62%	23.48%