

# Customer Complaint Dashboard

75,513  
TOTAL COMPLAINTS

9,893 | 13.10%  
BANK SERVICES

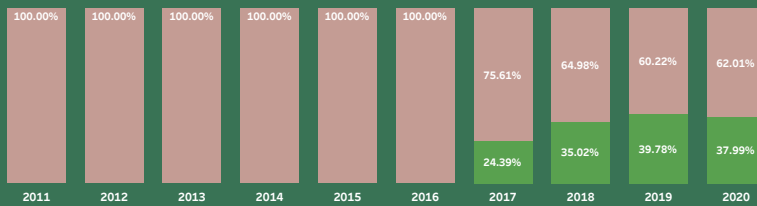
13,436 | 17.79%  
CHECKING/SERVICES

19,176 | 25.39%  
CREDIT CARD


12,470 | 16.51%  
MORTGAGE

20,538 | 27.20%  
OTHER

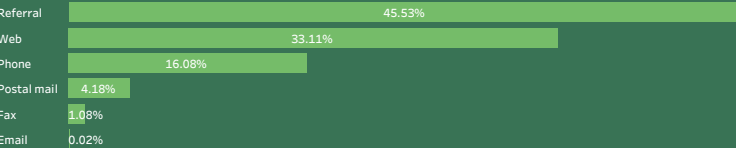
## Complaints per year



## State Wise Complaints



## Request type



## Year Trend

