

# HR ANALYTICS DASHBOARD

Department

Human  
Resources

Research &  
Development

Sales

## Attrition Count by Gender

Male

150

Female

87

Total Employee

1470

Attrition

237

Attrition Rate

16.1%

Avg. Age of Employee

37

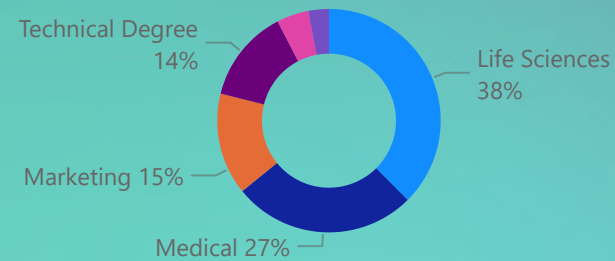
Avg. Salary

6.5K

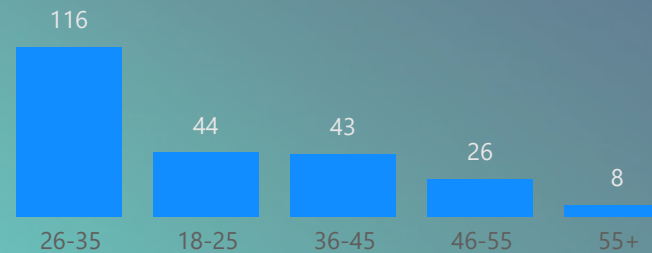
Avg. Years in  
Company

7

## Attrition by Education



## Attrition by Age Groups

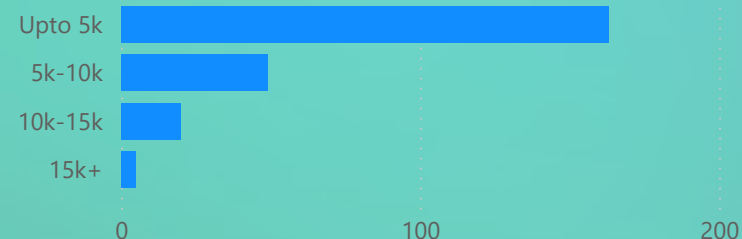


JobRole

Sales Representative  
Sales Executive  
Research Scientist  
Research Director  
Manufacturing Director  
Manager  
Laboratory Technician  
Total

	1	2	3	4	Total
Sales Representative	7	10	9	7	33
Sales Executive	16	9	18	14	57
Research Scientist	13	10	15	9	47
Research Director	0	1	1	0	2
Manufacturing Director	2	2	4	2	10
Manager	1	2	1	1	5
Laboratory Technician	7	0	7	1	15
Total	66	46	73	52	237

## Attrition Count by Salary Slab



## Attrition Count by Job Role



## Attrition Count by Years at Company

