

# GENERAL SURVEY REPORT(2024)

No of Respondents

132

Average Monthly Income

#280,183

Average Hours Spent  
Online

9.8

Average Monthly  
Savings

#68,196

Age Range

<18

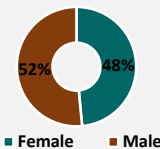
>=36

Gender

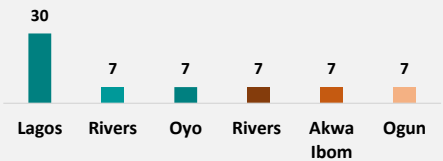
Female

Male


GENDER DISTRIBUTION



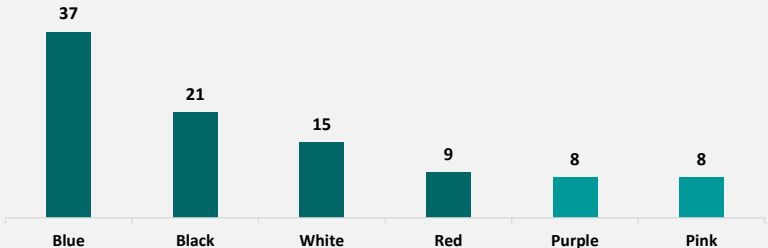
Top 5 States



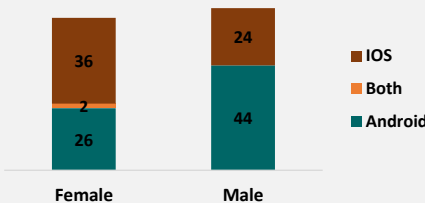
AGE BY PHONE TYPE



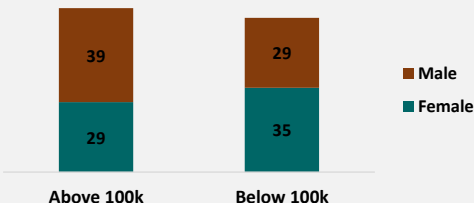
DISTRIBUTION BY COLOR



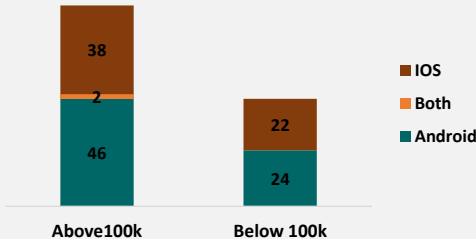
PHONE TYPE BY GENDER



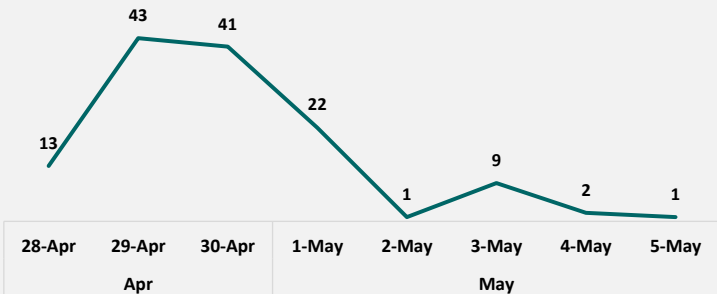
Monthly Expense by Gender



MONTHLY INCOME BY PHONE TYPE



DAILY RESPOND TREND



DISTRIBUTION OF SOCIAL MEDIA

