

# DATA PROFESSIONAL SURVEY

628

Total Participants

73

Total Countries

7

Levels of Education

14

Total Ethnicity

9

Programming langu...

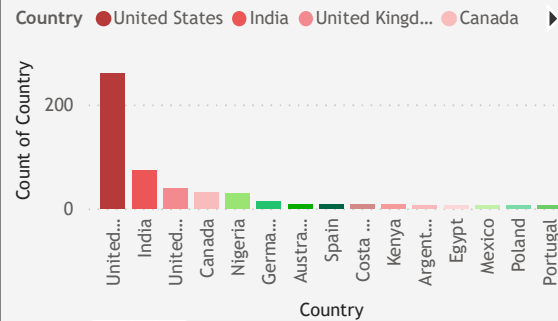
24

Total Industries

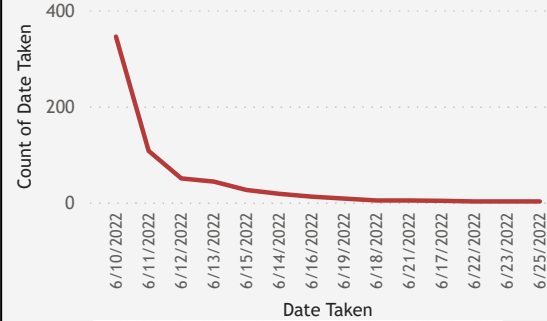
Page 1

Page 2

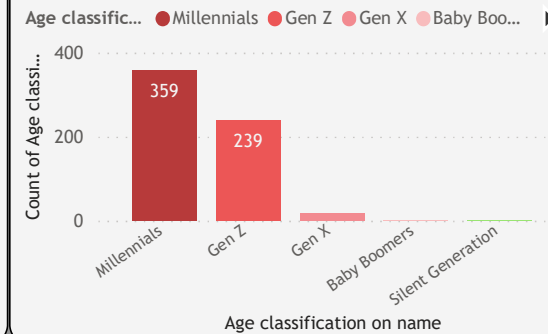
Count of Country by Country and Country



Date Taken



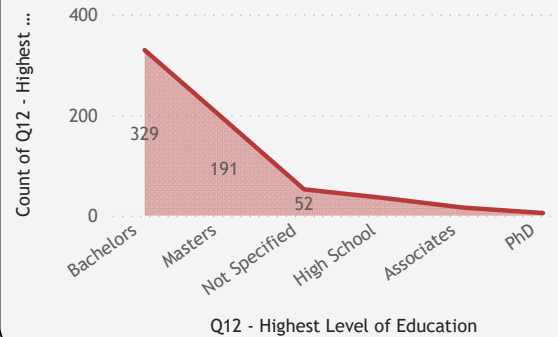
Age Classifications



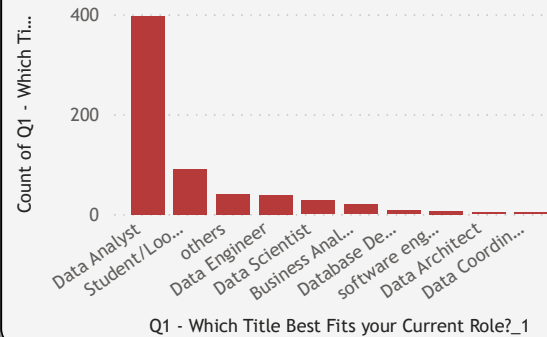
Country ▼

- ☐ (Blank)
- ☐ Somalia
- ☐ Algeria
- ☐ Angola
- ☐ Antigua
- ☐ Argentina
- ☐ Asia
- ☐ Australia
- ☐ Azerbaijan
- ☐ Bangladesh
- ☐ Barbados
- ☐ Belgium
- ☐ Brazil

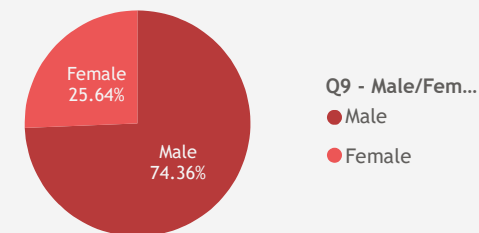
Levels of Education



Position Titles



Gender Ratio



Industry ▼

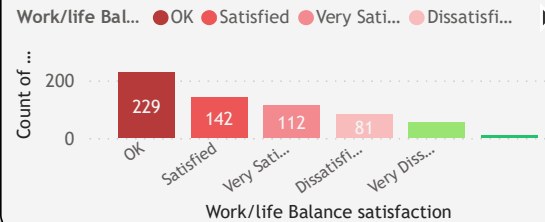
- ☐ (Blank)
- ☐ Agriculture
- ☐ Auto/Aero...
- ☐ Biotech an...
- ☐ Construction
- ☐ Consulting
- ☐ Customer S...
- ☐ Digital Mar...
- ☐ E-commerce
- ☐ Education
- ☐ Finance

# SURVEY SATISFACTION'S RATE

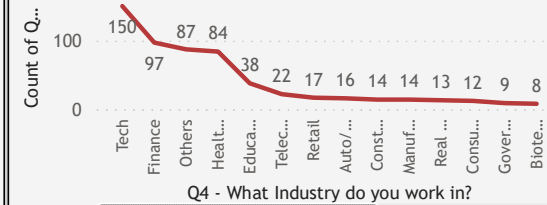
## Management



## Work/Life Balance



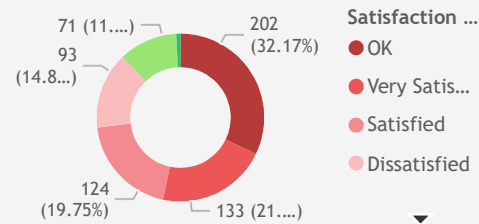
## Preferred Industry



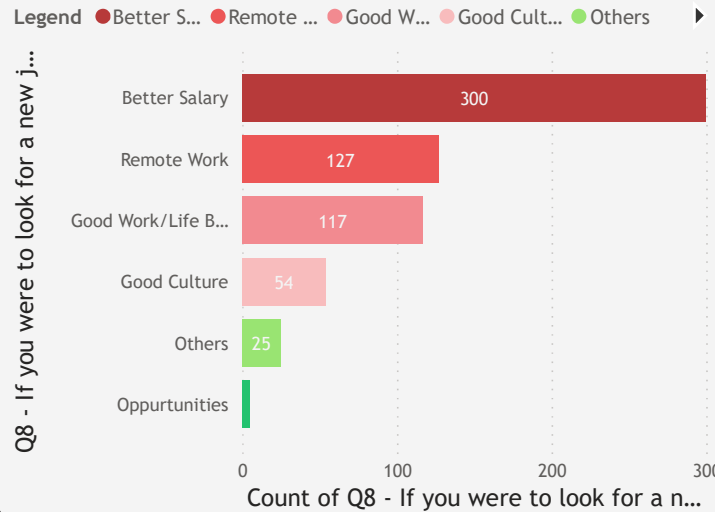
Page 1

Page 2

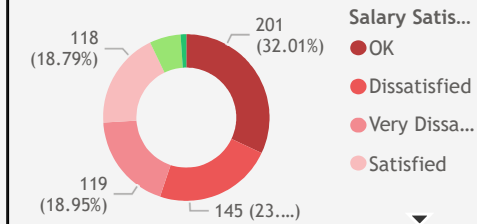
## Learning



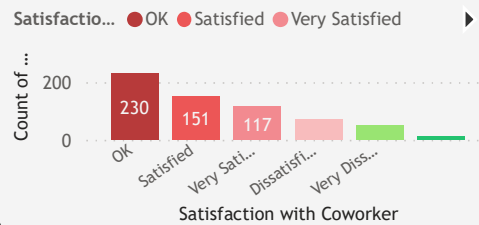
## Reason for New Job



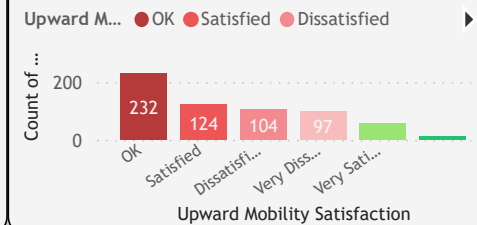
## Salary



## Co-worker



## Upward Mobility



Q1 - W... ▾

- ☐ (Blank)
- ☐ Business An...
- ☐ Data Analyst
- ☐ Data Archit...
- ☐ Data Coord...
- ☐ Data Engin...
- ☐ Data Scient...
- ☐ Database D...
- ☐ others
- ☐ software e...

Age cl... ▾

- ☐ (Blank)
- ☐ Baby Boom...
- ☐ Gen X
- ☐ Gen Z
- ☐ Millennials
- ☐ Silent Gen...