

Sales Analysis Dashboard

Qtr 1

Qtr 2

Qtr 3

Qtr 4

1.57M

Sum of Sales

22K

Sum of Quantity

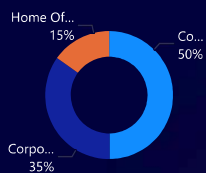
175K

Sum of Profit

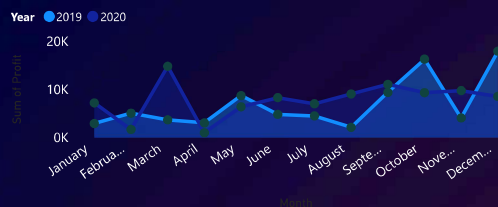
4

Average of AVERA...


Sales by Segment



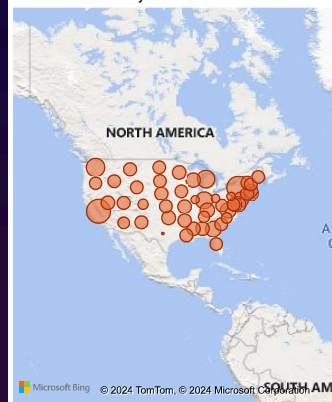
Sum of Profit by Month and Year



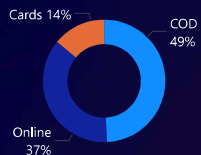
Sales by Ship Mode




Sum of Profit by State



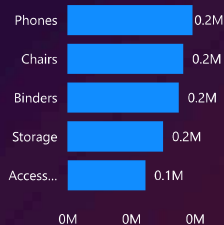
Sales by Payment Mode



Sum of Sales by Month and Year



Sales by Category



Sales by Category

