

Year

1900

2012

2013

2014

2015

889.68K

Sales

4.07K

Quantity

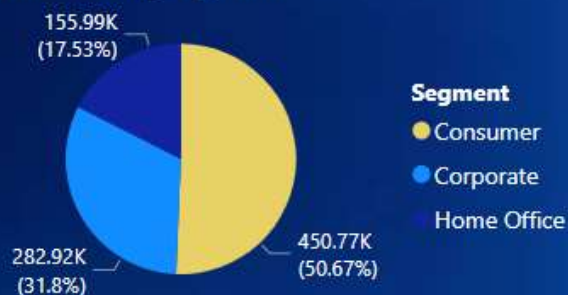
0.05

Avg Delivery Days

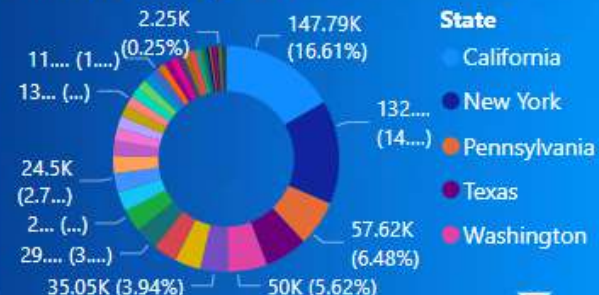
1080

Return Orders

Sum of Sales by Segment



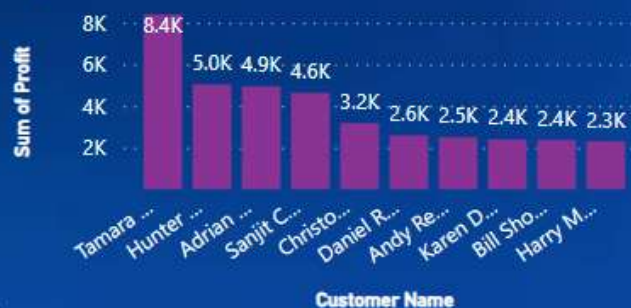
Sum of Sales by State



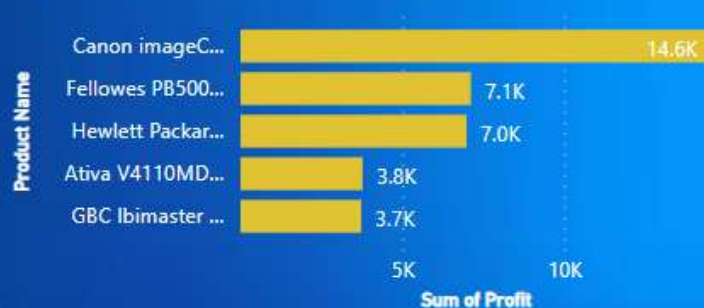
Sum of Sales by Region



Top 10 Customers



Top 5 Profit Products



Top 5 Loss Products



Year

2012

2013

2014

2015

Segment

Consumer

Corporate

Home Office

Order Priority

Critical

High

Low

Medium

Region

Western US

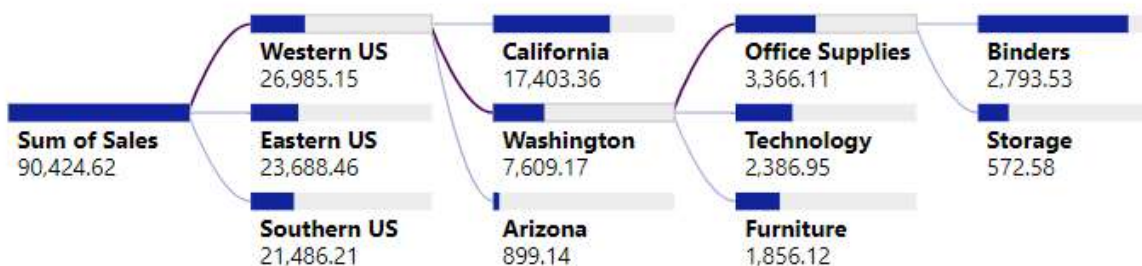
State

Washington

Category

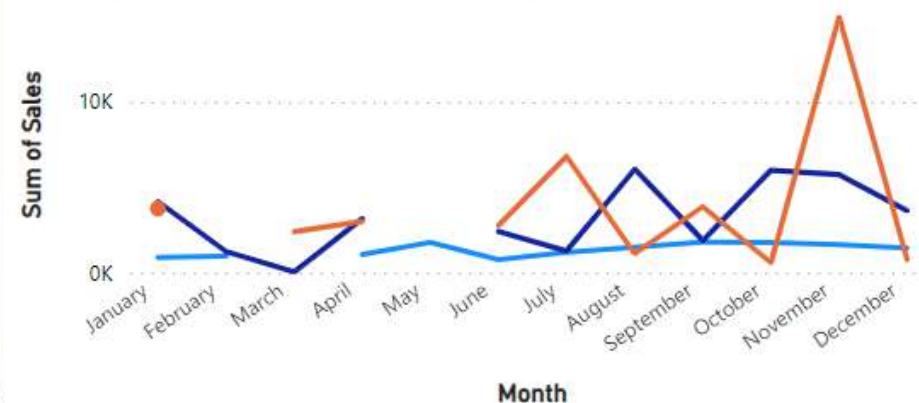
Office Supplies

Sub-Category



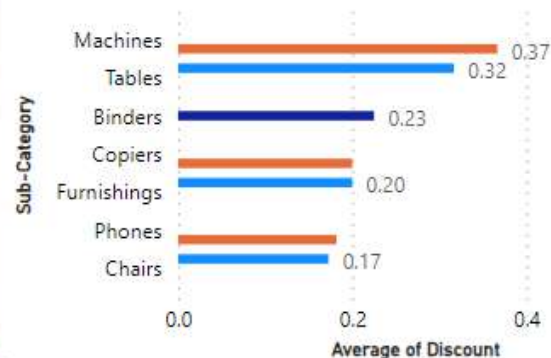
Sum of Sales by Month and Category

Category ● Furniture ● Office Supplies ● Technology

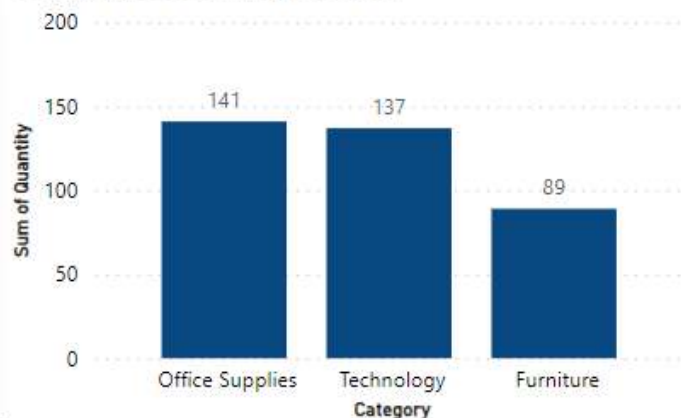


Avg Discount of Sub-Category

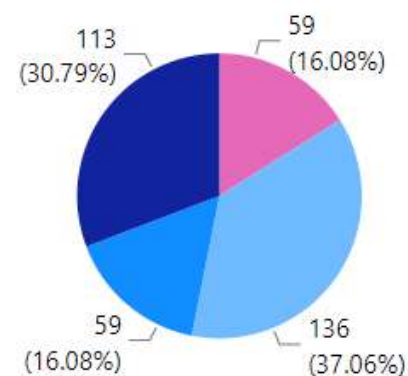
Category ● Furniture ● Office Supplies ● Technology



Category vs Quantity Ordered



Order Quantity by Region



Region

● Central US

● Eastern US

● Southern US

● Western US

Year

2012

2013

2014

2015

Segment

Consumer

Corporate

Home Office

Order Priority

Critical

High

Low

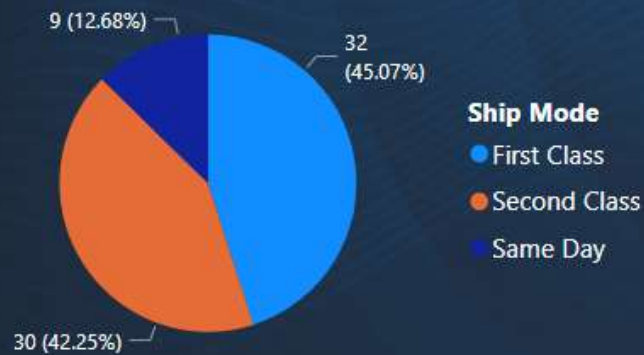
Medium

Monthly Quantity Shipped by Category

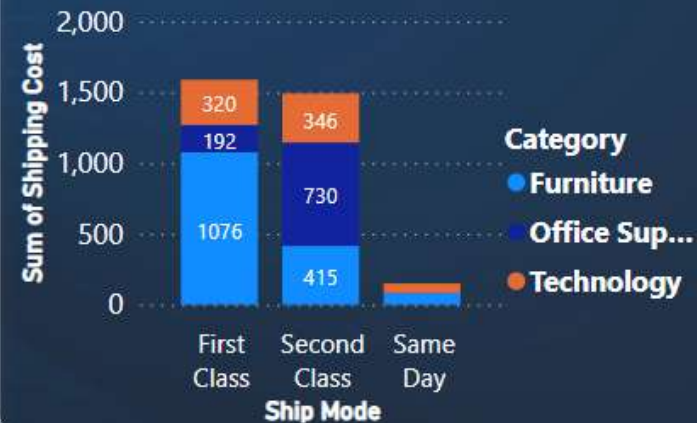


Customer Name	State	Sub-Category	Ship Mode	Sum of Shipping Cost	Sum of Quantity
Anthony O'Donnell	California	Tables	First Class	38.72	
Brooke Gillingham	Ohio	Copiers	First Class	205.23	
Don Jones	California	Chairs	First Class	489.60	
Elpida Rittenbach	North Carolina	Tables	Second Class	278.50	
Erin Smith	Arizona	Phones	First Class	114.36	
Jim Mitchum	Ohio	Accessories	Same Day	68.33	
Jonathan Doherty	Virginia	Appliances	Second Class	594.02	
Karen Carlisle	Alabama	Accessories	Second Class	345.77	
Lindsay Williams	Nevada	Tables	First Class	548.08	
Michael Kennedy	Illinois	Binders	First Class	169.09	
Total				3,229.18	

Total Order Quantity by ShipMode



Total Shipping Cost for Ship Mode



Total Shipping Cost by Region and Ship Mode

